8(a), may determine.

UNITED STATES SECURITIES AND EXCHANGE COMMISSION

Washington, D.C. 20549

AMENDMENT NO. 1 TO FORM S-3

REGISTRATION STATEMENT

UNDER THE SECURITIES ACT OF 1933

American Superconductor Corporation (Exact Name of Registrant as Specified in Its Charter)

(State or Other Jurisdiction of Incorporation or Organization) Two Technology Drive Westborrough, Massachusetts 01581-1727 (508) 836-4200 (Address, Including Zip Code, and Telephone Number, Including Arac Code, of Registrant's Principal Executive Offices) Gregory J. Yurek Chairman, President and Chief Executive Officer American Superconductor Corporation Two Technology Drive Westborrough, Massachusetts 01581-1727 (508) 836-4200 (Name, Address, Including Zip Code, and Telephone Number, Including Arac Code, of Agent for Service) Vestborrough, Massachusetts 01581-1727 (508) 836-4200 (Name, Address, Including Zip Code, and Telephone Number, Including Arac Code, of Agent for Service) Copies to: William C. Rogers, Esq. Choate, Hall & Stewart Exchange Place, 53 State Street Boston, Massachusetts 02109 Telephone: (617) 526-6000 Telecopy: (617) 526-6000 Telecopy: (617) 526-6000 Telecopy: (617) 526-5000 Telecopy: (617) 248-5000 Telecopy: (617) 526-6000 Telecopy: (617) 526-6000 Telecopy: (617) 526-5000 Telecopy:		
Two Technology Drive Westborough, Massachusetts 01581-1727 (508) 836-4200 (Address, Including Zip Code, and Telephone Number, Including Area Code, of Registrant's Principal Executive Offices) Gregory J, Yurek Chairman, President and Chief Executive Officer American Superconductor Corporation Two Technology Drive Westborough, Massachusetts 01581-1727 (508) 836-4200 (Name, Address, Including Zip Code, and Telephone Number, Including Area Code, of Agent for Service) Copies to: William C. Rogers, Esq. Choate, Hall & Stewart Exchange Place, 53 State Street Boston, Massachusetts 02109 Telephone: (617) 526-6000 Telecopy: (617) 526-6000 Telecopy: (617) 526-5000 Telecopy: (617) 526-6000 Telecopy: (617) 526-6000 Telecopy: (617) 526-5000 Teleco		
Westborough, Massachusetts 01581-1727 (508) 836-4200 (Address, Including Zip Code, and Telephone: Number, Including Area Code, of Registrant's Principal Executive Offices) Gregory J. Yurek Chairman, President and Chief Executive Officer American Superconductor Corporation Two Technology Drive Westborough, Massachusetts 01581-1727 (508) 836-4200 (Name, Address, Including Zip Code, and Telephone: Number, Including Area Code, of Agent for Service) Copies to: Patrick J. Rondeau, Esq. Hale and Dorr LLP Ghotae, Hall & Stewart Boston, Massachusetts 02109 Telephone: (617) 526-6000 Telecopy: (617) 526-6000 Telecopy: (617) 526-6000 Telecopy: (617) 526-5000 Telecopy: (617) 526-5000 Telecopy: (617) 526-5000 Telecopy: (617) 526-6000 Telecopy: (617) 526-6000 Telecopy: (617) 526-6000 Telecopy: (617) 526-5000 Telecopy: (61	(State or Other Jurisdiction of Incorporation or Organization)	(1.R.S. Employer Identification Number)
(Address, Including Zip Code, and Telephone Number, Including Area Code, of Registrant's Principal Executive Offices) Gregory J. Yurek Chairman, President and Chief Executive Officer American Superconductor Corporation Two Technology Drive Westborough, Massachusetts 01581-1727 (508) 836-4200 (Name, Address, Including Zip Code, and Telephone Number, Including Area Code, of Agent for Service) Copies to: Patrick J. Rondeau, Esq. Hale and Dorr LLP Go State Street Boston, Massachusetts 02109 Telephone: (617) 526-6000 Telephone: (617) 526-6000 Telecopy: (617) 526-5000	Two Technolo	ogy Drive
(Address, Including Zip Code, and Telephone Number, Including Area Code, of Registrant's Principal Executive Offices) Gregory J. Yurek Chairman, President and Chief Executive Officer American Superconductor Corporation Two Technology Drive Westborough, Massachusetts 01581-1727 (508) 836-4200 (Name, Address, Including Zip Code, and Telephone Number, Including Area Code, of Agent for Service) Copies to: Patrick J. Rondeau, Esq. Hale and Dorr LLP Go State Street Boston, Massachusetts 02109 Telephone: (617) 526-6000 Telephone: (617) 526-6000 Telecopy: (617) 526-5000	Westborough, Massacl	husetts 01581-1727
Gregory J. Yurek Chairman, President and Chief Executive Officer American Superconductor Corporation Two Technology Drive Westborough, Massachusetts 01581-1727 (508) 836-4200 (Name, Address, Including Zip Code, and Telephone Number, Including Area Code, of Agent for Service) Copies to: William C. Rogers, Esq. Choate, Hall & Stewart Exchange Place, 53 State Street Boston, Massachusetts 02109 Telephone: (617) 526-6000 Telecopy: (617) 526-6000		
Chairman, President and Chief Executive Officer American Superconductor Corporation Two Technology Drive Westborough, Massachusetts 01581-1727 (508) 836-4200 (Name, Address, Including Zip Code, and Telephone Number, Including Area Code, of Agent for Service) Copies to: William C. Rogers, Esq. Choate, Hall & Stewart	(Address, Including Zip Code, and Telephone Number, Including	ng Area Code, of Registrant's Principal Executive Offices)
American Superconductor Corporation Two Technology Drive Westborough, Massachusetts 01581-1727 (508) 836-4200 (Name, Address, Including Zip Code, and Telephone Number, Including Area Code, of Agent for Service) Copies to:		
Two Technology Drive Westborough, Massachusetts 01581-1727 (508) 836-4200 (Name, Address, Including Zip Code, and Telephone Number, Including Area Code, of Agent for Service) Copies to:		
Westborough, Massachusetts 01581-1727 (508) 836-4200 (Name, Address, Including Zip Code, and Telephone Number, Including Area Code, of Agent for Service) Copies to:	American Supercondu	ictor Corporation
(Name, Address, Including Zip Code, and Telephone Number, Including Area Code, of Agent for Service) Copies to:	Two Technolo	ogy Drive
Copies to: Patrick J. Rondeau, Esq. Hale and Dorr LLP 60 State Street Boston, Massachusetts 02109 Telephone: (617) 526-6000 Telecopy: (617) 526-5000 Telecopy: (617) 526-5000 Telecopy: (617) 248-5000 Telecopy: (617) 248-4000 Approximate date of commencement of proposed sale to the public: As soon as practicable after the effective date hereof. If the only securities being registered on this form are being offered pursuant to dividend or interest reinvestment plans, please check the following box. If any of the securities being registered on this form are to be offered on a delayed or continuous basis pursuant to Rule 415 under the Securities Act of 1933 other than securities offered only in connection with dividend or interest reinvestment plans, check the following box. If this form is filed to register additional securities for an offering pursuant to Rule 462(b) under the Securities Act, please check the following box and list the Securities Act registration statement number of the earlier effective registration statement for the same offering. If this form is a post-effective amendment filed pursuant to Rule 462(c) under the Securities Act, check the following box and list the Securities Act registration statement number of the earlier effective registration statement for the same offering. If delivery of the prospectus is expected to be made pursuant to Rule 434, please check the following box. The Registrant hereby amends this Registration Statement on such date or dates as may be necessary to delay its effective date until the Registrant shall file a further amendment which specifically states that this Registration Statement shall thereafter become effective in accordance with Section 8(a) of	Westborough, Massacl	husetts 01581-1727
Copies to: Patrick J. Rondeau, Esq.		
Patrick J. Rondeau, Esq. Hale and Dorr LLP 60 State Street Boston, Massachusetts 02109 Telephone: (617) 526-6000 Telecopy: (617) 526-5000 Telecopy	(Name, Address, Including Zip Code, and Telephone No	umber, Including Area Code, of Agent for Service)
Hale and Dorr LLP 60 State Street Boston, Massachusetts 02109 Telephone: (617) 526-6000 Telecopy: (617) 526-5000 Telecopy	Copies	to:
Boston, Massachusetts 02109 Telephone: (617) 526-6000 Telecopy: (617) 526-5000 Telecopy: (617) 526-5000 Telecopy: (617) 526-6000 Telecopy: (617) 526-5000 Approximate date of commencement of proposed sale to the public: As soon as practicable after the effective date hereof. If the only securities being registered on this form are being offered pursuant to dividend or interest reinvestment plans, please check the following box. If any of the securities offered only in connection with dividend or interest reinvestment plans, check the following box. If this form is filed to register additional securities for an offering pursuant to Rule 462(b) under the Securities Act, please check the following box and list the Securities Act registration statement number of the earlier effective registration statement for the same offering. If this form is a post-effective amendment filed pursuant to Rule 462(c) under the Securities Act, check the following box and list the Securities Act registration statement number of the earlier effective registration statement for the same offering. If delivery of the prospectus is expected to be made pursuant to Rule 434, please check the following box. The Registrant hereby amends this Registration Statement on such date or dates as may be necessary to delay its effective date until the Registrant shall file a further amendment which specifically states that this Registration Statement shall thereafter become effective in accordance with Section 8(a) of	-	William C. Rogers, Esq.
Boston, Massachusetts 02109 Telephone: (617) 526-6000 Telecopy: (617) 526-5000 Telecopy: (617) 248-4000 Approximate date of commencement of proposed sale to the public: As soon as practicable after the effective date hereof. If the only securities being registered on this form are being offered pursuant to dividend or interest reinvestment plans, please check the following box. If any of the securities being registered on this form are to be offered on a delayed or continuous basis pursuant to Rule 415 under the Securities Act of 1933 of the securities of the register additional securities for an offering pursuant to Rule 462(b) under the Securities Act, please check the following box and list the Securities Act registration statement number of the earlier effective registration statement for the same offering. If this form is a post-effective amendment filed pursuant to Rule 462(c) under the Securities Act, check the following box and list the Securities Act registration statement number of the earlier effective registration statement for the same offering. If delivery of the prospectus is expected to be made pursuant to Rule 434, please check the following box. The Registrant hereby amends this Registration Statement on such date or dates as may be necessary to delay its effective date until the Registrant shall file a further amendment which specifically states that this Registration Statement shall thereafter become effective in accordance with Section 8(a) of		Choate, Hall & Stewart
Telephone: (617) 526-6000 Telecopy: (617) 526-5000 Telecopy: (617) 526-5000 Telecopy: (617) 248-5000 Telecopy: (617) 248-4000 Approximate date of commencement of proposed sale to the public: As soon as practicable after the effective date hereof. If the only securities being registered on this form are being offered pursuant to dividend or interest reinvestment plans, please check the following box. If any of the securities being registered on this form are to be offered on a delayed or continuous basis pursuant to Rule 415 under the Securities Act of 1933 other than securities offered only in connection with dividend or interest reinvestment plans, check the following box. If this form is filed to register additional securities for an offering pursuant to Rule 462(b) under the Securities Act, please check the following box and list the Securities Act registration statement number of the earlier effective registration statement for the same offering. If this form is a post-effective amendment filed pursuant to Rule 462(c) under the Securities Act, check the following box and list the Securities Act registration statement number of the earlier effective registration statement for the same offering. If delivery of the prospectus is expected to be made pursuant to Rule 434, please check the following box. The Registrant hereby amends this Registration Statement on such date or dates as may be necessary to delay its effective date until the Registrant shall file a further amendment which specifically states that this Registration Statement shall thereafter become effective in accordance with Section 8(a) of	60 State Street	Exchange Place, 53 State Street
Approximate date of commencement of proposed sale to the public: As soon as practicable after the effective date hereof. If the only securities being registered on this form are being offered pursuant to dividend or interest reinvestment plans, please check the following box. If any of the securities being registered on this form are to be offered on a delayed or continuous basis pursuant to Rule 415 under the Securities Act of 1933 other than securities offered only in connection with dividend or interest reinvestment plans, check the following box. If this form is filed to register additional securities for an offering pursuant to Rule 462(b) under the Securities Act, please check the following box and list the Securities Act registration statement number of the earlier effective registration statement for the same offering. If this form is a post-effective amendment filed pursuant to Rule 462(c) under the Securities Act, check the following box and list the Securities Act registration statement number of the earlier effective registration statement for the same offering. If delivery of the prospectus is expected to be made pursuant to Rule 434, please check the following box. The Registrant hereby amends this Registration Statement on such date or dates as may be necessary to delay its effective date until the Registrant shall file a further amendment which specifically states that this Registration Statement shall thereafter become effective in accordance with Section 8(a) of	Boston, Massachusetts 02109	Boston, Massachusetts 02109
Approximate date of commencement of proposed sale to the public: As soon as practicable after the effective date hereof. If the only securities being registered on this form are being offered pursuant to dividend or interest reinvestment plans, please check the following box. If any of the securities being registered on this form are to be offered on a delayed or continuous basis pursuant to Rule 415 under the Securities Act of 1933 other than securities offered only in connection with dividend or interest reinvestment plans, check the following box. If this form is filed to register additional securities for an offering pursuant to Rule 462(b) under the Securities Act, please check the following box and list the Securities Act registration statement number of the earlier effective registration statement for the same offering. If this form is a post-effective amendment filed pursuant to Rule 462(c) under the Securities Act, check the following box and list the Securities Act registration statement number of the earlier effective registration statement for the same offering. If delivery of the prospectus is expected to be made pursuant to Rule 434, please check the following box. The Registrant hereby amends this Registration Statement on such date or dates as may be necessary to delay its effective date until the Registrant shall file a further amendment which specifically states that this Registration Statement shall thereafter become effective in accordance with Section 8(a) of	Telephone: (617) 526-6000	Telephone: (617) 248-5000
If the only securities being registered on this form are being offered pursuant to dividend or interest reinvestment plans, please check the following box. If any of the securities being registered on this form are to be offered on a delayed or continuous basis pursuant to Rule 415 under the Securities Act of 1933 other than securities offered only in connection with dividend or interest reinvestment plans, check the following box. If this form is filed to register additional securities for an offering pursuant to Rule 462(b) under the Securities Act, please check the following box and list the Securities Act registration statement number of the earlier effective registration statement for the same offering. If this form is a post-effective amendment filed pursuant to Rule 462(c) under the Securities Act, check the following box and list the Securities Act registration statement number of the earlier effective registration statement for the same offering. If delivery of the prospectus is expected to be made pursuant to Rule 434, please check the following box. The Registrant hereby amends this Registration Statement on such date or dates as may be necessary to delay its effective date until the Registrant shall file a further amendment which specifically states that this Registration Statement shall thereafter become effective in accordance with Section 8(a) of	Telecopy: (617) 526-5000	Telecopy: (617) 248-4000
If the only securities being registered on this form are being offered pursuant to dividend or interest reinvestment plans, please check the following box. If any of the securities being registered on this form are to be offered on a delayed or continuous basis pursuant to Rule 415 under the Securities Act of 1933 other than securities offered only in connection with dividend or interest reinvestment plans, check the following box. If this form is filed to register additional securities for an offering pursuant to Rule 462(b) under the Securities Act, please check the following box and list the Securities Act registration statement number of the earlier effective registration statement for the same offering. If this form is a post-effective amendment filed pursuant to Rule 462(c) under the Securities Act, check the following box and list the Securities Act registration statement number of the earlier effective registration statement for the same offering. If delivery of the prospectus is expected to be made pursuant to Rule 434, please check the following box. The Registrant hereby amends this Registration Statement on such date or dates as may be necessary to delay its effective date until the Registrant shall file a further amendment which specifically states that this Registration Statement shall thereafter become effective in accordance with Section 8(a) of	Approximate date of commencement of proposed sale to the public: As soon a	s practicable after the effective date hereof.
If any of the securities being registered on this form are to be offered on a delayed or continuous basis pursuant to Rule 415 under the Securities Act of 1933 other than securities offered only in connection with dividend or interest reinvestment plans, check the following box. If this form is filed to register additional securities for an offering pursuant to Rule 462(b) under the Securities Act, please check the following box and list the Securities Act registration statement number of the earlier effective registration statement for the same offering. If this form is a post-effective amendment filed pursuant to Rule 462(c) under the Securities Act, check the following box and list the Securities Act registration statement number of the earlier effective registration statement for the same offering. If delivery of the prospectus is expected to be made pursuant to Rule 434, please check the following box. The Registrant hereby amends this Registration Statement on such date or dates as may be necessary to delay its effective date until the Registrant shall file a further amendment which specifically states that this Registration Statement shall thereafter become effective in accordance with Section 8(a) of		- -
other than securities offered only in connection with dividend or interest reinvestment plans, check the following box. If this form is filed to register additional securities for an offering pursuant to Rule 462(b) under the Securities Act, please check the following box and list the Securities Act registration statement number of the earlier effective registration statement for the same offering. If this form is a post-effective amendment filed pursuant to Rule 462(c) under the Securities Act, check the following box and list the Securities Act registration statement number of the earlier effective registration statement for the same offering. If delivery of the prospectus is expected to be made pursuant to Rule 434, please check the following box. The Registrant hereby amends this Registration Statement on such date or dates as may be necessary to delay its effective date until the Registrant shall file a further amendment which specifically states that this Registration Statement shall thereafter become effective in accordance with Section 8(a) of		
If this form is filed to register additional securities for an offering pursuant to Rule 462(b) under the Securities Act, please check the following box and list the Securities Act registration statement number of the earlier effective registration statement for the same offering. If this form is a post-effective amendment filed pursuant to Rule 462(c) under the Securities Act, check the following box and list the Securities Act registration statement number of the earlier effective registration statement for the same offering. If delivery of the prospectus is expected to be made pursuant to Rule 434, please check the following box. The Registrant hereby amends this Registration Statement on such date or dates as may be necessary to delay its effective date until the Registrant shall file a further amendment which specifically states that this Registration Statement shall thereafter become effective in accordance with Section 8(a) of		
the Securities Act registration statement number of the earlier effective registration statement for the same offering. If this form is a post-effective amendment filed pursuant to Rule 462(c) under the Securities Act, check the following box and list the Securities Act registration statement number of the earlier effective registration statement for the same offering. If delivery of the prospectus is expected to be made pursuant to Rule 434, please check the following box. The Registrant hereby amends this Registration Statement on such date or dates as may be necessary to delay its effective date until the Registrant shall file a further amendment which specifically states that this Registration Statement shall thereafter become effective in accordance with Section 8(a) of	· · · · · · · · · · · · · · · · · · ·	•
If this form is a post-effective amendment filed pursuant to Rule 462(c) under the Securities Act, check the following box and list the Securities Act registration statement number of the earlier effective registration statement for the same offering. If delivery of the prospectus is expected to be made pursuant to Rule 434, please check the following box. The Registrant hereby amends this Registration Statement on such date or dates as may be necessary to delay its effective date until the Registrant shall file a further amendment which specifically states that this Registration Statement shall thereafter become effective in accordance with Section 8(a) of		
registration statement number of the earlier effective registration statement for the same offering. If delivery of the prospectus is expected to be made pursuant to Rule 434, please check the following box. The Registrant hereby amends this Registration Statement on such date or dates as may be necessary to delay its effective date until the Registrant shall file a further amendment which specifically states that this Registration Statement shall thereafter become effective in accordance with Section 8(a) of		
If delivery of the prospectus is expected to be made pursuant to Rule 434, please check the following box. The Registrant hereby amends this Registration Statement on such date or dates as may be necessary to delay its effective date until the Registrant shall file a further amendment which specifically states that this Registration Statement shall thereafter become effective in accordance with Section 8(a) of		
file a further amendment which specifically states that this Registration Statement shall thereafter become effective in accordance with Section 8(a) of	9	<u> </u>
file a further amendment which specifically states that this Registration Statement shall thereafter become effective in accordance with Section 8(a) of		
file a further amendment which specifically states that this Registration Statement shall thereafter become effective in accordance with Section 8(a) of	The Degistrant hereby amends this Degistration Statement on such date or dat	eas as may be necessary to delay its effective date until the Degistrant shall
		· ·

The information in this prospectus is not complete and may be changed. A registration statement relating to these securities has been filed with the Securities and Exchange Commission. We may not sell these securities until the registration statement filed with the Securities and Exchange Commission is effective. This prospectus is not an offer to sell these securities and it is not soliciting an offer to buy these securities in any state where the offer or sale is not permitted.

SUBJECT TO COMPLETION, DATED SEPTEMBER 12, 2003

PROSPECTUS

4,000,000 Shares



Common Stock

We are offering 4,000,000 shares of our common stock. Our common stock is traded on the NASDAQ National Market under the symbol "AMSC". The last reported sale price of our common stock on September 11, 2003 on the NASDAQ National Market was \$12.189 per share.

Investing in our common stock involves risks. See "Risk Factors" beginning on page 7.

	Per Share	Total
Public Offering Price	\$	\$
Underwriting Discounts	\$	\$
Proceeds, before expenses, to American Superconductor.	\$	\$

The underwriters have a 30-day option to purchase up to an additional 600,000 shares of common stock from us to cover over-allotments.

Neither the Securities and Exchange Commission nor any state securities commission has approved or disapproved of these securities or determined if this prospectus is truthful or complete. Any representation to the contrary is a criminal offense.

Needham & Company, Inc.

William Blair & Company

RBC Capital Markets

The date of this prospectus is , 2003.



TABLE OF CONTENTS

Page

Prospectus Summary	3
Risk Factors	7
Special Note Regarding Forward-Looking Statements	10
Use of Proceeds	11
Price Range of Common Stock	12
<u>Dividend Policy</u>	12
<u>Capitalization</u>	13
<u>Dilution</u>	14
Selected Consolidated Financial Data	15
Management's Discussion and Analysis of Financial Condition and Results of Operations	17
<u>Business</u>	30
<u>Management</u>	55
Description of Capital Stock	58
<u>Underwriting</u>	60
<u>Legal Matters</u>	62
<u>Experts</u>	62
Where You Can Find More Information	62
Incorporation of Certain Documents by Reference	62
Index to Consolidated Financial Statements	F-1

You should rely only on the information contained or incorporated by reference to this prospectus. We have not authorized anyone to provide you with information different from that contained or incorporated by reference to this prospectus. Under no circumstances should the delivery to you of this prospectus or any sale made pursuant to this prospectus create any implication that the information contained in this prospectus is correct as of any time after the date of this prospectus.

PROSPECTUS SUMMARY

The following summary highlights the key information contained elsewhere in this prospectus. It does not contain all the information that may be important to you. You should read this entire prospectus carefully, especially the discussion of "Risk Factors" and our selected consolidated financial statements and related notes, before deciding to invest in shares of our common stock. In this prospectus, when we use phrases such as "we," "our" and "us," we are referring to American Superconductor Corporation and its subsidiaries as a whole, except where it is clear from the context that any of these terms refers only to American Superconductor Corporation. Unless otherwise indicated, the information in this prospectus assumes the underwriters do not exercise their over-allotment option.

American Superconductor

Overview

We are a leading electricity solutions company. We develop solutions and manufacture products to dramatically improve the cost, efficiency and reliability of systems that generate, deliver and use electric power. Our products include high temperature superconductor, or HTS, wire for electric power, transportation, medical and industrial processing applications; motors and generators based on our HTS wire for ship propulsion and industrial uses, as well as synchronous condensers for transmission and distribution grid reliability; and advanced power electronic and HTS systems that ensure the quality and reliability of electricity for residential, commercial and industrial end users. Our HTS wire carries direct current, or DC, without any loss of electrical power, resulting in high electrical efficiency. Our HTS wire also conducts more than 140 times the electrical current of copper wire of the same dimensions, which dramatically reduces the size and weight of electrical equipment made with our HTS wire and significantly increases the power throughput of power cables. Our current and planned products are sold or planned to be sold to electric utilities and transmission and distribution grid operators, electrical equipment manufacturers, industrial power users and shipbuilders that utilize electric motors for ship propulsion systems. Our technology and products are backed by an intellectual property portfolio that includes more than 420 patents and patent applications owned by us worldwide and more than 375 patents and patent applications licensed from others worldwide.

Our products, and those sold by others who incorporate our products, can:

- · increase the reliability and power transfer capacity of the electricity transmission and distribution power grid;
- improve the quality of electric power delivered to manufacturing plants;
- reduce the manufacturing and operating costs of primary electrical equipment, including motors and generators;
- · reduce the size and weight of power cables, motors, generators, and other electric power equipment; and
- conserve energy resources used to produce electricity, such as oil, gas and coal, by more efficiently conducting and converting electricity into useful forms.

We believe there will be significant market demand for our products because of the following factors:

- · demand for electric power continues to grow on a global basis;
- the power grids in the U.S. and in many developed nations face severe constraints in adequately and safely delivering the amounts of power demanded by electric power users;

- power reliability and power quality are increasingly important as economies transition to computerized and digitized systems;
- U.S. domestic policy is now addressing the need to upgrade the transmission and distribution power grid as part of an effective long-term national energy policy; and
- environmental threats from global industrialization and population growth continue to influence nations to encourage environmentally friendly power technologies.

We conduct our operations through three business units:

- AMSC Wires, a developer and manufacturer of HTS wire;
- SuperMachines, a designer and manufacturer of rotating machines based on our HTS wire, including electric motors, generators and synchronous condensers; and
- Power Electronic Systems, a designer and manufacturer of power electronic converters and integrated power electronic systems that increase power grid reliability and throughput and ensure high quality power for industrial manufacturing operations.

Market Overview

We believe a key factor affecting the market for our products and technologies is the need to upgrade the U.S. power grid. The Electric Power Research Institute, or EPRI, has estimated that electricity as a percentage of total energy use in the U.S., which was 25 percent in 1970, has recently reached 40 percent, and will increase to 50 percent by 2020. This large projected increase is being driven in part by growth in the use of computers, the Internet, telecommunications and consumer-based electronic products. Projected growth rates for electric power consumption by these new technologies are far higher than for traditional uses of power, which have historically grown in proportion to the gross domestic product of the U.S. The recent power outage, which occurred on August 14, 2003 across areas of the northeastern U.S. and Canada, has underscored the reliability and capacity deficiencies of the power grid in the U.S. We believe the growth in power consumption and the corresponding need for more reliable and higher quality power will create demand for many of our products.

Our Solutions

We develop and sell integrated power electronic systems commercially today. Currently, we have 18 integrated power electronic systems called D-VAR $^{\otimes}$, D-VAR Lite $^{\text{TM}}$ and D-SMES, at nine customer locations in the U.S. and Canada that provide voltage stabilization in power grids and that ensure the smooth connection of wind farms to power grids. These transmission reliability systems enable power grids to operate closer to their thermal limits, which in many cases means the existing power grid can carry more power.

We are developing a prototype HTS grid reliability product that we call SuperVAR $^{\text{\tiny{M}}}$, which is a dynamic synchronous condenser that we expect to install in the power grid of the Tennessee Valley Authority (TVA) in November 2003. TVA, one of the largest public utilities in the U.S., has given us an order for the first five SuperVAR $^{\text{\tiny{M}}}$ production units, which we expect to deliver to TVA upon the successful operation of the prototype unit.

We expect that our HTS wire will enable a new class of high capacity, environmentally benign and easy to install transmission and distribution cables that address power grid congestion issues by increasing the thermal limit of existing or new rights of way. We expect that our HTS wire will be utilized in a number of new HTS power cable demonstrations over the next two years. We are currently manufacturing and selling first generation, or 1G, multi-filamentary composite HTS wire primarily to OEM manufacturers that incorporate the wire into prototype power cables, motors and generators. Our strategy is to reduce significantly the cost of manufacturing our HTS wire through the development of our second generation, or 2G, coated conductor composite HTS wire, which we expect will duplicate or exceed 1G HTS wire performance characteristics. We anticipate 2G HTS wire production to commence within the next three to four years.

We are developing electric motors and generators based on our HTS wire, which are smaller, lighter and more efficient compared with traditional electric motors and generators that utilize copper wire. We delivered a prototype 5 megawatt, or MW, ship propulsion motor to the U.S. Navy in July 2003, and we are currently developing a 36.5 MW ship propulsion motor for delivery to the U.S. Navy in March 2006 under a contract for approximately \$70 million.

Corporate Information

Our principal executive offices are located at Two Technology Drive, Westborough, Massachusetts 01581 and our telephone number at that address is (508) 836-4200.

Our website is located at www.amsuper.com. We have not incorporated by reference into this prospectus the information on our website and you should not consider it to be a part of this document. Our website address is included as an inactive textual reference only.

The Offering

Common stock offered 4,000,000 shares
Common stock to be outstanding after this offering 25,384,920 shares

Use of Proceeds We intend to use the net proceeds for working capital and for general

corporate purposes, including the scale-up of pilot manufacturing for our 2G

HTS wire.
AMSC

NASDAQ National Market symbol

The number of shares of our common stock to be outstanding after this offering is based on the number of shares outstanding as of August 31, 2003 and excludes (a) options to purchase 5,150,190 shares of common stock outstanding as of August 31, 2003, (b) 880,835 additional shares of common stock available for future issuance under our stock option plans and (c) outstanding warrants to purchase 81,250 shares of common stock.

Summary Consolidated Financial Data (in thousands, except per share data)

The following table provides selected financial data for the three years ended March 31, 2003 and the three months ended June 30, 2002 and 2003.

	Fiscal Year Ended March 31,			Three Months Ended June 30,		
	2001	2002	2003	2002	2003	
				(unaud	dited)	
Statement of Operations Data						
Total revenues	\$ 16,768	\$ 11,650	\$ 21,020	\$ 2,860	\$ 7,756	
Total costs and expenses	\$ 51,163	\$ 73,203	\$ 109,532	\$ 14,040	\$ 16,176	
Net loss	\$ (21,676)	\$ (56,985)	\$ (87,633) ⁽¹⁾	\$ (10,829)	\$ (8,356)	
Net loss per common shares (basic and diluted)	\$ (1.08)	\$ (2.79)	\$ (4.21)	\$ (0.53)	\$ (0.39)	
Weighted average number of common shares outstanding (basic and diluted)	20,127	20,409	20,831	20,535	21,344	
Other Data						
Research and development expenses	\$ 22,832	\$ 27,814	\$ 21,940	\$ 6,217	\$ 4,863	
Pro forma research and development expenses ⁽²⁾	\$ 28,846	\$ 36,882	\$ 33,447	\$ 8,358	\$ 9,903	

(1) Net loss for the fiscal year ended March 31, 2003 includes an impairment charge of \$39,231 to write down our 1G HTS wire asset group, primarily comprised of the Devens, MA manufacturing facility and capital equipment, to an estimated fair value.

2) Pro forma research and development expenses is a non-GAAP financial measure that consists of research and development expenses plus research and development expenses related to externally funded development contracts included in costs of revenue, and research and development expenses offset by cost-sharing funding under government contracts. We believe that presenting pro forma research and development expenses provides useful information as to our aggregate research and development spending. Please see page 15 of this prospectus for a reconciliation between research and development expenses and pro forma research and development expenses.

	As of June 30, 2003		003
	Actual	As	Adjusted
Balance Sheet Data		_	
		(unaudited)	
Cash and cash equivalents and long-term marketable securities	\$ 12,102	\$	57,676
Working capital	12,299		57,873
Total assets	93,262		138,836
Total liabilities	13,614		13,614
Stockholders' equity	79,648		125,222

The as adjusted balance sheet data as of June 30, 2003 gives effect to the sale by us of the 4,000,000 shares of common stock offered under this prospectus, at an assumed offering price of \$12.189, the last reported sale price of our common stock on September 11, 2003 on the NASDAQ National Market, after deducting the estimated underwriting discounts and commissions and the estimated offering expenses payable by us.

RISK FACTORS

An investment in our common stock involves a high degree of risk. You should carefully consider the following risk factors and the other information included or incorporated by reference into this prospectus before investing in our common stock. Additional risks and uncertainties not presently known to us or that we currently deem immaterial may also affect our business operations. If any of these risks occur, our business could suffer, the market price of our common stock could decline and you could lose all or part of your investment in our common stock.

We have a history of operating losses, and we expect to continue to incur losses in the future.

We have been principally engaged in research and development activities. We have incurred net losses in each year since our inception. Our net loss for the three months ended June 30, 2003 was \$8,356,000 and for the fiscal years ended March 31, 2003, March 31, 2002, and March 31, 2001 was \$87,633,000, \$56,985,000, and \$21,676,000, respectively. Our accumulated deficit as of June 30, 2003 was \$281,466,000. We expect to continue to incur operating losses until at least the end of fiscal 2005, and there can be no assurance that we will ever achieve profitability.

We had cash, cash-equivalents and long-term investments totaling \$12.1 million at June 30, 2003. We believe, based upon our current business plan, that our existing capital resources, combined with conventional mortgage financing on our Devens, MA manufacturing facility that we believe we could obtain if necessary, will be sufficient to fund our operations until at least June 30, 2004. However, we believe our existing capital resources are insufficient to fund our working capital needs and anticipated losses significantly beyond June 30, 2004. Moreover, it is possible that we may need additional funds to fund our operations even prior to June 30, 2004 if our business does not progress as anticipated. There can be no assurance that such funds will be available, or available under terms acceptable to us.

There are a number of technological challenges that must be successfully addressed before our superconductor products can gain widespread commercial acceptance, and our inability to address such technological challenges could adversely affect our ability to acquire customers for our products.

Many of our products are in the early stages of commercialization and testing, while others are still under development. We do not believe any company has yet successfully developed and commercialized significant quantities of HTS wire or wire products. There are a number of technological challenges that we must successfully address to complete our development and commercialization efforts. We also believe that several years of further development in the cable and motor industries will be necessary before a substantial number of additional commercial applications for our HTS wire in these industries can be developed and proven. We may also need to improve the performance and/or reduce the cost of our HTS wire to expand the number of commercial applications for it. We may be unable to meet such technological challenges. Delays in development, as a result of technological challenges or other factors, may result in the introduction or commercial acceptance of our products later than anticipated.

The commercial uses of superconductor products are very limited today, and a widespread commercial market for our products may not develop.

To date, there has been no widespread commercial use of HTS products. Commercial acceptance of low temperature superconductor (LTS) products, other than for medical magnetic resonance imaging and superconductor magnetic energy storage products, has been significantly limited by the cooling requirements of LTS materials. Even if the technological hurdles currently limiting commercial uses of HTS and LTS products are overcome, it is uncertain whether a robust commercial market for those new and unproven products will ever develop. It is possible that the market demands we currently anticipate for our HTS and LTS products will not develop and that superconductor products will never achieve widespread commercial acceptance.

We have limited experience manufacturing our HTS products in commercial quantities, and failure to manufacture our HTS products in commercial quantities at acceptable costs and quality levels could impair our ability to meet customer delivery requirements.

To be financially successful, we will have to manufacture our products in commercial quantities at acceptable costs while also preserving the quality levels we have achieved in manufacturing these products in limited quantities. This presents a number of technological and engineering challenges for us. In particular, we will need to improve the manufacturing yields we are achieving in the initial stage of operation of our new manufacturing plant located in Devens, MA. We cannot make assurances that we will be successful in developing product designs and manufacturing processes that permit us to manufacture our HTS products in commercial quantities at commercially acceptable costs while preserving quality. In addition, we may incur significant unforeseen expenses in our product design and manufacturing efforts. The failure to manufacture a sufficient quantity of HTS wire at acceptable quality levels could impair our ability to meet customer delivery commitments and adversely affect our revenue and cash flow.

We have limited experience in marketing and selling our products, and our failure to effectively market and sell our products could adversely affect our revenue and cash flow.

Our management team has limited experience directing our commercialization efforts, which are essential to our future success. To date, we have only limited experience marketing and selling our products, and there are very few people anywhere who have significant experience marketing or selling superconductor products. Once our products are ready for commercial use, we will have to develop a marketing and sales organization that will effectively demonstrate the advantages of our products over both more traditional products and competing superconductor products or other technologies. We may not be successful in our efforts to market this new and unfamiliar technology, and we may not be able to establish an effective sales and distribution organization.

We may decide to enter into arrangements with third parties for the marketing or distribution of our products, including arrangements in which our products, such as HTS wire, are included as a component of a larger product, such as a motor. For example, we have a marketing and sales alliance with GE Industrial Systems giving GE the exclusive right to offer our Distributed-SMES (D-SMES) and D-VAR® product lines in the United States and South America to utilities and the right to sell industrial Power Quality-Industrial Voltage Restorers (PQ-IVR™) to one of GE's global industrial accounts. We also have a distribution agreement with Bridex Technologies Pte, Ltd., a power system solution integrator and technology company in Singapore, whereby Bridex markets and sells our integrated power electronic systems within Asia Pacific markets. By entering into marketing and sales alliances, the financial benefits to us of commercializing our products are dependent on the efforts of others. We may not be able to enter into marketing or distribution arrangements with third parties on financially acceptable terms, and third parties may not be successful in selling our products or applications incorporating our products.

Our products face intense competition both from superconductor products developed by others and from traditional, non-superconductor products and alternative technologies, which could limit our ability to acquire or retain customers.

As we begin to market and sell our superconductor products, we will face intense competition both from competitors in the superconductor field and from vendors of traditional products and new technologies. There are many companies in the United States, Europe, Japan and China engaged in the development of HTS products, including Sumitomo Electric Industries, Intermagnetics General, European Advanced Superconductors GmbH, Fujikura, Furukawa Electric, and Innova Superconductor Technology. The superconductor industry is characterized by rapidly changing and advancing technology. Our future success will depend in large part upon our ability to keep pace with advancing HTS and LTS technology and developing industry standards. Our SMES products and integrated power electronic products, such as D-VAR®, compete with a variety of other products such as dynamic voltage restorers (DVRs), static VAR compensators (SVCs), static compensators (STATCOMS), flywheels, power electronic converters and battery-based power supply systems. Competition for our PowerModules™ includes products from Ecostar, Inverpower, SatCon, Semikron and Trace. The HTS motor and generator products that we are developing face competition from copper wire-based motors and generators,

and from permanent magnet motors that are being developed. Research efforts and technological advances made by others in the superconductor field or in other areas with applications to the power quality and reliability markets may render our development efforts obsolete. Many of our competitors have substantially greater financial resources, research and development, manufacturing and marketing capabilities than we have. In addition, as the HTS wire, HTS electric motors and generators, and power electronic systems markets develop, other large industrial companies may enter those fields and compete with us. If we are unable to compete successfully, it may harm our business, which in turn may limit our ability to acquire or retain customers.

Third parties have or may acquire patents that cover the high temperature superconductor materials we use or may use in the future to manufacture our products, and our success depends on our ability to license such patents or other proprietary rights.

We expect that some or all of the HTS materials and technologies we use in designing and manufacturing our products are or will become covered by patents issued to other parties, including our competitors. If that is the case, we will need either to acquire licenses to these patents or to successfully contest the validity of these patents. The owners of these patents may refuse to grant licenses to us, or may be willing to do so only on terms that we find commercially unreasonable. If we are unable to obtain these licenses, we may have to contest the validity or scope of those patents to avoid infringement claims by the owners of these patents. It is possible that we will not be successful in contesting the validity or scope of a patent, or that we will not prevail in a patent infringement claim brought against us. Even if we are successful in such a proceeding, we could incur substantial costs and diversion of management resources in prosecuting or defending such a proceeding.

Our patents may not provide meaningful protection for our technology, which could result in us losing some or all of our market position.

We own or have licensing rights under many patents and pending patent applications. However, the patents that we own or license may not provide us with meaningful protection of our technologies and may not prevent our competitors from using similar technologies, for a variety of reasons, such as:

- · the patent applications that we or our licensors file may not result in patents being issued;
- any patents issued may be challenged by third parties; and
- others may independently develop similar technologies not protected by our patents or design around the patented aspects of any technologies we develop.

Moreover, we could incur substantial litigation costs in defending the validity of our own patents. We also rely on trade secrets and proprietary know-how to protect our intellectual property. However, our non-disclosure agreements and other safeguards may not provide meaningful protection for our trade secrets and other proprietary information. If the patents that we own or license or our trade secrets and proprietary know-how fail to protect our technologies, our market position may be adversely affected.

Our success is dependent upon attracting and retaining qualified personnel, and our inability to do so could significantly damage our business and prospects.

Our success will depend in large part upon our ability to attract and retain highly qualified research and development, management, manufacturing, marketing and sales personnel. Hiring those persons may be especially difficult due to the specialized nature of our business.

We are particularly dependent upon the services of Dr. Gregory J. Yurek, our co-founder and our Chairman of the Board, President and Chief Executive Officer, and Dr. Alexis P. Malozemoff, our Chief Technical Officer. The loss of the services of either of those individuals could significantly damage our business and prospects.

Our contracts with the U.S. government are subject to audit, modification or termination by the U.S. government, and the continued funding of such contracts remains subject to annual congressional appropriation, which if not approved could adversely affect our results of operations and financial condition.

As a company which contracts with the U.S. government, we are subject to financial audits and other reviews by the U.S. government of our costs and performance, accounting and general business practices relating to these contracts. Based on the results of its audits, the U.S. government may adjust our contract-related costs and fees. No assurances can be given that adjustments arising from government audits and reviews would not have a material adverse effect on our results of operations.

All of our U.S. government contracts can be terminated by the U.S. government for its convenience. Termination for convenience provisions provide only for our recovery of costs incurred or committed, settlement expenses and profit on work completed prior to termination. In addition to the right of the U.S. government to terminate its contract with us, U.S. government contracts are conditioned upon the continuing approval by Congress of the necessary spending to honor such contracts. Congress usually appropriates funds for a given program on a fiscal-year basis even though contract performance may take more than one year. Consequently, at the beginning of a major governmental program, the contract is usually not fully funded, and additional monies are normally committed to the contract only if, as and when appropriations are made by Congress for future fiscal years. There can be no assurance that our U.S. government contracts will not be terminated or suspended in the future. The U.S. government's termination of, or failure to fully fund, one or more of our contracts would have a negative impact on our operating results and financial condition. Further, in the event that any of our government contracts are terminated for cause, it could significantly affect our ability to obtain future government contracts which could, in turn, seriously harm our ability to develop our technologies and products.

Our common stock may experience extreme market price and volume fluctuations, which may prevent our stockholders from selling our common stock at a profit and could lead to costly litigation against us that could divert our management's attention.

The market price of our common stock has historically experienced significant volatility and may continue to experience such volatility in the future. Factors such as technological achievements by us and our competitors, the establishment of development or strategic relationships with other companies, our introduction of commercial products, and our financial performance may have a significant effect on the market price of our common stock. In addition, the stock market in general, and the stock of high technology companies in particular, have in recent years experienced extreme price and volume fluctuations, which are often unrelated to the performance or condition of particular companies. Such broad market fluctuations could adversely affect the market price of our common stock. Due to these factors, the price of our common stock may decline and investors may be unable to resell their shares of our common stock for a profit. Following periods of volatility in the market price of a particular company's securities, securities class action litigation has often been brought against a company. If we become subject to this kind of litigation in the future, it could result in substantial litigation costs, a damages award against us and the diversion of our management's attention.

SPECIAL NOTE REGARDING FORWARD-LOOKING STATEMENTS

This prospectus, any prospectus supplement we may use in connection with this prospectus, and the documents we incorporate by reference into this prospectus contain forward-looking statements within the meaning of Section 21E of the Securities Exchange Act of 1934 and Section 27A of the Securities Act of 1933. For this purpose, any statements contained herein that relate to future events or conditions, including without limitation, the statements included or incorporated by reference into this prospectus regarding industry prospects and our prospective results of operations or financial position, may be deemed to be forward-looking statements. The words "believes," "anticipates," "plans," "expects," and similar expressions are intended to identify forward-looking statements. Such forward-looking statements represent management's current expectations and are

inherently uncertain. The important factors discussed above under "Risk Factors," among others, could cause actual results to differ materially from those indicated by such forward-looking statements. Any such forward-looking statements represent management's views as of the date of the document in which such forward-looking statement is contained. While we may elect to update such forward-looking statements at some point in the future, we disclaim any obligation to do so, even if subsequent events cause our views to change.

USE OF PROCEEDS

We estimate the net proceeds to us of this offering to be approximately \$45.6 million, based on an assumed offering price of \$12.189 per share, the last reported sale price of our common stock on September 11, 2003 on the NASDAQ National Market, after deducting the estimated underwriting discounts and commissions and the estimated offering expenses payable by us.

We intend to use the net proceeds from this offering primarily for working capital and for general corporate purposes, including the scale-up of pilot manufacturing for our 2G HTS wire.

The amounts actually spent by us for any specific purpose may vary significantly and will depend on a number of factors, including the progress of our commercialization and development efforts. Accordingly, our management has broad discretion to allocate the net proceeds. Pending the uses described above, we intend to invest the net proceeds of this offering in short-term, interest-bearing, investment-grade securities.

PRICE RANGE OF COMMON STOCK

Our common stock has been quoted on the NASDAQ National Market under the symbol "AMSC" since 1991. The following table sets forth the high and low sale prices per share of our common stock as reported on the NASDAQ National Market for the periods indicated.

	High	Low
Fiscal Year Ended March 31, 2002		
First Quarter	\$27.90	\$10.75
Second Quarter	24.50	8.35
Third Quarter	14.00	8.65
Fourth Quarter	13.58	6.50
Fiscal Year Ended March 31, 2003		
First Quarter	8.87	3.85
Second Quarter	6.05	2.65
Third Quarter	4.24	2.10
Fourth Quarter	5.41	3.02
Fiscal Year Ended March 31, 2004		
First Quarter	7.35	3.18
Second Quarter (through September 11, 2003)	13.85	4.95

A recent last reported sale price per share for our common stock on the NASDAQ National Market is set forth on the cover page of this prospectus.

DIVIDEND POLICY

We have never paid cash dividends on our common stock. We currently intend to retain earnings, if any, to fund the development and growth of our business and do not anticipate paying cash dividends for the foreseeable future. Payment of future cash dividends, if any, will be at the discretion of our board of directors after taking into account various factors, including our financial condition, operating results, current and anticipated cash needs and plans for expansion.

CAPITALIZATION

The following table sets forth our capitalization as of June 30, 2003:

- · on an actual basis; and
- on an as adjusted basis to reflect the issuance and sale of 4,000,000 shares of our common stock in this offering at an assumed public offering price of \$12.189 per share, after deducting the estimated underwriting discounts and commissions and the estimated offering expenses payable by us.

This table excludes 5,393,255 shares of our common stock reserved as of June 30, 2003 for issuance upon exercise of outstanding options and warrants. You should read this table together with our financial statements and accompanying notes and with "Management's Discussion and Analysis of Financial Condition and Results of Operations" appearing elsewhere in this prospectus.

	As of June	30, 2003
	Actual	As Adjusted
	(in thous (unaud	
Long-term debt	_ `	_
Stockholders' equity:		
Common stock, \$.01 par value; 50,000,000 shares authorized; 21,343,720 shares issued and		
outstanding, actual; 25,343,720 shares issued and outstanding, as adjusted	\$ 213	\$ 253
Additional paid-in capital	361,489	407,023
Deferred compensation	(596)	(596)
Accumulated other comprehensive income	8	8
Accumulated deficit	(281,466)	(281,466)
Total stockholders' equity	79,648	125,222
		
Total capitalization	\$ 79,648	\$ 125,222

DILUTION

Our net tangible book value as of June 30, 2003 was approximately \$73,816,000, or \$3.46 per share. Net tangible book value per share represents our total tangible assets less our total liabilities, divided by the aggregate number of shares of our common stock outstanding. After giving effect to the sale of the 4,000,000 shares of our common stock in this offering, after deducting the estimated underwriting discounts and commissions and the estimated offering expenses payable by us, our net tangible book value at June 30, 2003 would have been approximately \$119,390,000 or \$4.71 per share. This represents an immediate increase in net tangible book value per share of \$1.25 to existing stockholders and an immediate dilution of \$7.479 per share to new investors. Dilution per share represents the difference between the amount per share paid by the new investors in this offering and the net tangible book value per share at June 30, 2003, giving effect to this offering. The following table illustrates this per share dilution to new investors.

Assumed public offering price per share		\$ 12.189
Net tangible book value per share as of June 30, 2003	\$3.46	
Increase in net tangible book value per share attributable to new investors	1.25	
Net tangible book value per share after this offering		4.71
Dilution per share to new investors		\$ 7.479

These calculations assume no exercise of stock options and warrants outstanding as of June 30, 2003. As of June 30, 2003, there were options and warrants outstanding to purchase an aggregate of 5,393,255 shares of our common stock at a weighted average exercise price of \$15.29 per share. To the extent all of these options and warrants had been exercised as of June 30, 2003, the dilution to new investors would be greater.

SELECTED CONSOLIDATED FINANCIAL DATA

The selected consolidated financial data presented below for the fiscal years ended March 31, 1999, 2000, 2001, 2002 and 2003 have been derived from our consolidated financial statements that have been audited by PricewaterhouseCoopers LLP, independent accountants. The selected consolidated financial data for the three months ended June 30, 2002 and 2003 and as of June 30, 2003 have been derived from our unaudited consolidated financial statements. In the opinion of our management, such unaudited consolidated financial statements have been prepared on the same basis as the audited consolidated financial statements and include all adjustments, consisting only of normal recurring adjustments, necessary for a fair presentation of our operating results and financial position for such periods and as of such date. Our operating results for the three months ended June 30, 2003 are not necessarily indicative of the results to be expected for the entire fiscal year ending March 31, 2004. The financial data presented below should be read in conjunction with the other financial information appearing elsewhere in this prospectus or incorporated by reference into this prospectus.

		Fiscal Year Ended March 31,				Three M Ended J		
	1999	2000	2001	2002	2003	2002	2003	
	' <u> </u>		(in thousa	ınds, except per s	hare data)	(unaudited)		
Statement of Operations Data								
Revenues:								
Contract revenue	\$ 9,238	\$ 10,439	\$ 3,186	\$ 2,111	\$ 715	\$ 131	\$ 356	
Product sales and prototype development contracts	2,019	4,674	13,582	9,539	20,305	2,729	7,400	
Total revenues	11,257	15,113	16,768	11,650	21,020	2,860	7,756	
Costs and expenses:	· ·	1	,	· ·	, i	· ·		
Costs of revenue – contract revenue	9,225	10,325	3,135	2,101	684	128	335	
Cost of revenue – product sales and prototype development contracts	2,796	4,369	10,981	17,299	31,518	4,231	8,273	
Research and development	10,409	13,206	22,832	27,814	21,940	6,217	4,863	
Selling, general and administrative	6,078	6,686	14,215	16,313	16,159	3,464	2,705	
Pirelli license costs	-		_	4,010			_	
Restructuring charges		_	_	5,666	_	_	_	
Impairment charge		_	_		39,231	_	_	
Total costs and expenses	28,508	34,586	51,163	73,203	109,532	14,040	16,176	
Operating loss	(17,251)	(19,473)	(34,395)	(61,553)	(88,512)	(11,180)	(8,420)	
Interest income	1,921	1,871	12,555	4,451	869	371	35	
Other income (expense), net	4	4	164	117	10	(20)	29	
Net loss	\$ (15,326)	\$ (17,598)	\$ (21,676)	\$ (56,985)	\$ (87,633)	\$ (10,829)	\$ (8,356)	
Net loss per common share (basic and diluted)	\$ (1.01)	\$ (1.11)	\$ (1.08)	\$ (2.79)	\$ (4.21)	\$ (0.53)	\$ (0.39)	
Weighted average number of common shares outstanding (basic and diluted)	15,132	15,820	20,127	20,409	20,831	20,535	21,344	
Other Data								
Research and development expenses	\$ 10,409	\$ 13,206	\$ 22,832	\$ 27,814	\$ 21,940	\$ 6,217	\$ 4,863	
Research and development expenditures classified as cost of revenues	7,335	8,412	5,879	8,757	10,997	2,088	4,754	
Research and development expenditures offset by cost-sharing funding	1,007	1,014	135	311	510	53	286	
Pro forma research and development expenses (1)	\$ 18,751	\$ 22,632	\$ 28,846	\$ 36,882	\$ 33,447	\$ 8,358	\$ 9,903	
· · · · · · · · · · · · · · · · · · ·								

¹⁾ Pro forma research and development expenses is a non-GAAP financial measure that consists of research and development expenses plus research and development expenses related to externally funded development contracts included in costs of revenue, and research and development expenses offset by cost-sharing funding under government contracts. We believe that presenting pro forma research and development expenses provides useful information as to our aggregate research and development spending.

		As of March 31,					As of une 30,
	1999	2000	2001	2002	2003		2003
			(in thousands)			(unaudited)	
Balance Sheet Data	# D4 FFD	# D40 CEE	# 4CO DDE	# CO 200	Ø 20.040		40.400
Cash and cash equivalents and long-term marketable securities	\$ 31,572	\$ 218,655	\$ 160,225	\$ 68,200	\$ 20,049	\$	12,102
Working capital	30,459	135,681	108,808	36,834	19,407		12,299
Total assets	48,130	248,914	239,927	197,795	101,979		93,262
Total long-term debt	_	<u> </u>	_	_	_		_
Stockholders' equity	43,958	240,944	227,564	172,166	87,819		79,648

MANAGEMENT'S DISCUSSION AND ANALYSIS OF FINANCIAL CONDITION AND RESULTS OF OPERATIONS

American Superconductor Corporation was founded in 1987. We are focused on developing, manufacturing and selling products using two core technologies: HTS wires and power electronic converters for electric power applications. We also assemble superconductor wires and power electronic converters into fully-integrated products, such as HTS ship propulsion motors and dynamic reactive compensation systems, which we sell or plan to sell to end users.

Critical Accounting Policies

The preparation of consolidated financial statements requires that we make estimates and judgments that affect the reported amounts of assets, liabilities, revenue and expenses, and related disclosure of contingent assets and liabilities. We base our estimates on historical experiences and various other assumptions that are believed to be reasonable under the circumstances, the results of which form the basis for making judgments about the carrying values of assets and liabilities that are not readily apparent from other sources. Actual results may differ under different assumptions or conditions.

Our accounting policies that involve the most significant judgments and estimates are as follows:

- · Revenue recognition;
- · Long-term inventory and deferred revenue;
- · Allowance for doubtful accounts;
- · Long-lived assets;
- Inventory accounting;
- Deferred tax assets;
- · Goodwill; and
- Acquisition accounting.

Revenue recognition. For certain arrangements, such as contracts to perform research and development and prototype development contracts, we record revenues using the percentage of completion method, measured by the relationship of costs incurred to total estimated contract costs. We follow this method since reasonably dependable estimates of the revenue and costs applicable to various stages of a contract can be made. Since many contracts extend over a long period of time, revisions in cost and funding estimates during the progress of work have the effect of adjusting earnings applicable to prior-period performance in the current period. Recognized revenues and profit or loss are subject to revisions as the contract progresses to completion. Revisions in profit or loss estimates are charged to income in the period in which the facts that give rise to the revision become known.

We recognize revenue from product sales upon shipment, installation or acceptance, where applicable, provided persuasive evidence of an arrangement exists, delivery has occurred, the sales price is fixed or determinable and the collectibility is reasonably assured, or for some programs, on the percentage of completion method of accounting. When other significant obligations remain after products are delivered, revenue is recognized only after such obligations (including buyback provisions) are fulfilled.

Long-term inventory and deferred revenue. Long-term inventory of \$3,250,000 represents superconductor magnetic energy storage (SMES) units that were delivered in fiscal 2001 to one of our customers, Wisconsin Public Service Corporation (WPS), for a total purchase price of \$3,787,000, less \$537,000 recorded as revenue in the quarter ended December 31, 2002. As the sale of these units is subject to certain return and buyback provisions which expire from 2002 to 2009, we are deferring recognition of the revenue related to the remaining \$3,250,000 in sales until the applicable buyback provisions lapse. Long-term deferred revenue of \$3,250,000 represents the \$3,787,000 cash payment received from WPS related to this transaction, less \$537,000 recorded as revenue in the

third quarter of fiscal 2003. The buyback provisions, which are subject to a minimum six-month written notice requirement, began to lapse in the quarter ended December 31, 2002, until which time WPS had the right to return all the units for the full purchase price of \$3,787,000. On December 31 of each year after 2002, WPS has the right, subject to a minimum six-month notice requirement, to sell the units back to us at a reduced price. Between January 1, 2003 and the next annual buyback date of December 31, 2003, the repurchase price for the units will be \$3,250,000 and that price is further reduced by approximately 12% per year through December 31, 2009. We recorded \$537,000 of revenue and an equal amount of cost of revenue in the quarter ended December 31, 2002, as the buyback price transitioned from \$3,787,000 to \$3,250,000. We also recorded a \$537,000 reduction in long-term inventory and long-term deferred revenue.

Allowance for doubtful accounts. If the financial condition of our customers were to deteriorate, resulting in an impairment of their ability to make payments, additional provisions for bad debt allowances may be required.

Long-lived Assets. We periodically evaluate our long-lived assets for potential impairment under Statement of Financial Accounting Standards (SFAS) No. 144, Accounting for the Impairment or Disposal of Long-Lived Assets. We perform these evaluations whenever events or circumstances suggest that the carrying amount of an asset or group of assets is not recoverable. Our judgments regarding the existence of impairment indicators are based on market and operational performance. Indicators of potential impairment include:

- a significant change in the manner in which an asset is used;
- a significant decrease in the market value of an asset;
- a significant adverse change in its business or the industry in which it is sold;
- a current period operating cash flow loss combined with a history of operating or cash flow losses or a projection or forecast that demonstrates continuing losses associated with the asset; and
- · significant advances in our technologies that require changes in our manufacturing process.

If we believe an indicator of potential impairment exists, we test to determine whether impairment recognition criteria in SFAS No. 144 have been met. To analyze a potential impairment, we project undiscounted future cash flows over the remaining life of the asset or the primary asset in the asset group. If these projected cash flows are less than the carrying amount, an impairment loss is recognized based on the fair value of the asset or asset group less any costs of disposition. Evaluating the impairment requires judgment by our management to estimate future operating results and cash flows. If different estimates were used, the amount and timing of asset impairments could be affected. We charge impairments of the long-lived assets to operations if our evaluations indicate that the carrying values of these assets are not recoverable.

In the fourth quarter of fiscal 2003 ended March 31, 2003, we recorded a \$39,231,000 impairment charge to write down our first generation (1G) HTS wire asset group, primarily comprised of the Devens, MA manufacturing facility and capital equipment, to an estimated fair value.

Inventory accounting. We write down inventory for estimated obsolescence or unmarketable inventory in an amount equal to the difference between the cost of the inventory and the estimated realizable value based upon assumptions of future demand and market conditions. If actual market conditions are less favorable than those projected, additional inventory write-downs may be required.

Deferred tax assets. We have recorded a full valuation allowance to reduce our deferred tax assets to the amount that is more likely than not to be realized. While we consider future taxable income and tax planning strategies in assessing the need for the valuation allowance, if management were to determine that we would be able to realize deferred tax assets in the future in excess of the net recorded amount, an adjustment to the deferred tax asset would increase income in the period such determination was made.

Goodwill. Goodwill represents the excess of cost over net assets of acquired businesses that are consolidated. Pursuant to SFAS No. 142, Goodwill and Other Intangible Assets, goodwill is not amortized. In lieu of amortization, we perform an impairment review of our goodwill at least annually or when events and changes in circumstances indicate the need for such a detailed impairment loss analysis, as prescribed by SFAS No. 142. To date, we have determined that goodwill is not impaired, but we could in the future determine that goodwill is impaired, which would result in a charge to earnings.

Acquisition accounting. We account for our acquisitions under the purchase method of accounting pursuant to SFAS No. 141, *Business Combinations*. In June 2000, we acquired in a business combination substantially all of the assets of Integrated Electronics, LLC (IE), as well as IE's employees and facility lease. The IE acquisition was accounted for under the purchase method of accounting. Goodwill of \$1,329,282 represented the excess of the purchase price of \$1,833,125 over the fair value of the acquired assets of \$503,843 at June 1, 2000. Goodwill was \$1,107,735 at June 30, 2003 and March 31, 2003.

Impairment/Other Charges (Fiscal Year 2003)

For fiscal 2003, we recorded a \$39,231,000 impairment charge primarily on our building and equipment assets at our Devens, MA manufacturing facility, in connection with our plans to transition over the next three or four years to a lower cost, second generation (2G) HTS wire manufacturing methodology. The impairment charge was recorded in accordance with SFAS No. 144, *Accounting for the Impairment or Disposal of Long-Lived Assets*.

A number of factors indicated a potential impairment of the asset group, including substantial operating losses incurred and projected future losses associated with the AMSC Wires business segment, our intent to transition to the manufacture of 2G HTS wire within the next several years and our market capitalization being less than the net book value for a significant period. In the fourth quarter of fiscal 2003, we revised our analysis of the probable timing of the transition to 2G HTS wire, determining that the transition would be accelerated over previous expectations. The acceleration of the timing of the transition was the principal factor indicating a potential impairment.

In addition, we recorded other charges in March 2003 of \$3,421,000 relating to an increase in magnet inventory reserves at our Power Electronic Systems business unit in Wisconsin, which was reported in Costs of revenue—product sales and prototype development contracts, and \$2,624,000 relating to an increase in the allowance for doubtful accounts to cover a Power Electronics System receivable which was reported under Selling, general, and administrative (SG&A) expense. We are continuing our efforts to collect this receivable.

Restructuring/Pirelli/Other Charges (Fiscal Year 2002)

In March 2002, we announced a series of restructuring, consolidation and cost-cutting measures to create a more streamlined and flatter organization aimed at reducing our cost structure as we drive to commercialize our technologies and products. The restructuring resulted in the reduction of 99 full-time employees across all business functions at our Massachusetts and Wisconsin locations. Our Power Quality and Reliability business unit, based in Middleton, WI, and Power Electronics business unit, based in New Berlin, WI, were combined into a new business unit called Power Electronic Systems. This change leveraged personnel with similar skills in the two business units and significantly reduced the cost structure. As part of the restructuring, we also announced that we will outsource our future requirements for low temperature superconductor (LTS) magnets used in our SMES systems and as a result, we discontinued operations in one of our two buildings in Middleton, WI that compromises approximately 27,000 square feet. Cash payments related to the workforce reduction were substantially completed in the first quarter of fiscal 2003. Exit costs related to the leased facility are being incurred over the 18-month period ending in December 2003. In addition to restructuring charges of \$5,666,000 we recorded other charges in March 2002 of \$727,000 relating to an increase in allowance for doubtful accounts, \$3,464,000 for a magnet inventory write-down and \$4,010,000 relating to a license agreement with Pirelli to allow us to sell our HTS wire to other cable manufacturers in addition to Pirelli.

Results of Operations

Quarters Ended June 30, 2003 and June 30, 2002

We have three reportable business segments—AMSC Wires, SuperMachines, and Power Electronic Systems.

The AMSC Wires business segment develops, manufactures and sells HTS wire. The focus of this segment's current development, manufacturing and sales efforts is on HTS wire for power transmission cables, motors, generators, synchronous condensers and specialty magnets.

The SuperMachines business segment is developing and commercializing electric motors, generators, and synchronous condensers based on HTS wire. Its primary focus for motors and generators is on ship propulsion.

The Power Electronic Systems business segment develops and sells power electronic converters and designs, manufactures and sells integrated systems based on those converters for power quality and reliability solutions and for wind farm applications.

Revenues

Total revenues during the three months ended June 30, 2003 were \$7,756,000, a 171% increase compared to the \$2,860,000 of revenue recorded for the same period a year earlier.

The increase in consolidated revenues of \$4,896,000 was mainly the result of an increase in prototype development contract revenues, primarily relating to work performed on the U.S. Navy's Office of Naval Research 36.5 Megawatt (MW) motor program. Revenues in our SuperMachines business unit increased by \$4,014,000 to \$5,550,000 for the quarter ended June 30, 2003 from \$1,536,000 for the quarter ended June 30, 2002. Approximately 88%, or \$4,878,000, of this business unit's first-quarter revenues related to the performance of design work on the 36.5 MW motor program, which began in March 2003. The remainder of SuperMachines' revenue related to the completion of work on the 5 MW motor, which was delivered to the U.S. Navy in July 2003, and to work performed on the SuperVAR™ synchronous condenser prototype being developed for the Tennessee Valley Authority (TVA). SuperMachines' revenues in the prior-year quarter were exclusively related to the 5 MW motor program.

Revenues in our AMSC Wires business unit increased by \$879,000 to \$1,097,000 for the quarter ended June 30, 2003 from \$218,000 for the same period of the prior year. The growth in revenues in AMSC Wires in the first quarter of fiscal 2004, compared to the prior-year first quarter, was attributable to two factors. Product sales increased by \$654,000 to \$741,000 in the quarter ended June 30, 2003 from \$87,000 in the prior-year quarter, due to a higher level of 1G wire sales, our first delivery of 2G HTS wire to a customer, and the beginning of work on a project to install an HTS power cable in the transmission grid of the Long Island Power Authority (LIPA). Contract revenues also grew by \$225,000 to \$356,000 from \$131,000 due to a higher level of work performed on two Phase II Small Business Innovation Research (SBIR) grants with the U.S. Department of Energy (DOE) and the National Institutes of Health, both focused on 2G HTS wire development.

Revenues in our Power Electronic Systems business unit were \$1,109,000 for the quarter ended June 30, 2003 compared to \$1,106,000 for the same period of the prior year. An increase in product sales due to the delivery of one D-VAR® system was offset by a lower level of prototype development contract revenues on our ongoing Power Electronic Building Blocks (PEBB) program with the U.S. Navy.

For the three months ended June 30, 2003, we recorded approximately \$313,000 in funding under two government cost-sharing agreements with the U.S. Air Force and the U.S. Department of Commerce. For the three months ended June 30, 2002, we recorded approximately \$103,000 of funding under the U.S. Air Force agreement. We anticipate that a portion of our funding in the future will continue to come from cost-sharing agreements as we continue to develop joint programs with government agencies. Funding from government cost-

sharing agreements is recorded as an offset to research and development and selling, general and administrative expenses, as required by government contract accounting guidelines, rather than as revenues.

Costs and expenses

Total costs and expenses for the quarter ended June 30, 2003 were \$16,176,000 compared to \$14,040,000 for the same period last year.

Costs of revenue—product sales and prototype development contracts increased by \$4,042,000 to \$8,273,000 for the three months ended June 30, 2003, compared to \$4,231,000 for the same period of the prior year. This increase was directly related to the higher level of prototype development contract revenues with the U.S. Navy in the SuperMachines business unit. Also contributing to this increase was a \$272,000 increase in costs (including building and equipment depreciation) related to the AMSC Wires business unit's growing utilization of the Devens, MA manufacturing plant. Costs of revenue—contract revenue increased by \$208,000 to \$336,000 for the three months ended June 30, 2003, compared to \$128,000 for the same period of the prior year. Costs of revenue—contract revenue increased proportionally with the higher level of contract revenue, particularly with regard to two Phase II SBIR grants with the DOE and National Institute of Health.

Our research and development (R&D) expenditures are summarized as follows:

	Three Mon June	
	2003	2002
R&D expenses per Consolidated Statements of Operations	\$ 4,863,000	\$ 6,217,000
R&D expenditures classified as Costs of revenue	4,754,000	2,088,000
R&D expenditures offset by cost sharing funding	286,000	53,000
Pro forma R&D expenses	\$ 9,903,000	\$ 8,358,000

R&D expenses (exclusive of amounts classified as costs of revenue and amounts offset by cost sharing funding) decreased to \$4,863,000 in the three months ended June 30, 2003 from \$6,217,000 for the same period last year. This amount decreased in the first three months of fiscal year 2004 when compared to the same period of 2003 as a result of a higher percentage of the R&D costs being classified as costs of revenue due to the higher level of funded prototype development contract work in SuperMachines. Pro forma R&D expenses, which include amounts classified as costs of revenue and amounts offset by cost sharing funding, increased to \$9,903,000 in the three months ended June 30, 2003 from \$8,358,000 for the same period last year. The increase in pro forma R&D spending in the first quarter of fiscal 2004, compared to the prior-year quarter, was the result of a \$1,920,000 increase in material, subcontractor, and temporary labor costs in the SuperMachines business unit. This increase was partially offset by reduced R&D spending in the AMSC Wires and Power Electronic Systems business units, primarily due to headcount reductions in those two business units over the last year. A portion of the R&D expenditures related to externally funded development contracts has been classified as costs of revenue (rather than as R&D expenses). Additionally, a portion of R&D expenses was offset by cost sharing funding.

Our SG&A expenditures are summarized as follows:

		e 30,
	2003	2002
SG&A expenses per Consolidated Statements of Operations	\$ 2,705,000	\$ 3,464,000
SG&A expenditures classified as Costs of revenue	1,524,000	309,000
SG&A expenditures offset by cost sharing funding	27,000	50,000
Pro forma SG&A expenses	\$ 4,256,000	\$ 3,823,000

Three Months Ended

SG&A expenses (exclusive of amounts classified as costs of revenue and amounts offset by cost sharing funding) decreased to \$2,705,000 in the three months ended June 30, 2003 from \$3,464,000 for the same period last year.

This amount decreased in the first three months of fiscal year 2004 when compared to the same period of 2003 as a result of a higher percentage of the SG&A costs being classified as costs of revenue due to the higher level of funded prototype development contract work in SuperMachines. Pro forma SG&A expenses, which include amounts classified as costs of revenue and amounts offset by cost sharing funding, increased to \$4,256,000 for the three months ended June 30, 2003, compared to \$3,823,000 for the same period last year. This increase was primarily the result of a higher percentage of the rent and occupancy costs associated with our Westborough, MA headquarters now being classified as general and administrative expense rather than in costs of revenue — product sales and prototype development contracts and research and development expense. We have completed the relocation of our manufacturing workforce to Devens, MA from Westborough, MA, which is now partially unoccupied. A portion of the SG&A expenditures related to externally funded development contracts has been classified as costs of revenue (rather than as SG&A expenses). Additionally, a portion of SG&A expenses was offset by cost sharing funding.

We present pro forma R&D and pro forma SG&A expenses, which are non-GAAP financial measures, because we believe this presentation provides useful information on our aggregate R&D and SG&A spending.

Non-operating expenses/Interest income

Interest income decreased to \$35,000 in the three months ended June 30, 2003 from \$371,000 in the same period of the prior year. This decrease in interest income reflects the lower cash balances available for investment as a result of cash being used to fund our operations and to purchase property, plant and equipment, as well as lower interest rates available on our investments. Other income (expense), net of \$29,000 in the three months ended June 30, 2003 consisted primarily of gains from the sale of certain pieces of surplus equipment. Other income (expense), net of (\$20,000) in the three months ended June 30, 2002 reflected taxes on investment income.

We expect to continue to incur operating losses until at least the end of the fiscal year ending March 31, 2005 as we continue to devote significant financial resources to our research and development activities and commercialization efforts.

Fiscal Years Ended March 31, 2003 and March 31, 2002

Revenues

Total consolidated revenues increased to \$21,020,000 in fiscal 2003 from \$11,650,000 in fiscal 2002, an increase of \$9,370,000 or 80.4%.

	Year Ended	ded March 31,	
Revenues	2003	2002	
Power Electronic Systems	\$ 10,934,000	\$ 1,416,000	
SuperMachines	6,125,000	5,840,000	
AMSC Wires	3,961,000	4,394,000	
Total	\$ 21,020,000	\$ 11,650,000	

Power Electronic Systems business unit sales, which include D-VAR® integrated power electronic systems and power electronic converters, were \$10,934,000 in fiscal 2003 compared to \$1,416,000 in fiscal 2002, an increase of \$9,518,000. Power Electronic Systems sales for fiscal 2003 included multiple D-VAR® system sales to Northeast Utilities and Rayburn Electric, and additional system sales to BC Hydro and Pacificorp, compared to one D-VAR® sale in fiscal 2002 to the TVA. In addition, the Power Electronics Systems business unit recognized \$2,121,000 of prototype development contract revenues in connection with work performed on our U.S. Navy contract on PEBB in fiscal 2003, compared to \$197,000 in fiscal 2002.

Our SuperMachines business unit recognized revenues of \$6,125,000 in fiscal 2003, an increase of \$285,000 or 4.9% over fiscal 2002 revenues of \$5,840,000. This was the result of higher prototype development contract revenues associated with fiscal 2003 work performed on the 5 MW and 36.5 MW HTS motor contracts with the U.S. Navy, the second of which was awarded in March 2003. On March 3, 2003, we announced the receipt of a three-year \$70 million contract from the U.S. Navy for the delivery of a 36.5 MW HTS propulsion motor for electric warships. In the first month of work on this incrementally funded contract, we recognized revenues of \$1,185,000 on the 36.5 MW motor program. We expect SuperMachines business unit revenues to be significantly higher in fiscal 2004 (ending March 31, 2004) than they were in fiscal 2003, based on the receipt of this new cost plus incentive fee contract from the U.S. Navy. As of March 31, 2003, incremental funding of \$14,348,000 had been allotted to this contract.

Revenues in our AMSC Wires business unit were \$3,961,000 in fiscal 2003 compared to \$4,394,000 in fiscal 2002, a decrease of \$433,000 or 9.9% caused primarily by a \$1,396,000 reduction in contract revenues, partially offset by a \$963,000 increase in product sales in fiscal 2003. Pirelli Energy Cables and Systems provided us with \$1,500,000 of research and development funding in fiscal 2002, but no funding in fiscal 2003, causing the decline in contract revenues. This discontinuance of Pirelli funding in fiscal 2003 was the result of a license agreement signed with Pirelli in February 2002 which allows us to sell our HTS wire to other cable manufacturers in addition to Pirelli. AMSC Wires' product sales were \$3,246,000 in fiscal 2003, compared to \$2,283,000 in fiscal 2002. The \$963,000 increase in AMSC Wires' product sales in fiscal 2003 was driven by higher sales of HTS wire in the fourth quarter of fiscal 2003. We expect product sales to continue to increase in this business unit in fiscal 2004 as a result of our selection by the DOE in April 2003 as the prime contractor for an HTS power transmission cable project in the LIPA power grid. Net of cost share, we expect our AMSC Wires business unit to record approximately \$15,200,000 in revenue (of which approximately \$10,700,000 will be awarded to subcontractors) from this project during the period April 2003 through approximately April 2006.

In addition to reported revenues, we also received funding of \$764,000 in fiscal 2003 under two government cost-sharing agreements, compared to \$603,000 in fiscal 2002. Funding from government cost-sharing agreements is recorded as an offset to R&D and SG&A expenses, as required by government contract accounting guidelines, rather than as revenue. We anticipate that a portion of our funding in the future will continue to come from cost-sharing agreements as we continue to develop joint programs with government agencies. We expect cost sharing funding to continue to increase in fiscal 2004 as compared to fiscal 2003 based on the November 2002 receipt of a \$2,000,000, two-year contract from the U.S. Department of Commerce, under which we recorded \$238,000 of cost sharing funding in fiscal 2003.

Costs and expenses

Total costs and expenses for the year ended March 31, 2003 were \$109,532,000 compared to \$73,203,000 for the prior year, an increase of \$36,329,000. These costs and expenses included \$45,276,000 of non-cash charges recorded in the fourth quarter of fiscal 2003 related to an asset impairment, an inventory write-down and an increase in the allowance for doubtful accounts. Fiscal 2002 costs and expenses included \$13,867,000 of charges related to the restructuring and product line consolidation implemented in March 2002 and to the purchase of a license from Pirelli in February 2002. Costs and expenses exclusive of the above referenced impairment and other charges, which are non-GAAP measures, were \$64,256,000 in fiscal 2003 and \$59,336,000 in fiscal 2002. This increase of \$4,920,000 was primarily due to materials and other outside costs associated with the higher level of fiscal 2003 revenues. We present costs and expenses exclusive of impairment and other charges because we believe this presentation provides investors with a useful view of our operating results by isolating certain charges and describing our performance without them.

Costs of revenue—product sales and prototype development contracts increased by \$14,219,000 to \$31,518,000 in fiscal 2003, compared to \$17,299,000 in fiscal 2002, due to higher fiscal 2003 revenues, particularly in the Power Electronic Systems business unit, and the costs related to the AMSC Wires business unit's occupancy of the Devens, MA manufacturing facility. Costs of revenue—product sales and prototype

development contracts in Power Electronics Systems increased by \$6,121,000 due to higher systems shipments. Devens-related costs (including building and equipment depreciation) increased by \$6,428,000 in fiscal 2003 compared to fiscal 2002, when Devens costs were just beginning to be incurred. Costs of revenue—product sales and prototype development contracts also increased due to the higher level of product sales in the AMSC Wires business unit and the higher level of prototype development contract revenues in SuperMachines. Costs of revenue—contract revenue decreased proportionally with the lower level of contract revenue.

Pro forma R&D expenses, which include amounts classified as costs of revenue and amounts offset by cost sharing funding, decreased by \$3,435,000 to \$33,447,000 in fiscal 2003, compared to \$36,882,000 in fiscal 2002. This decrease was primarily the result of reduced R&D spending in the AMSC Wires and Power Electronic Systems business units of \$3,096,000 and \$2,315,000, respectively, related to the reduction in force implemented as part of our March 2002 restructuring, and additional headcount reductions taken in January 2003. These decreases in R&D spending were partially offset by higher R&D spending, both internally and externally funded, in the SuperMachines business unit of \$1,976,000. A portion of the R&D expenditures related to externally funded development contracts has been classified as costs of revenue (rather than as R&D expenses). Additionally, a portion of R&D expenses was offset by cost sharing funding. Net R&D expenses (exclusive of amounts classified as costs of revenues and amounts offset by cost sharing funding) decreased to \$21,940,000 in fiscal 2003 from \$27,814,000 in fiscal 2002.

Our R&D expenditures are summarized as follows:

	Year Ended	Year Ended March 31,	
	2003	2002	
R&D expenses per Consolidated Statements of Operations	\$ 21,940,000	\$ 27,814,000	
R&D expenditures on development contracts classified as			
Costs of revenue	10,997,000	8,757,000	
R&D expenditures offset by cost sharing funding	510,000	311,000	
Pro forma R&D expenses	\$ 33,447,000	\$ 36,882,000	

Pro forma SG&A expenses, which include amounts classified as costs of revenue and amounts offset by cost sharing funding, decreased by \$368,000 to \$17,896,000 in fiscal 2003, compared to \$18,264,000 in fiscal 2002. This decrease was primarily the result of the reductions in force implemented as part of our March 2002 restructuring, and additional headcount reductions taken in January 2003, partially offset by the \$2,624,000 increase in the allowance for doubtful accounts recorded in March of 2003. A portion of the SG&A expenditures related to externally funded development contracts has been classified as costs of revenue (rather than as SG&A expenses). Additionally, a portion of SG&A expenses was offset by cost sharing funding. Net SG&A expenses (exclusive of amounts classified as costs of revenue and amounts offset by cost sharing funding) was \$16,159,000 in fiscal 2003 compared to \$16,313,000 in the prior year.

Our SG&A expenditures are summarized as follows:

	rear Ended	rear Ended March 51,		
	2003	2002		
SG&A expenses per Consolidated Statements of Operations	\$ 16,159,000	\$ 16,313,000		
SG&A expenditures on contracts classified as Costs of Revenue	1,482,000	1,659,000		
SG&A expenditures offset by cost sharing funding	255,000	292,000		
Pro forma SG&A expenses	\$ 17,896,000	\$ 18,264,000		

Vear Ended March 31

We present pro forma R&D and pro forma SG&A expenses, which are non-GAAP measures, because we believe this presentation provides useful information on our aggregate R&D and SG&A spending.

Impairment/Restructuring/Pirelli

An impairment charge was recorded in fiscal 2003 of \$39,231,000 primarily on our building and equipment assets at our Devens, MA manufacturing facility, in connection with our plans to transition over the next several years to a lower cost, 2G HTS wire manufacturing methodology.

In fiscal 2002 we recorded \$5,666,000 in restructuring charges and an additional \$4,010,000 charge relating to a Pirelli license cost.

Non-operating expenses/Interest income

Interest income decreased to \$869,000 in fiscal 2003 from \$4,451,000 in fiscal 2002. This decrease in interest income reflects the lower cash balances available for investment as a result of cash being used to fund our operations and to purchase property, plant and equipment, as well as lower interest rates available on our investments. Other income (expense), net was \$10,000 in fiscal 2003, compared to \$117,000 in fiscal 2002, consisting primarily of investment gains from long-term marketable securities.

We expect to continue to incur operating losses until the end of fiscal 2005, as we continue to devote significant financial resources to our research and development activities and commercialization efforts.

We expect to be party to agreements which, from time to time, may result in costs incurred exceeding expected revenues under such contracts. We may enter into such agreements for a variety of reasons including, but not limited to, entering into new product application areas, furthering the development of key technologies, and advancing the demonstration of commercial prototypes in critical market applications.

Fiscal Years Ended March 31, 2002 and March 31, 2001

Revenues

Total revenues declined to \$11,650,000 in fiscal 2002 (ended March 31, 2002) from \$16,768,000 in fiscal 2001, a decrease of \$5,118,000. Power Electronic Systems business unit sales, which include SMES systems and power electronic converters, were \$1,416,000 in fiscal 2002 compared to \$9,315,000 in fiscal 2001, a decrease of \$7,899,000. Lower SMES system sales were primarily attributable to adverse economic conditions and uncertain conditions in the electric power industry, which have led to significant delays in orders for capital goods. Revenues from our AMSC Wires business unit were \$4,394,000, a \$551,000 decrease from prior year. AMSC Wires product sales increased by \$258,000 while revenues derived from research contracts with Pirelli and the U.S. Government declined by \$809,000. SuperMachines business unit revenues increased \$3,332,000 to \$5,840,000 as a result of an increase in prototype development contract revenue with the U.S. Navy.

In addition to reported revenues, we also received funding of \$603,000 in fiscal 2002 under a government cost-sharing agreement with the U.S. Air Force, compared to \$262,000 in fiscal 2001. Funding from government cost-sharing agreements is recorded as an offset to research and development and SG&A expenses, as required by government contract accounting guidelines, rather than as revenue.

Costs and expenses

Total costs and expenses for the year ended March 31, 2002 were \$73,203,000 compared to \$51,163,000 for the prior year. These costs and expenses included \$13,867,000 of charges recorded in the fourth quarter related to the restructuring and product line consolidation implemented in March 2002 and the purchase of a license from Pirelli Energy Cables and Systems announced in February 2002. The restructuring costs of \$5,666,000 included \$1,549,000 of severance and related costs, \$2,826,000 of production and test equipment write-offs related to the decision to outsource magnet requirements for SMES products, \$691,000 of facility exit costs, and \$600,000 of cancelled purchase commitments. We recorded a one-time charge of \$4,010,000 relating to the new license

agreement from Pirelli to allow us to sell HTS wire to other cable manufacturers in addition to Pirelli. Included in SG&A was a \$727,000 increase in the allowance for doubtful account reserve related to the product line consolidation. Costs of revenue—product sales and prototype development contracts included \$3,464,000 related to a magnet inventory reserve associated with the Power Electronic Systems business unit restructuring. Costs of revenue—product sales and prototype development contracts also increased due to the higher level of SuperMachines prototype development contract revenues with the U.S. Navy and increased AMSC Wires product sales, partially offset by lower cost of sales associated with decreased SMES system sales. Costs of revenue—contract revenue decreased proportionally with the lower level of contract revenue.

Pro forma R&D expenses, which include amounts classified as costs of revenue and amounts offset by cost sharing funding, increased to \$36,882,000 in fiscal 2002, compared to \$28,846,000 in fiscal 2001. These increases were due to the continued scale-up of our internal research and development activities, particularly in the areas of multi-filamentary composite wire scale-up and power electronic converters, including the hiring of additional personnel and the purchases of materials and equipment, and higher spending on licenses, consultants and outside contractors. A portion of the R&D expenditures related to externally funded development contracts has been classified as costs of revenue (rather than as R&D expenses). Additionally, a portion of R&D expenses was offset by cost sharing funding. Net R&D expenses (exclusive of amounts classified as Costs of revenues and amounts offset by cost sharing funding) increased to \$27,814,000 in fiscal 2002 from \$22,832,000 in fiscal 2001.

Our R&D expenditures are summarized as follows:

	Year Ende	Year Ended March 31,		
	2002	2001		
R&D expenses per Consolidated Statements of Operations	\$ 27,814,000	\$ 22,832,000		
R&D expenditures on development contracts classified as				
Costs of revenue	8,757,000	5,879,000		
R&D expenditures offset by cost sharing funding	311,000	135,000		
Pro forma R&D expenses	\$ 36,882,000	\$ 28,846,000		

Pro forma SG&A expenses, which include amounts classified as Costs of revenue and amounts offset by cost sharing funding, increased to \$18,264,000 in fiscal 2002 from \$16,163,000 in the prior year. These increases were primarily due to the hiring of additional personnel and related expenses incurred to support corporate development, marketing, and recruiting activities and future planned growth, and an increase in the allowance for doubtful accounts. A portion of the SG&A expenditures related to externally funded development contracts has been classified as costs of revenue (rather than as SG&A expenses). Additionally, a portion of SG&A expenses was offset by cost sharing funding. Net SG&A expenses (exclusive of amounts classified as Costs of revenue and amounts offset by cost sharing funding) was \$16,313,000 in fiscal 2002 compared to \$14,215,000 in the prior year.

Our SG&A expenditures are summarized as follows:

	Year Endec	Year Ended March 31,		
	2002	2001		
SG&A expenses per Consolidated Statements of Operations	\$ 16,313,000	\$ 14,215,000		
SG&A expenditures on development contracts classified as				
Costs of revenue	1,659,000	1,821,000		
SG&A expenditures offset by cost sharing funding	292,000	127,000		
Pro forma SG&A expenses	\$ 18,264,000	\$ 16,163,000		

We present pro forma R&D and pro forma SG&A expenses, which are non-GAAP measures, because we believe this presentation provides useful information on our aggregate R&D and SG&A spending.

Non-operating expenses/Interest income

Interest income decreased to \$4,451,000 in fiscal 2002 from \$12,555,000 in fiscal 2001. This decrease in interest income reflects the lower cash balances available for investment as a result of cash being used to fund our operations and to purchase property, plant and equipment, as well as lower interest rates available on our investments. Other income (expense), net of \$117,000 in fiscal 2002 consists primarily of investment gains from long-term marketable securities.

Consolidated Quarterly Results of Operations

The following table summarizes our quarterly consolidated results of operations for the five quarters ended June 30, 2003. In the opinion of our management, these financial statements have been prepared on the same basis as the audited consolidated financial statements and include all adjustments, consisting only of normal recurring adjustments, necessary for a fair presentation of our operating results for such periods. The operating results for any quarter are not necessarily indicative of results to be expected for any future period.

Thusa Mantha Endad

	Three Months Ended				
	June 30, 2002	September 30, 2002	December 31, 2002	March 31, 2003	June 30, 2003
	(in thousands, except per share data)				
Statement of Operations Data			(unaudited)		
Revenues:					
Contract revenue	\$ 131	158	116	310	\$ 356
Product sales and prototype development contracts	2,729	4,322	2,635	10,619	7,400
Total revenues	2,860	4,480	2,751	10,929	7,756
Costs and expenses:					
Costs of revenue—contract revenue	128	210	93	253	335
Cost of revenue—product sales and prototype development contracts	4,231	5,870	5,946	15,471	8,273
Research and development	6,217	5,609	6,021	4,093	4,863
Selling, general and administrative	3,464	3,292	3,496	5,907	2,705
Impairment charge	_	_	_	39,231	_
Total costs and expenses	14,040	14,981	15,556	64,955	16,176
Operating loss	(11,180)	(10,501)	(12,805)	(54,026)	(8,420)
Interest income	371	255	193	50	35
Other income (expense), net	(20)	24	(3)	9	29
Net loss	\$ (10,829)	\$ (10,222)	\$ (12,615)	\$ (53,967)	\$ (8,356)
	\$ (10,025)	(10,222)	(12,013)	(55,567)	(0,000)
Net loss per common shares (basic and diluted)	\$ (0.53)	\$ (0.50)	\$ (0.60)	\$ (2.54)	\$ (0.39)
Weighted average number of common shares outstanding (basic and diluted)	20,535	20,571	21,000	21,222	21,344

Liquidity and Capital Resources

At June 30, 2003, we had cash, cash equivalents and long-term marketable securities of \$12,101,000 compared to \$20,049,000 at March 31, 2003. The principal uses of cash during the three months ended June 30, 2003 were \$6,964,000 for the funding of our operations and \$890,000 for the acquisition of equipment, primarily for our 2G wire process equipment.

We have potential funding commitments (excluding amounts included in accounts receivable) of approximately \$87,440,000 to be received after June 30, 2003 from government and commercial customers, compared to \$78,336,000 at March 31, 2003 and \$10,891,000 at June 30, 2002. However, these current funding commitments, including \$78,816,000 on U.S. government contracts, are subject to certain standard cancellation provisions. Additionally, several of our government contracts are being funded incrementally, and as such, are subject to the future authorization and appropriation of government funding on an annual basis. We have a history of successful performance under incrementally-funded contracts with the U.S. government.

Included in our current potential funding commitment amount is \$60,548,000 relating to the U.S. Navy 36.5 MW motor contract, which represents the total base program value (excluding certain potential performance-based incentive fees) of \$66,611,000, less the \$6,063,000 of revenue recognized for the program through June 30, 2003.

Of the current commitment amount of \$87,440,000 as of June 30, 2003, approximately 43% is billable to and potentially collectable from our customers within the next 12 months.

The possibility exists that we may pursue acquisition and joint venture opportunities in the future that may affect liquidity and capital resource requirements.

To date, inflation and foreign exchange have not had a material impact on our financial results.

We have generated operating losses since our inception in 1987 and expect to continue incurring losses until at least the end of fiscal 2005. Operating losses for the fiscal years ended March 31, 2003, 2002 and 2001 have contributed to net cash used by operating activities of \$39,604,957, \$26,456,387 and \$26,424,059, respectively, for these periods. For the three months ended June 30, 2003, net cash used by operating activities was \$6,964,107. Our average annual use of cash over this period is greater than our balance of cash, cash equivalents and long-term marketable securities at June 30, 2003 of \$12,101,885.

In July 2003, we implemented approximately \$5,000,000 of reductions in our operating and capital budgets for fiscal 2004, primarily through the elimination of 34 positions, including a reduction in force of 23 employees, or 8% of our workforce. Cuts were also made in controllable expenses and capital equipment purchase plans.

The cash savings from the aforementioned cost reduction actions combined with an increasing level of revenues for the remainder of the fiscal year are expected to lower our quarterly cash usage beginning in the second quarter of fiscal 2004. The revenue increase is supported by our receipt in March 2003 of the three-year 36.5 MW motor contract from the U.S. Navy as well as our selection in April 2003 by the DOE as the prime contractor for an HTS cable project with LIPA.

To supplement our anticipated cash needs for operations as well as our planned scale-up of pilot manufacturing for our 2G HTS wire, we have been examining a number of options for raising additional capital. Based on these efforts over the last year, in June 2003 we signed non-binding letters of intent with three groups of investors to provide up to \$50 million in debt financing. This proposed financing transaction also included equity-related components including \$10 million of subordinated notes that would be convertible into our common stock as well as warrants that would be issued to each of the prospective lenders. On August 25, 2003, we announced that we had decided not to pursue this proposed debt financing transaction and instead pursue a public offering of our common stock. TM Capital Corp. (TM Capital) provided financial advisory services to us in connection with the debt financing transaction that we decided not to pursue. TM Capital has since asserted a claim that we owe them certain cash and equity compensation upon the closing of this equity offering. For more information, please see "Legal Proceedings" on page 54.

In the event that the stock offering contemplated by this prospectus is not completed, we are confident that we could obtain conventional mortgage financing on our Devens, MA manufacturing facility that, combined with our available cash, cash equivalents and long-term marketable securities, would be sufficient to satisfy our anticipated cash requirements through at least June 30, 2004.

New Accounting Pronouncements

In January 2003, the FASB issued FASB Interpretation No. 46 (FIN 46), *Consolidation of Variable Interest Entities*. In general, a variable interest entity is a corporation, partnership, trust or any other legal structure used for business purposes that either (a) does not have equity investors with voting rights or (b) has equity investors that do not provide sufficient financial resources for the entity to support its activities. A variable interest entity often holds financial assets, including loans or receivables, real estate or other property. Variable interest entities have been commonly referred to as special-purpose entities or off-balance sheet structures. This Interpretation requires a variable interest entity to be consolidated by a company if that company is subject to a majority of the risk of loss

from the variable interest entity's activities or entitled to receive a majority of the entity's residual returns or both. We do not expect that this Interpretation will have a material impact on our financial position or results of operations.

In May 2003, the FASB issued SFAS No. 150, *Accounting for Certain Financial Instruments with Characteristics of both Liabilities and Equity*. This accounting standard establishes standards for classifying and measuring certain financial instruments with characteristics of both liabilities and equity. It requires that certain financial instruments that were previously classified as equity now be classified as a liability. This accounting standard is effective for financial instruments entered into or modified after May 31, 2003, and otherwise at the beginning of the first interim period beginning after June 15, 2003. We do not expect the adoption of SFAS No. 150 will have an impact on our financial position or results of operations.

BUSINESS

Overview

We are a leading electricity solutions company. We develop solutions and manufacture products to dramatically improve the cost, efficiency and reliability of systems that generate, deliver and use electric power. Our products include high temperature superconductor, or HTS, wire for electric power, transportation, medical and industrial processing applications; motors and generators based on our HTS wire for ship propulsion and industrial uses, as well as synchronous condensers for transmission and distribution grid reliability; and advanced power electronic and HTS systems that ensure the quality and reliability of electricity for residential, commercial and industrial end users. Our HTS wire carries direct current, or DC, without any loss of electrical power, resulting in high electrical efficiency. Our HTS wire also conducts more than 140 times the electrical current of copper wire of the same dimensions, which dramatically reduces the size and weight of electrical equipment made with our HTS wire and significantly increases the power throughput of power cables. Our current and planned products are sold or planned to be sold to electric utilities and transmission and distribution grid operators, electrical equipment manufacturers, industrial power users and shipbuilders that utilize electric motors for ship propulsion systems. Our technology and products are backed by an intellectual property portfolio that includes more than 420 patents and patent applications owned by us worldwide and more than 375 patents and patent applications licensed from others worldwide.

Our products, and those sold by others who incorporate our products, can:

- increase the reliability and power transfer capacity of the electricity transmission and distribution power grid;
- improve the quality of electric power delivered to manufacturing plants;
- · reduce the manufacturing and operating costs of primary electrical equipment, including motors and generators;
- reduce the size and weight of power cables, motors, generators, and other electric power equipment; and
- conserve energy resources used to produce electricity, such as oil, gas and coal, by more efficiently conducting and converting electricity into useful forms

We believe there will be significant market demand for our products because of the following factors:

- demand for electric power continues to grow on a global basis;
- the power grids in the U.S. and in many developed nations face severe constraints in adequately and safely delivering the amounts of power demanded by electric power users;
- · power reliability and power quality are increasingly important as economies transition to computerized and digitized systems;
- U.S. domestic policy is now addressing the need to upgrade the transmission and distribution power grid as part of an effective long-term national energy policy; and
- environmental threats from global industrialization and population growth continue to influence nations to encourage environmentally friendly power technologies.

We conduct our operations through three business units:

- AMSC Wires, a developer and manufacturer of HTS wire;
- SuperMachines, a designer and manufacturer of rotating machines based on our HTS wire, including electric motors, generators and synchronous condensers; and
- Power Electronic Systems, a designer and manufacturer of power electronic converters and integrated power electronic systems that increase power grid reliability and throughput and ensure high quality power for industrial manufacturing operations.

Superconductor Technology

A superconductor is a perfect conductor of electricity. It carries DC with 100 percent efficiency because no energy is dissipated by resistive heating. DC in a superconducting loop can flow undiminished forever. Superconductors can also conduct alternating current (AC) but with some slight loss of energy.

Superconductor materials lose all resistance to the flow of DC and nearly all resistance to the flow of AC when they are cooled below a critical temperature. The critical temperature is different for each superconductor material. Superconductor materials, including both HTS materials and low temperature superconductor (LTS) materials, need to be cooled to very low temperatures to act as superconductors. Wires made with HTS material typically operate at temperatures that are five to 20 times higher than the operating temperatures of LTS materials. The process of cooling LTS materials to their critical temperature is expensive and often difficult, which limits the commercial applications of LTS technology. Conversely, the lower cost of cooling HTS materials broadens the range of potential commercial superconductor applications.

A combination of three conditions must be met for a material to exhibit superconductor behavior:

- The material must be cooled below its critical temperature (T_c);
- The current passing through a cross-section of the material must be below a level known as the critical current density (*J_c*); and
- The magnetic field to which the material is exposed must be below a value known as the critical magnetic field (H_c).

Superconductor materials were initially discovered in 1911. Before 1986, no known superconductor had a critical temperature above 23 Kelvin. Zero Kelvin is the absolute zero of temperature and is the equivalent of minus 459 degrees Fahrenheit; 23 Kelvin is the equivalent of minus 418 degrees Fahrenheit.

In 1986, a breakthrough in superconductivity occurred when two scientists, Dr. K. Alex Müller and Dr. J. Georg Bednorz, at an IBM laboratory in Zurich, Switzerland, identified a ceramic oxide compound, an HTS material, which was shown to be superconductive at 36 degrees Kelvin (minus 395 degrees Fahrenheit). This discovery earned them the Nobel Prize for Physics in 1987, which is one of four Nobel Prizes awarded to date for work on superconductivity. A series of related ceramic oxide compounds that have higher critical temperatures have been subsequently discovered. This family of ceramic superconductors has come to be known as HTS materials. Some of these materials are being actively used throughout the world and by us for practical wire applications. A variety of organic materials have also been discovered, in a class called "fullerenes," with critical temperatures ranging between those for high temperature ceramic oxide superconductors and low temperature metallic superconductors. Because of the expense and complexity of synthesizing the fullerenes and also their limited performance in a magnetic field, these have generally not been actively considered for wire applications.

In early 2001, it was discovered that a well-known and widely available material, magnesium diboride (MgB_2), has a superconductor transition temperature at 40 Kelvin (minus 387 degrees Fahrenheit). The properties of MgB_2 are consistent with those of LTS materials. Because of its potential low cost and ease of synthesis, work has been initiated around the world to investigate the use of MgB_2 in wire applications. We initiated a program to investigate the commercial viability of MgB_2 and concluded that it would be very difficult for MgB_2 wire to compete against wires based on HTS or LTS materials. We have stopped development activities on MgB_2 but continue to monitor new developments and are poised to reestablish our program if the need arises.

Power Electronics Technology

Advances in power electronics technology are enabling new, more reliable and efficient use of electric devices and are providing a critical component fundamental to new integrated power solutions that improve the reliability and quality of power delivered to users. Today, our growing digital-based economy demands better

power reliability and quality for higher performance through faster power conversion devices and active grid management. Power conversion and active grid management are enabled by power electronic devices, which convert generated or transmitted electric power to the appropriate form for a particular electrical application. Common examples of power electronic conversion include: AC-DC converters used at the interface between AC power sources and a number of applications that use only DC power; DC-DC converters used to change the DC voltage of a source; and DC-AC converters, usually called inverters, used to convert DC power to AC power. DC is typically produced by batteries and fuel cells, while AC is typically produced by electric generators and used in homes and businesses.

Power electronic converters incorporate power semiconductor devices that switch, control and move large amounts of power faster and with far less disruption than the electromechanical switches that have historically been used. These power converters can be used in a variety of applications from motor drives, power supplies, voltage regulators, and wind turbines to fuel cells, microturbines and photovoltaics.

Ongoing advances in power electronics technology have spawned new, more reliable and efficient power semiconductor switching devices. We employ devices such as insulated gate bipolar transistors (IGBT) operating in the 300 to 6,000 volt range and at switching frequencies up to 24,000 hertz. We incorporate these into our proprietary, state-of-the-art power electronic converters, which together enable lower cost and more effective, integrated solutions for power reliability and quality. Rather than using discrete packaging, we integrate the IGBTs onto printed circuit boards made of isolative and conductive materials, which increases reliability and reduces manufacturing cost. These circuit boards form a critical building block in our more powerful and smaller power electronic converters. Other key attributes of our power converters are their inherent programmability, flexibility and scalability. Embedded controllers allow end users to customize power converters to meet precise application requirements and optimize the performance characteristics of the device.

Market Overview

Power Demand and Transmission Capacity

The Electric Power Research Institute (EPRI) has estimated that electricity as a percentage of total energy use in the U.S. was 25 percent in 1970, has recently reached 40 percent, and will increase to 50 percent by 2020. This large projected increase is being driven in part by growth in the use of computers, the Internet, telecommunications, and other consumer-based electronic products. Projected growth rates for electric power consumption by these newer technologies are far higher than for traditional uses of power, which have historically grown in proportion to the gross domestic product of the U.S. We believe this growth in power consumption, and the corresponding demand for more reliable and higher quality power to support digital applications, will create demand for many of our products.

We believe another key factor affecting the market for our products and technologies is the expected need to upgrade the U.S. transmission infrastructure. In May 2002, the U.S. Department of Energy (DOE) issued a National Transmission Grid Study (NTGS), which highlights the important role the power grid plays in our economy, specifically outlines the major bottlenecks in the nation's transmission system and makes recommendations for eliminating them. The report makes clear that if investment in the power grid does not begin now, the power grid will become considerably more congested, resulting in lower reliability and higher prices for electricity. We believe that the recommendations outlined in the NTGS report will be favorable to our efforts to commercialize our products and technologies. The report specifically calls for adopting new technologies including superconductors and power electronics to help alleviate transmission grid congestion.

In March 2003, the DOE, in collaboration with the Tennessee Valley Authority (TVA) and the Oak Ridge National Laboratory (ORNL) established the National Transmission Technology Research Center (NTTRC) in Oak Ridge, TN to provide a testing ground for new technologies and products that are designed to meet the needs identified in the NTGS, including those based on HTS materials and power electronics. The DOE, also in March

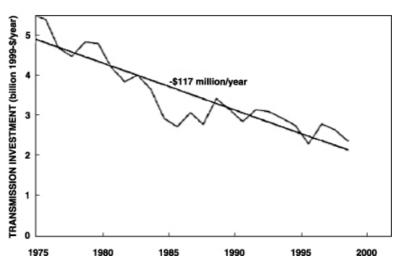
2003, established a new Office of Electric Transmission and Distribution (OETD), which is tasked with carrying out the recommendations of the NTGS. In April 2003, this office sponsored a National Electric System Vision Meeting in which approximately 60 industry, government and university leaders, including our representatives, gathered to further define the vision for the electric system in the U.S.

In July 2003, based on the input of the vision meeting, the OETD issued a report entitled *Grid 2030—A National Vision for Electricity's Second 100 Years* that reflects the DOE's expectation that HTS and power electronics technologies will play a significant role in upgrading the North American power grid. Also in July 2003, the OETD convened approximately 200 experts to start to create a technology roadmap to achieve the vision delineated in the *Grid 2030* report.

All of these recent actions by the U.S. government indicate the serious nature of the problems affecting the U.S. power grid, the need for significant new investment in the power grid, and the need for HTS technology and advanced power electronics as part of the solution. We believe that we are well positioned to participate in the anticipated increase in investment in the U.S. power grid.

The chart below illustrates the decline in investment in the U.S. power grid over the last several decades. This trend is the result of uncertainties with respect to the ownership and the return on investment in power grid assets caused by uncertainties in potential changes in power grid regulations and policies. We believe this decrease in investment in the power grid in the U.S., coupled with the increasing demand for more electric power, has contributed to pent-up demand for power grid solutions.

U.S. Transmission & Distribution Investments



Source: Transmission Planning for Restructuring the U.S. Electricity Industry, Edison Electric Institute, June 2001.

We expect that pent-up demand for power grid solutions will be favorable to sales of our current and planned products. In addition, we expect demand for our products and technologies to increase with changes now taking place in certain regulations and policies related to power grid operation and expansion of the power grid. We believe that the latter changes could stimulate investment in the grid just as deregulation of the telecommunications industry created rapid investment in optical fibers in the 1980s and in power generation equipment in the late 1990s.

On August 14, 2003, the largest power outage, or blackout, in U.S. history occurred. It affected approximately 50 million people across the northeastern U.S. and Canada and is estimated to have cost billions of dollars in lost productivity and commerce. While the root cause of the blackout is not yet known, industry experts had predicted that such blackouts would occur as a result of the increasing demand for electricity and the decreasing rate of investment in the power grid over the last 30 years. We believe that this blackout has created an intense public focus on solving power grid problems. We also believe that we are well positioned to address this business growth opportunity.

Power Reliability and Power Quality

The reliability of the power transmission network and the quality of power delivered to customers are becoming increasingly important in today's economy.

Power grid congestion caused by growing electrical demands on capacity-constrained power lines and cables, in addition to voltage instability and low voltage in the power grid, are causing significant reliability problems for the nation's growing digital-based economy.

Downtime due to power-related problems is becoming an increasing concern to many industries as the equipment used to manufacture products utilizes more and more power-sensitive digital components. Protection against power quality problems, such as voltage sags lasting two seconds or less, can provide significant economic value to large industrial users of power. Such momentary sags cause more than 90 percent of all plant shutdowns, which can last from hours to days and be very costly. In 1998, Sandia National Laboratories estimated that the annual cost to U.S. businesses of power disturbances is \$150 billion with \$114 billion or 76 percent resulting from voltage sags and other voltage regulation problems. EPRI estimates that the cost of power disruptions to the U.S. economy is at least \$120 billion per year, and growing by as much as 10 percent annually.

Power Reliability. "Power reliability" refers to the ability to deliver power where and when it is needed. Operators of transmission and distribution grids quantify reliability as the fraction of time the power grid is up and running, after subtracting time needed for planned maintenance. Power grid operators are increasingly confronting reliability issues arising from the capacity limitations of transmission and distribution lines (overhead) and cables (underground). Because lines and cables are made with either copper or aluminum wires, they heat up due to the electrical resistance of these metals. Pushing too much power through a line or cable will heat it up to its "thermal limit." At that point, more power flow through the line or cable will cause it to fail. Thus, as demand for power increases in the digital age, it is necessary to upgrade existing transmission and distribution corridors with more or higher capacity lines or cables.

Today, most transmission and distribution lines and cables are run at only 40 to 60 percent of their thermal limits. This is because individual lines and cables reach their "voltage stability limit" well below their thermal limit. Driving more power through a power grid when some of its lines and cables are operating above their voltage stability limit at peak demand times causes either low voltage in the power grid (a "brownout") or risk of sudden, uncontrollable voltage collapse (a "blackout"). The solution to power reliability problems lies in mitigating dynamic voltage stability problems and in augmenting transmission and distribution grid capacity.

The traditional way to increase power grid capacity and voltage stability is to install more overhead power lines. This allows for redundancy of power flow pathways and allows power grid operators to safely run systems closer to the thermal limits of the weakest links in the power grid. However, as a result of declining investment in the power grids in the U.S. during the last several decades, as well as rising public resistance to new overhead lines due to environmental, aesthetic and health concerns (which can result in permitting processes of five to 10 years or more), few new power lines are being built.

At the local distribution level, the theoretical solution to increasing electricity delivery capacity is to increase the number of copper or aluminum distribution lines and underground cables. However, this approach is

not generally practical in large metropolitan areas for two important reasons: (i) many existing underground conduits carrying power distribution cables are already filled to their physical capacity and cannot accommodate any additional cables; and (ii) adding new conduits requires securing new or expanded rights of way and digging up streets to lay new conduit pipe, tasks that are costly and impose significant disruptions.

We offer commercial solutions to these challenges today and are developing innovative solutions for the future. We sell integrated power electronic systems commercially and currently have 18 integrated power electronic systems at nine customer locations in the U.S. and Canada that provide voltage stabilization in transmission and distribution power grids. These transmission reliability systems enable power grids to operate closer to their thermal limits, which in many cases means the existing power grid can carry more power. Our HTS wire is expected to enable a new class of high capacity, environmentally benign and easy to install transmission and distribution cables that address power grid capacity issues by increasing the thermal limit of existing or new rights of way. We expect that our HTS wire will be utilized in a number of new HTS power cable demonstrations over the next two years. Our HTS dynamic synchronous condensers—AC rotating machines that generate or absorb real or reactive power to support and stabilize power grid voltage—are designed to increase power flow through existing transmission lines. In November 2003, we plan to install the first prototype in a transmission grid operated by TVA.

Power Quality. Distinct from the issue of power reliability is the problem of power quality. Power quality anomalies (most commonly voltage "sags," which are momentary drops in the voltage in power grids) are an expected part of normal power grid operations, such as reclosure operations used to clear electrical faults in power grids.

The electrical faults may be caused by a variety of factors, including lightning strikes, animals or tree limbs in contact with power lines and even what the industry refers to as "car / pole interactions." To a residential customer, a momentary power sag may be manifest as nothing more than a briefly flickering kitchen light. To a continuous process manufacturer, that same power quality problem may cause a costly interruption in microprocessor-controlled manufacturing lines. Because momentary sags are part of the normal operation of the power grid, they must be solved at the customer's site, which we achieve with our power electronics-based industrial power quality solutions.

We believe we are well positioned to participate in the expected increases in investment in power grid reliability solutions and in industrial power quality solutions over the next decade and beyond. We anticipate that our participation in this growing opportunity will be through sales of our existing power electronics-based solutions and in the future, through sales of our HTS dynamic synchronous condensers and our HTS wires for high-capacity power cables. Future applications could also include fault current limiters and transformers.

Power Electronic Converters

Driven in part by the trend toward a global digital economy, the complexity of switching power into useful forms is increasing. This, in conjunction with increasingly economical and efficient power converters, is driving the market for power conversion applications. Industry experts estimate that more than 20 percent of all power generated in the U.S. passes through power electronic converters at power levels exceeding 60 kilowatts (kW) and that this amount will increase with the introduction of new applications, including distributed and dispersed generation of power.

Electrical devices are becoming more "intelligent" as microprocessors and embedded controllers add new functionality to power converters. Key trends in power electronic converters designed for use in power infrastructure applications include greater modularity and standardization, programmability, and the demand for smaller units with higher power density, which is the amount of power handled per unit volume of the converter device. We are focusing our power converter product development activities on power levels of 60 to 1,000 kW because we believe this is the market segment in which our power conversion technology offers the greatest value to customers.

Based on our market analyses, we believe that the addressable market for our power converter product line, at power levels greater than 60 kW, is approximately \$1 billion per year. The addressable markets include motor drives, uninterruptible power supplies and other power quality systems, wind turbines, electric vehicles, power grid reliability solutions and distributed and dispersed generation devices, such as fuel cells and diesel generators.

Rotating Machines: Motors, Generators and Synchronous Condensers

We have developed large-scale, HTS rotating AC synchronous machines that have, to date, been demonstrated as motors. This same AC synchronous rotating machine platform can be used as a generator or as a dynamic synchronous condenser. We plan to develop and commercialize HTS motors, generators and synchronous condensers.

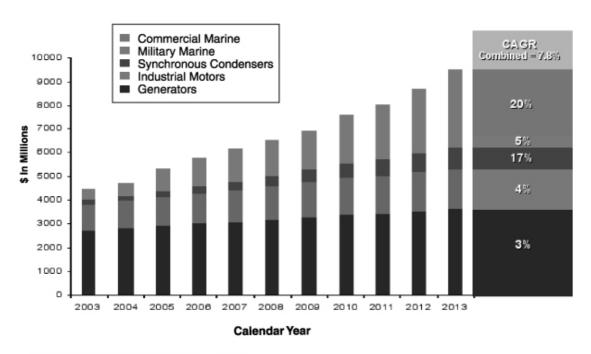
The market for large electric motors and generators is well developed, with strong competitors and intense price pressure. We estimate that the annual worldwide market for industrial motors, which we define as machines with ratings of 1,000 horsepower (hp) or higher, is approximately \$1 billion, and is expanding at a compound annual growth rate (CAGR) of 2 to 4 percent. We estimate that the annual worldwide market for utility-scale electrical generators, which we define as generators with power ratings over 100 mega-volt-amperes (MVA), is approximately \$1.6 billion per year, and the market for industrial generators (typically 20 to 100 MVA) is approximately \$0.4 billion. We estimate that the worldwide market for utility and industrial generators is growing at a CAGR of approximately 2 to 4 percent.

During the last 10 years, the commercial cruise ship industry has made a transition to electric propulsion systems in which electric motors are used to directly drive the ship's propeller. An electric generator powered by a gas turbine, or other prime mover, provides the electricity to run the motor. The first ship type to convert to an electric propulsion system was the cruise ship, with the conversion from steam to electric propulsion of the *Queen Elizabeth 2* in 1987. Today, virtually all commercial cruise ships are being built with electric propulsion systems. Similarly, many other types of commercial vessel, including product tankers, Ro-Ro (Roll-on Roll-off) and Ro-Pax (Roll-on Roll-off Passenger), liquefied natural gas carriers, cable layers, research ships and supply craft have been redesigned to incorporate the benefits electric propulsion systems provide over the older mechanical propulsion. The benefits HTS motors and generators provide to the marine propulsion market include smaller size, lighter weight, greater efficiency, and lower noise. These benefits translate into reduced fuel costs, better reaction time and increased cargo and passenger cabin space.

Naval ships around the world are converting to electric propulsion as well. In January 2000, the U.S. Navy declared it would transition to electric propulsion systems and in 2002 awarded a contract for the design of an advanced, electrically-propelled new generation of destroyer, the DD(X).

We estimate that the current market for electric motors and generators for ship propulsion systems is approximately \$450 million. Industry experts forecast that this market will grow at a CAGR of up to 20 percent over the next 10 years due to the accelerating transition to electric drives, which is already well underway today. The following chart shows anticipated growth rates in addressable markets for HTS rotating machines.

World Addressable Markets: HTS Rotating Machines



Sources: MSCL; Arthur D. Little, McCoy, TVA, ANB

HTS rotating machines, when operated as dynamic synchronous condensers (DSC) in power grid substations, are capable of generating or absorbing reactive power, which is measured in VARs (volt-amp reactive). In addition to continuous VAR support, an HTS DSC or SuperVAR $^{\text{IM}}$ machine can help stabilize power grids by providing a fast, reliable, low-cost response to transient and disruptive events. This is accomplished through the HTS machine's unique ability to provide an estimated six to eight times its rated capacity (overload) in response to transient events. SuperVAR $^{\text{IM}}$ machines also produce VARs on a continuous basis to 100 percent of their full rating (both leading and lagging) to increase grid transmission capacity.

Based on our own market analyses and those of TVA, one of the largest public utilities in the U.S., we expect the need for VARs in support of both steady-state and transient power grid operation to continue to rise as the demand for power increases. It is currently estimated that approximately 10,000 mega-VAR (MVAR) of additional support are needed today in the U.S. market, with an anticipated growth rate of 4 percent per year. The international market is expected to grow at more than double this rate. We believe HTS DSCs can supply a major fraction of this demand.

Large electric rotating machine production is labor intensive, requires a large fixed asset investment, and does not lend itself to mass production techniques. As a result, many manufacturers of large motors and generators are seeking opportunities to reduce manufacturing and investment costs to improve profitability. We believe size and weight reductions in large electric motors, generators, and SuperVARs resulting from the use of HTS technology will enable significant reductions in manufacturing costs. During the last two years, we have shifted our focus in the development of electric rotating machines to ship propulsion and DSC applications. We believe we are well positioned to be a leader in these rapidly growing markets.

Our Businesses

We are organized into three business units: AMSC Wires, SuperMachines and Power Electronic Systems.

Each business unit is run separately by a vice president and general manager, who reports to our Chief Executive Officer. Although these business units are run independently, we leverage common customer and technology opportunities across all of the business units. Each of our business units is engaged in the manufacture and sale of commercial or prototype products and in the development of technology and new products. Our Power Electronic Systems business unit has been selling commercial products since 1999. Our AMSC Wires business unit is selling commercial HTS wires that it produces at a full-scale commercial manufacturing plant we opened in December 2002. Our SuperMachines business unit is developing, assembling, and testing prototype motors and synchronous condensers.

A customer set common to all of these business units is power grid operators, and thus, much of our sales and marketing efforts are directed to this customer category. A significant part of our sales and marketing efforts is focused on the U.S., however, we are currently marketing our products and technologies around the world. Our channels to market include direct sales, agents and manufacturers' representatives.

To facilitate our traditional sales and marketing efforts, we have created the Advanced Grid Solutions business development team, comprised of seasoned veterans who have worked in all aspects of power generation, transmission, government regulation and policies, cryogenic systems and cable technology. Also participating in the business development team are four transmission planners with well over 70 years of transmission planning experience and a broad depth of knowledge of the design and structure of transmission and distribution grids. These transmission planning experts use sophisticated software programs to perform power flow and stability analyses on power grids to help determine the best solutions to increase reliability and capacity. The Advanced Grid Solutions business development team is currently working with electric utilities and industrial users of power to create solutions that utilize our current or planned products.

AMSC Wires Business

The AMSC Wires business unit is responsible for the design, development and manufacture of HTS wires. It sells wire to original equipment manufacturers (OEMs) that incorporate HTS wire into value-added products.

Our commercial wire product is a multi-filamentary composite HTS wire, typically called "first generation" or "1G" wire, which can carry more than 140 times the power of copper wires of the same dimensions. Currently, the AMSC Wires business unit is selling 1G HTS wire primarily to OEM manufacturers that incorporate the wire into prototype power cables, motors, generators and magnet applications for sale to the utility, transportation, ship building and industrial processing markets. Our SuperMachines business unit is an AMSC Wires customer. We also sell wire to customers that are in early stages of research and development. These customers use the wire in products such as power transformers, fault current limiters and electromagnet applications in the medical industry and other fields.

AMSC Wire Production Techniques. We produce our commercial 1G HTS wire with deformation processing, which is analogous to the techniques used in the existing metal wire industry. In this approach, a silver alloy tube is packed with an oxide precursor powder and sealed. The tube is then deformed into a wire shape by a variety of deformation processing techniques such as wire-drawing and rolling. Finally, the wire is heat-treated to transform the precursor powder inside the wire into a high temperature superconductor. The resulting composite structure consists of many fine superconductor filaments embedded in a silver matrix. The filaments of HTS material, which are typically one-sixth the thickness of a human hair, extend through the entire length of the wire. The composite structure is the subject of a patent owned by the Massachusetts Institute of Technology (MIT), based on an invention by Dr. Gregory Yurek, our Chairman of the Board, President, Chief Executive Officer, co-founder, and a former professor at MIT, and co-founder Dr. John Vander Sande, a professor at MIT, and a member of the Board of Directors. This patent is licensed to us on an exclusive basis until its expiration date in 2010.

We have received additional patents based on the 1G HTS wire structure and processes related thereto. As of June 30, 2003, we have approximately 153 patents and patents pending worldwide related to 1G HTS wire technology. As of June 30, 2003, we also have licenses to approximately 247 worldwide patents and patents pending owned by others for 1G HTS wire technology. We believe we have a very strong intellectual property position in the area of 1G HTS wire.

Over the past year we have made significant progress in expanding our 1G HTS wire manufacturing capacity to meet growing customer demand for HTS wire. In December 2002, we produced our first saleable wire in a new 355,000-square-foot HTS wire manufacturing facility located in Devens, MA. Operations and engineering for the AMSC Wires business unit has relocated to this facility and production for customer orders is now completed there as well. Current production capacity is 900 km/year. The facility has been designed to expand the production capacity on a "just-in-time" basis as product demand increases. Costs for the first expansion to 1,500 km/year will be about \$350,000, which will be implemented in line with customer demand.

We believe that the Devens, MA manufacturing facility will provide us with a competitive advantage as the market for HTS wire continues to grow over the next several years. The facility, at full capacity, is capable of producing 20,000 kilometers (approximately 12,000 miles) of 1G HTS wire annually. We estimate that the additional cost to expand from our current capacity to 20,000 kilometers per year will be approximately \$30 million. However, we do not anticipate expanding to full capacity for 1G HTS wire because we now believe we will transition our HTS wire manufacturing operation in our Devens, MA manufacturing facility over the next three to four years to an inherently lower cost wire manufacturing methodology, as discussed later in this section.

We have been successful in developing and producing HTS wire with performance levels sufficient to meet the technical needs for applications such as power cables, utility generators, shipboard motors and several electromagnet applications. While we believe our HTS wire will meet the commercial needs for these applications, there can be no assurance that we will achieve this goal or, if we do achieve it, that the market will adopt these new products.

In the past few years, we have made significant progress in improving the price-performance ratio of our HTS wire. We believe that our wire is the standard for the industry based on both the price and the performance of our HTS wire. The price-performance ratio is obtained by dividing the price-per-meter (\$/m) we charge customers by the amount of kilo Amperes (kA) this wire can carry.

The key factor in driving down the price-performance ratio of our 1G HTS wire in the next few years is our ability to leverage our HTS wire manufacturing plant and lower product costs through the economics of volume manufacturing, design improvements, factory automation and enhanced productivity. We have anticipated that manufacturing process improvements, developed in our 1G HTS wire pilot operations and incorporated in our commercial plant, would also create improvements in the electrical performance of our HTS wire. In fact, wire produced in our new operation has higher performance characteristics than wire produced in our pilot operation. Its average performance (measured in Amperes) is also more than 50 percent higher than that of the wire manufactured by our closest competitors.

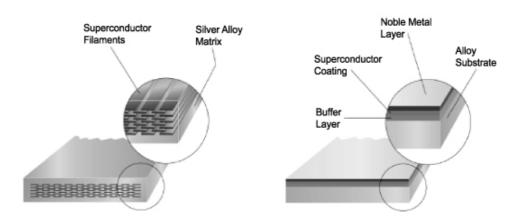
Continuous improvements in the electrical performance of our 1G HTS wires is an important factor in reducing the price-performance ratio of our HTS wire and in meeting customer specifications for high electrical performance. However, we must also continue to improve procedures in each of our 1G HTS wire manufacturing steps in order to increase our manufacturing yield. We estimate that manufacturing yield for 1G HTS wire from our new plant during its first year of operation will be in the range of 40 to 60 percent. We expect to achieve yields at this level during fiscal 2004 and to continue increasing yield as we refine our standard operating procedures and optimize performance of the new equipment and machinery.

The current selling price of 1G HTS wire varies according to customer specifications. For many customers, the price is typically \$20 per meter. The corresponding price-performance ratio is \$160/kAm using 125 Amperes (0.125 kA) as the typical performance of our commercial wire today. This represents a 20 percent improvement in our price-performance ratio over the past year.

We believe we can drive down the price-performance ratio of our 1G HTS wire to \$50/kAm through further manufacturing cost reductions and additional improvements in electrical performance. A price-performance ratio of \$50/kAm is more than sufficient to meet the commercial and technical requirements of ship propulsion motors and generators, utility generators, power cables in metropolitan-area applications and other superconductor electromagnet applications.

Our strategy for future wire cost reductions has changed over the last year due to significant success in the development of our coated conductor composite HTS wire, also called "second generation" or "2G" wire. Our 2G HTS wire has a different architecture from that of our 1G HTS wire, as shown in the figure below. Our 2G HTS wire promises to duplicate or exceed the performance characteristics of our existing wire at a two to five times lower price-performance ratio. Importantly, this 2G HTS wire will be a form, fit, and function replacement for our 1G HTS wire, assuring that current and potential AMSC Wires customers can benefit from continued cost reductions without the need to re-tool their production equipment from 1G HTS wire designs. We believe that we will ultimately provide our 2G HTS wire at a price-performance ratio superior to that of copper wire, which typically has a price-performance ratio of \$15/kAm to \$25/kAm. However, because of the time required to scale-up and establish 2G HTS wire manufacturing, we expect that our primary HTS wire product over the next three to four years will remain 1G multi-filamentary composite HTS wire. Our plan is to raise additional capital in order to build a pilot plant for 2G HTS wire in our Devens, MA manufacturing facility, as originally planned. This will take about two years to accomplish after completing further technology verifications. After successful implementation of the pilot plant, we expect to expand the pilot operation into a full manufacturing operation at a rate of expansion dictated by customer demand. We estimate that the 2G HTS wire manufacturing capacity at the Devens, MA manufacturing facility at about 65,000 km per year, based on our current 2G HTS wire manufacturing methodology, and assuming the entire facility is converted to 2G HTS wire manufacturing.

HTS Wire Architectures



Multi-Filamentary Composite (AMSC first generation, in production)

Coated Conductor Composite (AMSC second generation, under development)

We have invested seven years and more than \$48 million in the development of a 2G HTS wire manufacturing methodology that we believe will allow us to achieve a price-performance ratio equal to or lower than that of copper. We believe we have accomplished the initial portion of our 2G HTS wire development goals. Although some of the technical goals we have achieved have also been met by other companies, we believe that our manufacturing process has significant economic advantages.

In July 2003, we announced that our 2G HTS wire exceeded performance expectations by over 50% in tests conducted by ORNL on a cable conductor made with 2G HTS wire. The cable conductor, the central conductive element in power cables, was fabricated by Ultera, a joint venture between Southwire Company and *nkt cables*, in collaboration with ORNL. The ORNL tests results confirmed the 1.25 meter long device as the world's first 2G HTS cable conductor to achieve a commercial performance level (*i.e.*, an AC level greater than 2,000 Amperes).

Key Markets for HTS Wires (Power Cables). We believe that an important application for our HTS wire is high-capacity power cables. Because of the high power capacity of HTS wire, HTS power cables have the potential to carry up to 10 times more power, depending on the design and operating characteristics of the cable, than copper-wire cables of the same dimensions. The performance levels and mechanical properties of our HTS wire are sufficient today to meet the technical requirements for cables that can alleviate congestion in power transmission systems.

There are several designs for HTS power cables that are being developed and tested by a number of cable manufacturers around the world. In all cases, the cryogenic coolant for the HTS wires in these cables is liquid nitrogen. Nitrogen, which comprises approximately 79 percent of the air we breathe, is an environmentally friendly, nonflammable material. When cooled by standard industrial refrigeration techniques, nitrogen gas turns into a relatively inexpensive liquid, which is used in many applications, from steel making to crushing of spices to cryogenic freezing of biological materials on farms.

HTS power cables must be thermally insulated from their surroundings to minimize the refrigeration expense associated with keeping the nitrogen in its liquid state, which, in turn, keeps the temperature of the HTS wire in the cable below its critical temperature. The cryogenic insulation, typically called a cryostat, is made in a variety of forms depending on the cable architecture. Cryostats of the type needed for HTS power cables have been manufactured for decades by companies such as Nexans and Vacuum Barrier Corporation. The kind of cryogenic refrigeration equipment needed for HTS power cables is typically made by companies such as Air Liquide, Air Products and Chemicals, Praxair and others. Further developments to improve the costs of both cryogenic refrigeration and cryostats are necessary to catalyze broad market adoption of HTS cables.

HTS cables can provide a variety of advantages over conventional copper cables. Most important are the power density and very low impedance (VLI) characteristics of several cable designs. These product features provide end user benefits in the following areas:

Infrastructure Siting and Permitting. Due largely to environmental and property value concerns, acquiring permits for overhead transmission lines has become a very difficult process that can take over a decade with no guarantee of success. Conventional underground copper transmission cables can be applied in some applications, but technical considerations limit widespread use. Co-axial HTS underground cables alleviate these concerns. With such HTS cables, fewer cables are needed to transmit the same amount of power, they have very low impedance, soil heating concerns are eliminated, and no stray electromagnetic fields (EMF) are produced.

Relieving Network Congestion. Co-axial HTS cables have VLI characteristics. Since electricity flows along the path of least impedance, these HTS cables can be used to change the flow dynamics of a transmission network. When properly placed, HTS cables can be used to draw power flow away from overtaxed conventional cables or overhead lines and expand the overall system capacity with minimal new infrastructure or disruption. As part of our marketing effort, we have developed a business development group called Advanced Grid Solutions, which has the transmission planning expertise to model individual utility systems and work with utility planning groups to determine how HTS cables can add value in their networks.

Controlling Power Flow. VLI HTS cables have another significant benefit. Because they have very low impedance, AC power flow through them can be controlled with conventional series reactors or phase shifters. This is becoming more important as the electrical industry becomes more deregulated and as interest in merchant cable

systems become more widespread. Historically, power flow has been controlled by converting AC power to DC power. This requires the use of inverters and rectifiers that are much more expensive than series reactors and phase shifters. Even if DC power is chosen, HTS cables may be the best choice. DC HTS circuits double the ampacity of similar sized AC HTS circuits and can provide up to 10 times the amperage of similar-sized conventional DC cables. In larger DC power applications the economics of HTS cables are superior to conventional DC circuits.

Reduced Construction Costs. For many years, urban retrofit projects have been recognized as an ideal application for HTS cables. In many urban areas the demand for power has outgrown the existing infrastructure. To solve this problem with conventional technology incurs the major disruption and large expense associated with digging up streets to install new conduit systems. Because HTS cables transmit significantly more power than conventional cables, in many cases it is possible to replace existing cables in existing conduits with HTS cables, and more than triple the available power without trenching or other disruptive construction activities. Even when some trenching is needed with HTS cables, the disruption and expense is much less since fewer cables are needed and multiple cables can be put in one trench without causing thermal concerns.

Voltage Reduction. The high amperage characteristics of HTS cables allow significant reductions in voltage without a reduction in total power transferred. This can result in significant savings in support infrastructure such as substations, terminations, splices, etc. In addition, the ability to transmit large amounts of power at lower voltages can often eliminate the need for locating substations in sensitive or expensive sites.

Lower Power Losses. HTS wire transmits DC power with zero resistive losses. This feature makes DC HTS circuits nearly perfect conductors. On a net loss basis (including energy consumed for refrigeration) DC HTS circuits and most AC HTS circuits consume less energy than conventional circuits.

In order for electric utilities and power grid operators to adopt HTS cables, they must first see the successful testing and operation of HTS cables in high voltage test facilities and in actual power grid installations. The first phase of HTS cable demonstrations began in 1996 and ended in the first half of 2003. The demonstration projects involved in the first phase were highly successful; only the Detroit Edison HTS cable project, which was run by Pirelli Energia e Sistemi (Pirelli), fell short of its goal when leaks developed in the cable's thermal insulation system (the cable cryostat). The list of projects in the first phase includes:

- Pirelli: 50m, 115kV, 2000 A, Pirelli test facility (1996-1999);
- Pirelli: 120m, 24 kV, 2400 A, Detroit substation (2001-2002);
- Sumitomo: 30m, 66 kV, 1000 A, TEPCO test facility (1996-1999);
- Sumitomo: 100m, 66 kV, 1000 A, TEPCO test facility (2001-2002);
- Southwire: 30m, 12.5 kV, 2600 A, Southwire manufacturing plant (2000-2003);
- NKT Cables: 30m, 30 kV, 2000A, Copenhagen substation (2001-2003); and
- Condumex: 5m, 2000 A, Condumex test facility (2001-2002).

Eight to 10 new HTS cable demonstrations are expected to be underway between now and 2005. These demonstrations will occur in the U.S., Europe, China, Korea, Japan and Mexico. In April 2003, we were selected by the DOE as prime contractor to install a 600 MW, 138 kilo-Volt (kV) HTS cable system in the power grid of LIPA. We selected Nexans as our subcontractor to manufacture the HTS cable, the cable cryostat and the cable terminations, and we selected Air Liquide to provide the cryogenic system design and the refrigeration equipment. The DOE will provide project financing and technical review. AMSC Wires will supply about 128 km of HTS wire to Nexans for this project. The cable system is being designed to become a permanent part of the LIPA power grid. This project is viewed by LIPA as the first phase of an HTS circuit that will provide power to much of Long Island. We view this project as a final precursor to commercial HTS cable sales. We are currently discussing commercial power cable applications with several potential end users in the U.S. and abroad. There can be, however, no assurance that operators of transmission and distribution grids will adopt HTS power cables after the demonstration phase is complete. To the extent that HTS cables are adopted for commercial applications, we believe our HTS wire will be competitive and that we will have a significant market for our HTS wires in power cable applications.

Key Markets for HTS Wire (Utility Generators). We believe another significant market for our HTS wire will be utility generators that produce 100 MVA or more of power. Benefits of using HTS wires in these generators include improved VAR control, longevity (HTS generator coils run "cold," so there are no thermal stresses), smaller size, weight and footprint, improved energy efficiency, and potentially lower costs. General Electric Power Systems (GEPS), a business of the General Electric Company, is currently developing a 100 MVA HTS electrical generator using our wire. We have been selected by GEPS as their primary wire supplier for utility generators. Over the last three years, we have supplied HTS wire to GEPS for test purposes.

The first HTS rotor for a 100 MVA generator is being developed by GEPS and is expected to undergo testing in 2004. We believe commercial HTS utility generators could be operational by 2005. According to estimates by GEPS, the performance and projected costs of our 1G HTS wire are sufficient to meet the technical and economic objectives of commercial HTS generators.

The four primary manufacturers of utility generators are GEPS, Alstom Power Conversion, Siemens-Westinghouse and Mitsubishi Electric Corporation. We are currently marketing our HTS wire to all of these generator manufacturers with the goal of becoming the primary wire supplier to each of them; however, we can make no assurances that these generator manufacturers will develop commercial HTS generators and, to the extent they are successful, that they will choose our HTS wire.

Key Markets for HTS Wire (Rotating Machines). Our SuperMachines business unit produces rotating HTS machines and is a customer for wire produced by the AMSC Wires business unit. AMSC Wires also sells its HTS wire to other manufacturers of rotating machines. SuperMachines is focused on electric motors and generators for marine propulsion and on synchronous condensers for power grid reliability. A review of the SuperMachines business unit's products and markets is provided later.

We believe the market for HTS wire for electric motors and generators will be large and we believe we are in a position to capture a significant share of this market; however, we cannot provide assurance that a market for HTS electric motors, generators and synchronous condensers will develop or, to the extent that it does, that our HTS wire will be purchased by the manufacturers of these machines.

Other HTS Wire Applications. Over the last several years we have sold our HTS wires to a number of OEMs and research and development organizations that are developing other applications for HTS wire. In March 2003 we received an order from Dupont for an HTS electromagnet for a commercial-scale industrial magnetic separator, which will use about 40 km of our HTS wire. This is a follow-on order to the electromagnet we delivered two years ago to Dupont for a prototype magnetic separator. That prototype exceeded Dupont's design goals in testing. Dupont expects to produce commercial magnetic separators after the successful operation of the electromagnet we are currently producing.

We have also sold HTS wire for transportation, military, medical and other applications. Some of these applications have significant near-term sales potential, while other applications, such as transformers and fault current limiters, are in the early development stage.

Some of these other applications have the potential to become important markets for our HTS wire, and we will continue to market our HTS wire to the developers of these and other new products. We cannot make any assurances, however, that these markets will develop, that they will become significant markets or that our HTS wire will be purchased for use in these markets.

Sales and Marketing for HTS Wire. We plan to sell wire to a broad OEM market, and we are aiming for a high market share, which we plan to protect by being the market leader in performance, cost, service and intellectual property. We are focusing our business and market development efforts on key OEMs that we believe are the market leaders. By establishing strong relationships with these market leaders we can foster more rapid market development and have a significant impact on industry standards. Most of our key OEMs are serviced by our direct sales force. However, in some areas we have found it advantageous to form sales alliances to establish ourselves in the market. For example, in the fall of 2001, we signed a multi-year distribution agreement with Kiswire Ltd., a leading Korean wire manufacturer, to distribute HTS wire in the Korean market.

As a result of our collaboration with Kiswire, we were chosen to be the supplier of 1G HTS wire for the Korean national superconductor program, which has led to sales and follow-on orders for our HTS wire. We have also made significant inroads into China, which has the world's second largest electric power generation capacity. In July 2003, we announced that we will ship 18 miles (approximately 30 kilometers) of our HTS wire to China for use in two electric power projects.

Our Advanced Grid Solutions (AGS) business development team, described earlier, is helping us build demand for HTS wire and further penetrate key markets. We are leveraging this team's experience in transmission planning by working with utilities to identify locations in their system where HTS solutions would add value to their power grids. We are also applying the team's project management experience to facilitate project concept development, close orders and implement projects.

Competition for HTS Wires. We face intense competition both from vendors of traditional wires, such as copper, and from competitors who are developing HTS wires. There are several companies around the world that are our competitors in the market for 1G HTS wire. They presently include Sumitomo Electric Industries (Japan), Furukawa Electric (Japan), European Advanced Superconductor, formerly part of Vacuumschmelze GmbH, and as of July 2003, a division of Bruker Biospin (Germany), Innova Superconductor Technology Co. Ltd. (China) and Trithor GmbH (a German start-up company).

In October 2002, we purchased the assets of a 1G HTS wire competitor, Nordic Superconductor Technologies A/S (NST), a subsidiary of Denmark's NKT Holding A/S (NKT), and a direct competitor in 1G HTS wire. The purchase was implemented as a stock transaction with NKT receiving 546,000 shares of our common stock. In return, we received all of the equipment, material, patents and engineering information from NST. NST was shut down and some of the material and equipment has been sold, which resulted in this transaction being essentially cash neutral for us. Other NST equipment has been incorporated into our manufacturing process or will be as we need to increase manufacturing capacity. In addition, the engineering knowledge and customer contacts we received from NST have been valuable in improving our HTS wire products, our manufacturing processes and our further penetration of the market for HTS wires.

We also face competition in 2G coated conductor composite HTS wires from a number of companies in the U.S. and abroad. These include Intermagnetics General Corporation and MetOx (U.S.), Sumitomo, Fujikura and Furukawa (Japan), and Theva, Bekaert and a potential spinout from the University of Germany in Germany. Impressive laboratory results have been achieved by some of our 2G HTS wire competitors. However, we believe that the processes we have adopted will prove to be the best processes to provide not only high performance wire, but also commercial quantities at the lowest cost.

Many of our competitors have substantially greater financial resources, research and development, manufacturing and marketing capabilities than we do. In addition, as HTS wire markets develop, other large industrial companies may enter these fields and compete with us.

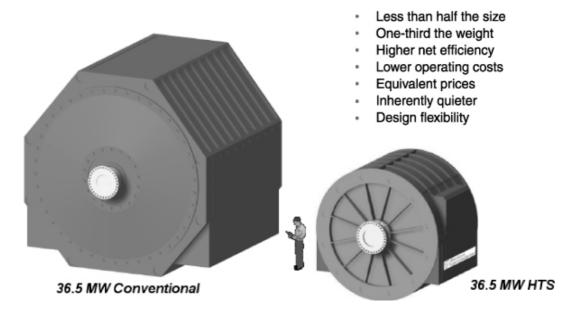
SuperMachines Business

Our SuperMachines business unit is responsible for the design, development, manufacturing, testing and commercialization of HTS electric motors with power ratings up to approximately 50,000 hp (37.5 MW) and generators with power ratings generally in the range of 20 to 100 MVA. This unit buys HTS wire from the AMSC Wires business unit and winds the wire into electromagnetic coils of various sizes and shapes, which are incorporated into the rotors of motors, generators and dynamic synchronous condensers, all of which are AC synchronous rotating machines. In such rotating machines, the rotor coils utilize DC, to which our HTS wire exhibits zero electrical resistance, a feature that typically cuts the electrical losses of AC synchronous rotating machines in half compared with copper wire-based machines.

The use of HTS wire in rotating machines provides us with significant competitive advantages by enabling dramatic reductions in size, weight and manufacturing costs relative to conventional machines. Because of the significant manufacturing cost reductions associated with the reduced size of our HTS rotating machines, we

expect the market price of our rotating machines to be equivalent to that of copper-based machines at the same power and torque rating. The advantages of HTS rotating machines in ship propulsion applications are summarized in the following figure:

HTS Ship Propulsion Motors



The HTS rotor coils in our superconductor rotating machines are cooled using commercially available mechanical refrigerators located near the machine, which cool the rotor using our patented techniques. We are also developing new refrigeration system technology that we believe could further reduce the cost of cryogenic cooling.

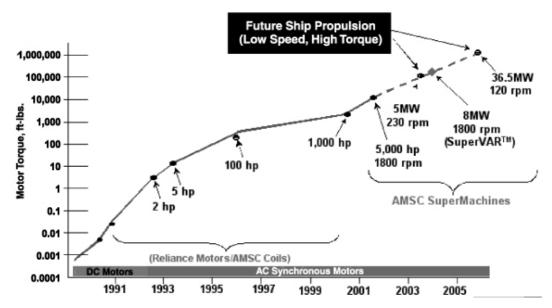
The cooling systems used for HTS motors and generators are closed loop, meaning that the cooling medium, typically a gas, circulates inside a closed system from the region of the HTS coils on the rotor, where the cooling medium picks up heat, to the cold head of the refrigerator, where the cooling medium releases heat and is chilled again. The cooling media we typically use for our rotating machines are either liquid neon or gaseous helium. In the case of our neon systems, the liquid neon absorbs heat by turning into a gas, which is condensed back to liquid at the cold head outside the rotating machine—much like an R12 cycle in home refrigerators. In the case of gaseous helium, no liquid phase is involved.

Our AC synchronous motors and generators have a higher net efficiency, including the losses associated with the cooling system, than conventional machines of the same power rating. This efficiency gain is particularly noteworthy when an HTS rotating machine is operated at part load, such as in marine propulsion applications when a ship is moving at slow speeds. The stator coils in our AC synchronous machines utilize copper windings, which are cooled either with air, oil or water, in a manner similar to that used for conventional motors and generators.

Our SuperMachines business unit is experienced in HTS rotating machine design, development and testing, and has built a significant portfolio of intellectual property, much of which is protected by more than 40 U.S. and 60 international patents and patents pending. We believe that we are well positioned to transform a 100-year-old

rotating machine industry with our innovative HTS technology. Our history of involvement in the development of HTS rotating machines is shown in the following figure:

AMSC's HTS Motor Development History



During the past year, we had the opportunity to incorporate our HTS rotating machine technology into a new application. The TVA proposed the use of our AC synchronous rotating machine technology platform as the basis for an HTS dynamic synchronous condenser that would enhance power grid stability by generating reactive power at critical locations in its power grid. In January 2003, TVA awarded SuperMachines a contract for the design, fabrication and delivery of a prototype and an order for the first five commercial units of an 8 to 10 MVAR HTS dynamic synchronous condenser, which we have named a SuperVAR $^{\text{TM}}$ machine. To demonstrate its operation, the prototype SuperVAR $^{\text{TM}}$ machine will be delivered in November 2003 and installed on the TVA power grid in Tennessee. Upon successful completion of prototype testing, SuperMachines will build five commercial units to be delivered to TVA beginning in 2005.

In February 2003, SuperMachines was awarded a contract by the U.S. Navy to design and manufacture a 36.5 MW, 120 rpm HTS marine propulsion motor for delivery in March 2006. This contract, worth approximately \$70 million including certain performance incentive fees, is the largest contract in our history and represents a major milestone in the development of HTS rotating machines in general, and of military and commercial ship propulsion motors, in particular. This contract represents the fifth in a series of U.S. Navy awards to SuperMachines since 1999 for the conceptual and preliminary design of HTS ship propulsion motors and the development of key components for such motors.

In addition to these two important contract awards, SuperMachines completed the design and assembly of a 5 MW, 230-rpm HTS marine propulsion motor for the U.S. Navy on schedule in February 2003. During March, the motor completed a series of standard factory acceptance tests including testing to full torque, full speed and 50 percent load. In addition, noise and vibration signature testing were completed. The motor met all design requirements during these tests and performed well in comparison to predicted values. The motor was delivered on schedule to the U.S. Navy in July 2003.

Our efforts to commercialize HTS rotating machines continue with these new contracts and with the completion of the 5 MW marine motor. Our focus in the SuperMachines Business will continue to be marine propulsion motors and synchronous condensers. Future activity may also include HTS generators as opportunities for development and commercial sales arise.

Manufacturing, Sales and Marketing for HTS Rotating Machines. Our SuperMachines business currently operates out of a 27,000-square-foot facility in Westborough, MA. Operations conducted here include machine design, coil development, manufacturing and testing, exciter development, assembly and testing, and motor assembly and testing. We outsource the manufacture of copper-based stators, which we use in our HTS motors, to conventional motor manufacturers. We also outsource other components that are used in our HTS motors that are not unique to HTS rotating machines. The manufacture of the HTS coils, refrigeration system and exciter are completed internally along with the rotor assembly. During the last year, we outsourced the stator design, assembly and test of the 5 MW, 230-rpm ship propulsion motor under contract by the U.S. Navy's Office of Naval Research to our subcontractor Alstom Power Conversion.

Our plan for future manufacturing, sales and marketing of HTS rotating machines is to form a business alliance with one or more motor manufacturers. We believe this approach will provide us with more effective and quicker paths to manufacture motors and generators, as well as access to established sales and distribution channels and experienced sales teams. We also believe this approach will accelerate market adoption of our new HTS rotating machines. We are currently working with Alstom, Northrop Grumman Marine Systems and Ideal Electric Holding Company (Ideal) as subcontractors for our rotating machine development and demonstration programs. We expect to expand these existing business alliances or to create new ones as we enter the commercial markets for HTS rotating machines over approximately the next two years.

Competition for HTS Rotating Machines. We face competition for our high-power HTS rotating machines from companies that manufacture traditional machines made with copper wires including: GE Industrial Systems, Siemens, Asea Brown Boveri Ltd. (ABB), Alstom, Ideal, Brush Industries, Inc. and Hitachi Ltd.

We also face competition from manufacturers of permanent magnet motors, which have been under development over the last decade. Permanent magnet motors are another technology being considered by the U.S. Navy for electric drives. Companies developing high-power permanent magnet motors include General Dynamics and DRS Technologies Inc. There are also at least two companies, Rockwell Automation and Siemens, that are developing HTS electric motors and who have demonstrated HTS motors over the last several years.

Many of our competitors have substantially greater financial resources, research and development, manufacturing and marketing capabilities than we do. In addition, as HTS rotating machines markets develop, other large industrial companies may enter these fields and compete with us.

Power Electronic Systems Business

Our Power Electronic Systems business unit designs, develops, assembles, tests and sells power electronic converters that rapidly switch, control, and modulate power. This business unit is responsible for product development, marketing and sales of our proprietary PowerModule™ power electronic converter to OEMs, which integrate this product into electric motor drives, distributed and dispersed generation devices, such as micro-turbines, fuel cells and wind turbines, and power quality solutions, such as battery and flywheel-based uninterruptible power supplies. We expect that our PowerModule power converters will encompass power ratings from 60 to 1,000 kW per PowerModule power converter.

Our PowerModules utilize a proprietary printed circuit board design that enables us to incorporate a microprocessor into the power converter and create programmable power converters. Programmability is important because individual PowerModules or integrated stacks of PowerModules can be programmed to meet

the needs of different customers to control and condition varying levels of power from tens of kilowatts to megawatts across a wide range of applications.

Flexibility, scalability and high power density are key PowerModule^{$^{\text{M}}$} power converter product features. We believe the PowerModule^{$^{\text{M}}$} power converter design will allow us to reduce the manufacturing costs of power electronic converters at power levels above 60 kW.

In addition to PowerModule^m power converter hardware, our Power Electronic Systems business unit is responsible for software development for the PowerModule m power converters, as well as for the software needed to integrate the PowerModule m power converters into final systems.

Our primary commercial PowerModule^{$^{\text{IM}}$} product today has a power rating of 250 kW. This product is known as the PM250^{$^{\text{IM}}$} and it is the power converter we currently use in our commercial distributed superconductor magnetic energy storage (D-SMES), dynamic VAR (D-VAR^{$^{\text{IM}}$}) and power quality industrial voltage restorer (PQ-IVR^{$^{\text{IM}}$}) product lines.

We have completed the development of our next generation of PowerModule^{$^{\text{M}}$} power converters, which we call the PowerModule $1000^{^{\text{M}}}$, or PM1000 $^{^{\text{M}}}$ power converter. The PM1000 power converter family features a scalable, modular and flexible design architecture. It is an intelligent and fully integrated power converter that has a compact package design and yields a very high power density of up to 130 Watts/cubic inch. Features of this design include:

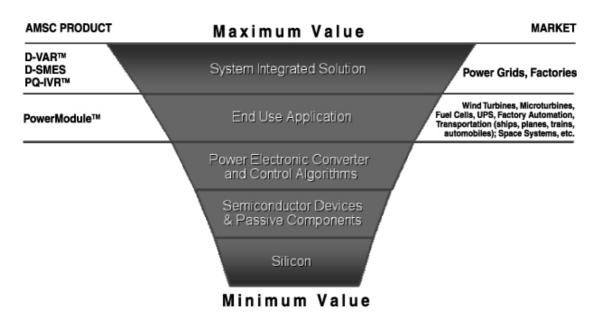
- state-of-the-art IGBT technology;
- · scalable design;
- · flexible architecture; and
- · high power density.

We have begun sales and marketing efforts on the PM1000™ power converter after successful testing of prototypes supported by a March 2002 development contract from the U.S. Navy's Office of Naval Research (ONR). As part of its Advanced Electric Power Systems initiative, ONR is developing architectures for Power Electronics Building Blocks (PEBB) for intelligent, reconfigurable systems. We expect to develop low and medium voltage converters based on the PowerModule technology for ship propulsion and other electrical components that will be required for the future all-electric Navy. Power converters are expected to be key components in the integrated power architecture operating, for example, between the shipboard generators and the propulsion motors.

In April 2003, we received our first PM1000 power converter order, from Calnetix, for the supply of the power electronics associated with a 2 MW generator application for the British Royal Navy. With our highly differentiable power electronic converter product, we believe we are well positioned to become a market leader for advanced power electronics for power conversion at 60 kW and higher.

The Power Electronic Systems business unit also develops, markets and sells products that provide customer benefits further up the power electronics value chain by offering a line of power quality and reliability solutions based on our PowerModule™ power converters, as shown in the following chart.

Power Electronic Systems Value Chain



Our power quality and reliability solutions are used in a variety of utility and industrial applications. The systems are based on our PowerModule™ power converters and may be integrated with a SMES device, which can store and inject large quantities of real power along with the reactive power from the PowerModules.™ Our commercial integrated power electronic systems include the following:

PQ-IVRTM

Our PQ-IVR™ systems are installed in transmission substations that bring power into industrial manufacturing sites. These systems protect manufacturing operations from the adverse effects of momentary voltage sags. PQ-IVR™ systems detect voltage drops on the power lines coming into manufacturing sites and instantly inject power into the lines to restore the voltage to the required range of operating voltages. A PQ-IVR™ may include a SMES device along with the integrated PowerModules™ if the particular customer site requires the injection of real power in addition to the reactive power generated by the PowerModules.™ Our transmission planning team works with industrial customers to determine the optimum configuration for each industrial site. Our PQ-IVR™ systems protect entire manufacturing operations that have electrical loads over 5 MW (as opposed to lower power point-of-use protection devices that must be installed at various sites within the manufacturing operation). We believe our PQ-IVR™ systems provide a cost-effective solution to the problem of voltage sags, which can cost manufacturers millions of dollars in downtime, damaged equipment and lost work-in-process. A major target customer for PQ-IVR™ systems are semiconductor manufacturers because they are well aware of the impact of voltage sags on productivity and the resulting high cost of downtime.

D-SMES

Distributed SMES (D-SMES) systems protect electric utilities by stabilizing voltage in power grids through the simultaneous injection of large amounts of reactive power from an array of PowerModules™ and real power from the superconducting magnet. This restores the voltage of the power grid to normal levels. D-SMES systems enable operators to increase large-scale power flow through existing transmission lines, significantly increasing power grid asset utilization. D-SMES systems are also a cost-effective and readily deployable solution. Given these factors and the current federal emphasis on increasing transmission capacity and reducing related regulatory hurdles, we expect demand for D-SMES systems by utilities and transmission companies to grow as investment in grid infrastructure increases and regulatory barriers fall.

D-VAR®

Our Dynamic VAR (D-VAR®) product offers a powerful yet cost-effective way of regulating and stabilizing voltage levels by injecting reactive power (VARs) into the power grid at precise locations where voltage problems can occur. A D-VAR® system is based on our proprietary PowerModule^{$^{\text{M}}$} power converters. The primary difference between the D-VAR® and D-SMES systems is that a D-VAR® system does not contain a SMES device. The decision of whether to incorporate a SMES device into a power grid reliability solution is dependent on site specific issues. This flexibility enables us to provide the most cost-effective solution for each application.

Transmission Planning Capabilities. Our Power Electronic Systems business unit has in-depth knowledge of and extensive experience in the design and structure of transmission and distribution grids. Its Transmission Planning Group uses sophisticated software programs to perform analyses of the effects of disturbances in power grids to determine grid reliability under normal and peak loading conditions. This group also analyzes the effects of the incorporation of standard technologies such as capacitors and static VAR compensators (SVCs) and advanced technologies such as HTS cables, D-SMES systems, D-VAR® systems and HTS synchronous condensers into power grids. They perform similar analyses to determine the optimum power quality solution for industrial manufacturing sites. Our Transmission Planning Group plays a significant role in the sales and marketing of our power electronic systems products and solutions.

Manufacturing, Sales and Marketing of Power Electronic Systems. Our Power Electronic Systems business unit operates out of facilities in New Berlin and Middleton, WI. In New Berlin, we design, develop and test our PowerModule™ power electronic converters in a state-of-the-art 50,000-square-foot facility. We outsource the manufacture of PowerModule™ power converters allowing us to focus on our core competency of design and final test of PowerModule™ systems. In our Middleton operation, we assemble and test components and PowerModule™ power converters for incorporation into our integrated power electronic systems such as D-SMES, D-VAR® and PQ-IVR™ systems. We made a decision to outsource the manufacture of the superconductor magnets allowing us to focus on our core competency of integrating components for our commercial power quality and reliability systems.

In April 2000, we entered into a co-marketing and sales alliance with GE Industrial Systems (GEIS), a business of the General Electric Corporation, to market and sell co-branded D-SMES systems. GEIS has been our exclusive channel to U.S. utilities for the last three years for D-SMES solutions. When we introduced the D-VAR® product in May 2002, GEIS also became our exclusive channel to U.S. utilities for this new product, which is also co-branded when sold to U.S. utilities. Our joint sales and marketing tactics include calls on customers using members of both our and the GEIS direct and regional sales teams. We believe the addition of the GEIS sales teams adds significant strength to our sales efforts. During fiscal 2003, we sold co-branded D-VAR® systems to PacifiCorp, BC Hydro, Northeast Utilities, Rayburn Country Electric and Illinois Power.

We also intend to jointly sell co-branded PQ-IVR $^{\text{\tiny{M}}}$ systems with GEIS to certain industrial customers. Although we have jointly called on industrial customers and have provided sales quotes to several potential industrial customers, we have not yet closed a joint order for a PQ-IVR $^{\text{\tiny{M}}}$ system. We believe this is due primarily

to the slow-down in the economy over the last several years, which has forced many industrial customers to defer purchases of capital equipment.

Under our co-marketing and sales agreement with GEIS, we sell integrated system to GEIS at a normal margin for the particular product and GEIS then sells the integrated system to the end customer typically with auxiliary equipment such as capacitor banks, transformers and switch gear.

In June 2003, we agreed to extend our co-marketing and sales alliance with GEIS for an additional three years under generally the same terms that were previously in place.

In September 2002 we signed a sales and marketing agreement with Singapore-based Bridex Technologies. This agreement provides our channel for marketing our integrated power electronic systems in the Asia/Pacific region.

Our sales of individual PowerModule^{∞} power converters are managed by our direct sales force in the U.S. and in Europe. We have sold and intend to sell both individual PowerModules^{∞} as well as integrated PowerModules^{∞} for applications such as motor drives, uninterruptible power supplies, wind turbines, and distributed generation applications.

Competition for Power Electronic Systems. We face competition from other companies selling power reliability products, such as SVC (Static Var Compensator) and STATCOM (Static Reactive Compensation) produced by ABB, Alstom, Siemens and Mitsubishi Electric Power Products, Inc., dynamic voltage restorers produced by companies such as S&C Electric Company and ABB, and flywheels and battery-based UPS systems offered by various companies around the world. We do not know of any companies currently developing or selling commercial SMES products; however, there are at least two organizations developing SMES products, a government-sponsored program in Japan and ACCEL Instruments GmbH in Germany.

We face competition from companies that are developing power electronic converters for use in applications that we expect to compete with our PowerModule™ products. These companies include Ecostar, Inverpower, SatCon, Semikron and Xantrex.

Many of our competitors have substantially greater financial resources, research and development, manufacturing and marketing capabilities than we do. In addition, as the power quality and reliability markets develop, other large industrial companies may enter these fields and compete with us.

Patents, Licenses and Trade Secrets

HTS Patent Background

Since the discovery of high temperature superconductors in 1986, the HTS industry has been characterized by rapid technical advances, which in turn have resulted in a large number of patents, including overlapping patents, relating to superconductivity being applied for and granted worldwide. As a result, the patent situation in the field of HTS technology and products is unusually complex.

An important part of our business strategy is to develop a strong patent position in all of our technology areas. Our patent portfolio comprises both patents we own and patents we license from others. We devote substantial resources to building a strong patent position and we believe that we have significantly strengthened our position in the past several years. As of June 30, 2003, we owned (either alone or jointly) more than 130 U.S. patents and had 57 U.S. patent applications (jointly or solely owned) on file. We also hold licenses from third parties covering over 120 issued U.S. patents and 33 U.S. patent applications. Together with the international counterparts of each of these patents, patent applications and licenses, we own more than 420 patents and patent applications worldwide, and have rights through exclusive and non-exclusive licenses to more than 375

additional patents and patent applications. We believe that our current patent position, together with our expected ability to obtain licenses from other parties to the extent necessary, will provide us with sufficient proprietary rights to develop and sell our products. However, for the reasons described below, there can be no assurance that this will be the case.

Despite the strength of our patent position, a number of U.S. and foreign patents and patent applications of third parties relate to our current products, to products we are developing, or to technology we are now using in the development or production of our products. We may need to acquire licenses to those patents, or to successfully contest the scope or validity of those patents, or to design around patented processes or applications.

If companies holding patents or patent applications that we need to license are competitors, we believe the strength of our patent portfolio will significantly improve our ability to enter into license or cross-license arrangements with these companies. In July 2003, we executed a cross license agreement with Sumitomo Electric Industries under which we licensed to each other North American and European patents related to 1G HTS wires, electromagnetic coils, electromagnets and current lead devices. However, there can be no assurance that we will be able to obtain all necessary licenses from competitors on commercially reasonable terms, or at all.

We may be required to obtain licenses to some patents and patent applications held by companies or other institutions, such as national laboratories or universities, not directly competing with us. Those organizations may not be interested in cross-licensing or, if willing to grant licenses, may charge unreasonable royalties. We have successfully obtained licenses from a number of such organizations, including Lucent Technologies, Superlink of New Zealand, ORNL, MIT, and Toshiba in Japan, with royalties we consider reasonable. Based on past experience, we expect that we will be able to obtain other necessary licenses on commercially reasonable terms. However, there can be no assurance that we will be able to do so.

Failure to obtain all necessary licenses upon reasonable terms could significantly reduce the scope of our business and have a materially adverse effect on our results of operations. We do not now know the likelihood of successfully contesting the scope or validity of patents held by others. In any event, we could incur substantial costs in challenging the patents of other companies. Moreover, the nature of HTS patents is such that third parties are likely to challenge some of our patents or patent applications, and we could incur substantial costs in defending the scope and validity of our own patents or patent applications whether or not a challenge is ultimately successful.

Choice of HTS Materials

At any given time, we will have a preference for using one or a few specific HTS materials in the production of our products. Any HTS material we use is likely to be covered by one or more patents or patent applications held by other parties.

We have obtained licenses to patents and patent applications covering some HTS materials, including an exclusive license from Superlink and non-exclusive licenses from Lucent Technologies and Toshiba. However, we may have to obtain additional licenses to HTS materials.

HTS Wire Processing and Wire Architecture

We are concentrating on two main methods for processing HTS materials into wire. One produces multi-filamentary composite wire and the other produces coated conductor composite wire. Our strategy is to obtain a proprietary position in each of these methodologies through a combination of patents, licenses and proprietary know-how. If alternative processes become more promising in the future, we will also seek to develop a proprietary position in these alternative processes.

We have filed a number of patent applications that are applicable to multi-filamentary and coated conductor composite wire architectures. Some of these applications have been issued as patents in the U.S. and abroad, while

others are pending. We have acquired an exclusive license from MIT and a non-exclusive license from ORNL to intellectual property relating to coated conductors, and a non-exclusive license from Lucent Technologies and Toshiba relating to the production of multi-filamentary composite wire. We have acquired certain intellectual property rights in the coated conductor area through our collaboration with EPRI.

We have an exclusive license from MIT under an issued U.S. patent that covers the architecture of multi-filamentary (1G) and coated conductor (2G) composite HTS wire, specifically the composite of HTS ceramics and noble metals such as silver. The scope of this patent was the subject of an action in the U.S. District Court of Massachusetts. In September 2002, the court ruled in our favor. We also filed for patents on laminate structures for this wire and on new architectures for coated conductor wire.

A number of other companies have also filed patent applications, and in some instances these have become issued patents, on various aspects of wire processing and wire architecture. To the extent that any of these issued or pending patents might cover the wire processing methodologies or wire architectures we use, we may be required to obtain licenses under those patents; however, there is no assurance that we will be able to do so.

HTS Component and Subsystem Fabrication Patents; HTS Application Patents

We have received several patents and filed a significant number of additional patent applications regarding:

- · the design and fabrication of electromagnetic coils and electromagnets;
- the integration of these products with an appropriate coolant or cryocooler;
- the application of these products to specific end uses; and
- · HTS motor, generator and synchronous condenser designs.

Since the HTS rotating machine field is relatively new, we believe we are building a particularly strong patent position in this area. A number of other companies have also filed, and in some instances have received, patents on various applications of HTS component and subsystem fabrication methods. If any existing or future patents cover any of these aspects of our operations, we may be required to obtain licenses under those patents.

Power Electronic Systems

We have received several patents and filed a significant number of additional patent applications on power quality and reliability systems, including the D-SMES concept. We have acquired a non-exclusive license from Argonne National Laboratory on a cryogenic connector for SMES applications. We believe we have a strong patent position in the SMES area, and have also filed a series of patents on our proprietary power electronic modules. We have licensed some of our patents specifically on SMES to third parties.

Trade Secrets

Some of the important technology used in our operations and products is not covered by any patent or patent application owned by or licensed to us. However, we take steps to maintain the confidentiality of this technology by requiring all employees and all consultants to sign confidentiality agreements and by limiting access to confidential information. However, no assurance can be given that these measures will prevent the unauthorized disclosure or use of that information. In addition, there is no assurance that others, including our competitors, will not independently develop the same or comparable technology that is one of our trade secrets.

Employees

As of July 31, 2003, we employed a total of 266 persons, 28 of whom have a Ph.D. in materials science, physics or related fields. None of our employees are represented by a labor union. Retaining our key employees is important for achieving our goals and we are committed to developing a working environment that motivates and rewards our employees. At the present time, we believe that we have good relations with our employees.

Properties

We operate out of two facilities in Westborough, MA with a combined total of approximately 129,000 square feet of space. The Two Technology Drive facility in Westborough is under a lease that expires on May 31, 2009. The 121 Flanders Road facility is under a lease that expires on September 30, 2005.

On December 7, 2001, we completed construction and took occupancy of a company-owned 355,000-square-foot HTS wire manufacturing facility located at the Devens Commerce Center in Devens, MA.

We also operate out of facilities located in Middleton and New Berlin, WI with a combined total of approximately 83,000 square feet of space. The Middleton, WI facility comprises approximately 33,000 square feet of space in a building with a lease that expires on December 31, 2004. The New Berlin, WI facility comprises approximately 50,000 square feet of space under a lease that expires on September 30, 2011.

We decided to outsource our future requirements for LTS magnets used in our SMES systems, allowing us to focus on our core competency of integrating components for our commercial power quality and reliability systems. As a result, we ceased operations in a second building in Middleton, WI comprising approximately 27,000 square feet in March 2002.

Legal Proceedings

On December 10, 2002, we executed an engagement letter with TM Capital to provide financial advisory services to us. TM Capital advised us on various financing alternatives, including the \$50 million secured debt financing transaction that we decided not to pursue on August 22, 2003. At such time, we also terminated our engagement with TM Capital. On September 12, 2003, representatives of TM Capital met with our management and asserted a claim that, upon the closing of this equity offering, we would owe TM Capital an amount equal to 5.5 percent of the proceeds of this offering and we would be obligated to issue to TM Capital warrants to purchase 5 percent of the aggregate number of shares of common stock that are issued in this offering. Although we do not believe that TM Capital is entitled to the fees that are asserted, we hope to resolve this matter amicably. However, there can be no assurance that we can resolve this matter amicably or, if litigation results, that we will be successful.

We are not involved in any legal proceedings other than routine litigation or related proceedings incidental to our business that we do not consider material.

MANAGEMENT

The following table lists our directors and executive officers and their ages as of August 31, 2003:

Name	Age	Position
	_	
Gregory J. Yurek	56	Chairman of the Board, Chief Executive Officer and President
Kevin M. Bisson	42	Senior Vice President and Chief Financial Officer
Ross S. Gibson	44	Vice President and Chief Administrative Officer
Alexis P. Malozemoff	59	Executive Vice President and Chief Technical Officer
Charles W. Mayer	57	Vice President and General Manager, SuperMachines Business Unit
David Paratore	35	Senior Vice President and General Manager, AMSC Wires Business Unit
Thomas M. Rosa	50	Vice President of Finance and Accounting
Charles W. Stankiewicz	44	Vice President and General Manager, Power Electronic Systems Business Unit
Albert J. Baciocco, Jr.	72	Director
Peter O. Crisp	71	Director
Richard Drouin	71	Director
Gérard Menjon	54	Director
Andrew G.C. Sage, II	77	Director
John B. Vander Sande	59	Director
Frank Borman	75	Director

Gregory J. Yurek co-founded American Superconductor in 1987 and has been president since March 1989, chief executive officer since December 1989 and chairman of the board of directors since October 1991. Dr. Yurek also served as vice president and chief technical officer from August 1988 until March 1989 and as chief operating officer from March 1989 until December 1989. Prior to joining American Superconductor, Dr. Yurek was a professor of Materials Science and Engineering at MIT for 12 years. Dr. Yurek has been a director of American Superconductor since 1987.

Kevin M. Bisson joined American Superconductor in May 2003 as senior vice president and chief financial officer. Prior to joining American Superconductor, Mr. Bisson was vice president, controller and treasurer for Axcelis Technologies, Inc., a semiconductor equipment manufacturing company, from 2000 to 2003. From 1989 to 2000, Mr. Bisson held several senior financial positions with Hamilton Sundstrand, Hamilton Standard and Carrier Corporation, all units of United Technologies Corporation, a multi-national conglomerate.

Ross S. Gibson joined American Superconductor in July 1997 as vice president, Human Resources. From December 2000 to March 2001, Mr. Gibson was vice president of Human Resources at Workscape, a human resource management software company. From March 2001 to June 2001, Mr. Gibson was an independent management consultant. In July 2001, Mr. Gibson returned to American Superconductor as vice president and chief administrative officer. He is responsible for the strategic direction of corporate human resources, corporate governance, corporate services and general administration. Previously, Mr. Gibson was vice president, Human Resources and Administration, chief administrative officer for Cambridge NeuroScience, Inc., a development stage biotechnology company. During his 18 years in human resources and services, he also held positions at Lifeline Systems, Lotus Development and General Motors.

Alexis P. Malozemoff joined American Superconductor as vice president, Research and Development in January 1991 and was elected our chief technical officer in January 1993 and senior vice president in May 1998. In May 2003, Dr. Malozemoff was appointed executive vice president in addition to retaining the position of chief technical officer. Prior to joining American Superconductor, Dr. Malozemoff spent 19 years at IBM in a variety of research and management positions, most recently as IBM's research coordinator for High Temperature Superconductivity.

Charles W. Mayer joined American Superconductor in February 2002 as director of programs and product management for the SuperMachines business unit. In June 2003, Mr. Mayer was appointed vice president and general manager of the SuperMachines business unit. From 1998 to 2001, Mr. Mayer was director of Nuclear Projects at Exelon, an energy services company. Prior to Exelon, Mr. Mayer completed a 28 year career in the U.S. Navy.

David Paratore joined American Superconductor in November 2000 as vice president, Strategic Business Development. From December 2000 to November 2001, Mr. Paratore ran the company's new Integrated Electronics business in Milwaukee, a business that was later integrated into AMSC's Power Electronic Systems business in March 2002. In November 2001, Mr. Paratore was appointed to position of vice president and general manager of the SuperMachines Business Unit. In June 2003, Mr. Paratore was appointed senior vice president and general manager, AMSC Wires Business Unit. In 2000, Mr. Paratore was an account executive for GROWTTH. Consulting where he provided operations, distribution and new product introduction consulting services to leading companies in the consumer product and industrial manufacturing industries. Prior to GROWTTH, Mr. Paratore held increasingly senior positions with Pratt & Whitney, a division of United Technologies Corp, and most recently, he was the general manager responsible for the startup of the V2500 aircraft engine overhaul facility.

Thomas M. Rosa joined American Superconductor in October 1992 as corporate controller and was elected our chief accounting officer and assistant secretary in July 1998. In May 2003, Mr. Rosa was appointed vice president of Finance and Accounting. Prior to joining American Superconductor, Mr. Rosa spent ten years in a variety of financial management positions at Prime Computer, Wang Laboratories, Lockheed Sanders and most recently, was the division controller at Prime Computer.

Charles W. Stankiewicz joined American Superconductor in July 1998 as general manager of our SMES Business Unit, based in Madison, Wisconsin. In March 2002, Mr. Stankiewicz was appointed to his current position as general manager of the Power Electronic Systems business unit. Prior to joining American Superconductor, Mr. Stankiewicz held senior positions for ten years at ABB, a Swiss industrial conglomerate. From 1980 to 1989, Mr. Stankiewicz was with Westinghouse Electric as a regional service manager and special sales representative for the power generation business, focused on major electric utilities.

Albert J. Baciocco, Jr. has been President of The Baciocco Group, Inc., a technical and management consulting practice in strategic planning, technology investment and implementation, since 1987. Preceding this, he served in the U.S. Navy for 34 years, principally within the nuclear submarine force and directing the Department of the Navy research and technology development enterprise, achieving the rank of Vice Admiral. Admiral Baciocco serves on several boards and committees of government, industry and academe. During the past 16 years, he has served as a director of several public corporations and currently serves as a director of several private companies. He is also a trustee of the South Carolina Research Authority, a director of the University of South Carolina Research Foundation and a director and Vice Chair of the Foundation for Research Development of the Medical University of South Carolina. Admiral Baciocco has been a director of the Company since April 1997.

Peter O. Crisp has been Vice Chairman of Rockefeller Financial Services, Inc. since December 1997. From 1969 to 1997, he was a General Partner of Venrock Associates, a venture capital firm based in New York. Mr. Crisp is also a director of Thermo Electron Corporation and United States Trust Company, as well as other private companies. Mr. Crisp has been a director of the Company since 1987.

Richard Drouin is counsel at McCarthy Tétrault, a Canadian law firm, since 2001 and was a partner from December 1995 to 2001. Mr. Drouin was the Chairman and Chief Executive Officer of Hydro-Quebec, a public electric utility based in Canada, from April 1988 to September 1995. Mr. Drouin is Chairman of the Board of Directors of Abitibi Consolidated, the world's largest newsprint manufacturer, and a director of Stelco Inc. and Nstein Technologies. He is also Chairman of the Board of Trustees of the North American Electric Reliability Council. Mr. Drouin has been a director of the Company since February 1996.

Gérard Menjon has been Executive Vice President, Development for Electricité de France (EDF), a French public electric utility, since March 2003. Mr. Menjon was an ERP project leader for EDF from February 2002 to March 2003, Executive Vice President and Head of the Research and Development Division of EDF from December 1994 to 2002 and was Senior Vice President, Business Development, of EDF from February 1992 to November 1994. Since May 2003, Mr. Menjon has also served as a director and Chairman of the Board of EDF Capital Investissement, S.A., a subsidiary of EDF. Mr. Menjon has been a director of the Company since April 1997.

Andrew G.C. Sage, II has been President of Sage Capital Corporation since 1974. Immediately prior to that time, he served as President of the investment banking firm of Lehman Brothers. Presently, Mr. Sage is Chairman of Robertson Ceco Corporation, a prefabricated metal buildings company, and a director of Tom's Foods, Inc. Throughout his career, Mr. Sage has served in board and executive positions for numerous public companies. Mr. Sage has been a director of the Company since April 1997.

John B. Vander Sande co-founded the Company. He has been a professor at MIT specializing in the microstructure of materials since 1971 and was Associate Dean and Acting Dean of Engineering at MIT from 1992 to 1999. He was the Executive Director of the University of Cambridge MIT Institute from 1999 to January 2003. Dr. Vander Sande has been a director of the Company since 1990.

Frank Borman has been President of Patlex Corporation (Patlex), a company engaged in enforcing and exploiting laser-related patents, since 1988. He also served as Chief Executive Officer and a director of Patlex from September 1995 until August 1996, as Chairman and Chief Executive Officer of Patlex from 1988 to December 1992, and as Chairman of AutoFinance Group, Inc. (AFG) from December 1992 to September 1995, during which period Patlex was a subsidiary of AFG. Mr. Borman served as Vice Chairman of the Board of Directors of Texas Air Corporation from 1986 to 1991. From 1969 to 1986, he served in various capacities for Eastern Airlines, including President, Chief Executive Officer and Chairman of the Board of Directors. Mr. Borman served in the United States Air Force from 1950 to 1970 and was commander of Apollo 8 in 1968. Mr. Borman has been a director of the Company since 1992. Mr. Borman is not standing for re-election at our 2003 Annual Meeting of Stockholders.

DESCRIPTION OF CAPITAL STOCK

Common Stock

Our authorized capital stock consists of 50,000,000 shares of common stock, \$.01 par value per share. Holders of our common stock are entitled to one vote for each share held on all matters submitted to a vote of stockholders and do not have cumulative voting rights. Accordingly, holders of a majority of the outstanding shares of our common stock entitled to vote in any election of directors may elect all of the directors standing for election. Holders of our common stock are entitled to receive ratably such dividends, if any, as may be declared by our Board of Directors out of funds legally available therefor. Upon our liquidation, dissolution or winding-up, holders of our common stock are entitled to receive ratably our net assets available for distribution after the payment of all our debts and other liabilities. Holders of our common stock have no preemptive, subscription, redemption or conversion rights.

Rights Plan

In October 1998, we adopted a Rights Plan. Under the Rights Plan, we distributed one common stock purchase right as a dividend on each outstanding share of our common stock. The rights will expire on October 30, 2008, unless the rights are redeemed or exchanged before that time. Each right entitles the holder to purchase one share of our common stock at an exercise price of \$60.00 per right, subject to adjustment.

The rights will be exercisable only if a person or group has acquired beneficial ownership of 15 percent or more of the outstanding shares of our common stock or commences a tender or exchange offer that would result in that person or group owning 15 percent or more of the outstanding shares of our common stock. If any person or group becomes the beneficial owner of 15 percent or more of the shares of our common stock, except in a tender or exchange offer for all shares at a fair price as determined by the outside members of our Board of Directors, each right not owned by the 15 percent stockholder will entitle its holder to purchase that number of shares of our common stock which equals the exercise price of the right divided by one-half of the market price of our common stock at the date of the occurrence of the event. In addition, if we are involved in a merger or other business combination transaction with another entity in which we are not the surviving corporation or in which our common stock is changed or converted, or if we sell or transfer 50 percent or more of our assets or earning power to another entity, each right will entitle its holder to purchase that number of shares of common stock of that other entity which equals the exercise price of the right divided by one-half of the market price of that common stock at the date of the occurrence of the event. We will generally be entitled to redeem the rights at \$.001 per right at any time until the tenth business day following public announcement that a 15 percent stock position has been acquired and in specified other circumstances.

The rights have certain anti-takeover effects. The rights may cause substantial dilution to a person or entity that attempts to acquire us on terms not approved by our Board of Directors, except under the terms of an offer conditioned on a substantial number of rights being acquired. The rights should not interfere with any merger or other business combination approved by our Board of Directors since we may redeem the rights at \$.001 per right.

Delaware Anti-Takeover Law

We are subject to the provisions of Section 203 of the General Corporation Law of Delaware. In general, Section 203 prohibits a publicly-held Delaware corporation from engaging in a "business combination" with an "interested stockholder" for a period of three years after the date of the transaction in which the person became an interested stockholder, unless the business combination is approved in a prescribed manner or unless the interested stockholder acquired at least 85 percent of the corporation's voting stock (excluding shares held by designated stockholders) in the transaction in which it became an interested stockholder. A "business combination" includes mergers, assets sales and other transactions resulting in a financial benefit to the interested stockholder. In general, an "interested stockholder" is a person who, together with affiliates and associates, owns, or within the previous three years did own, 15 percent or more of the corporation's voting stock.

Director and Officer Protection

Our certificate of incorporation and by-laws contain provisions which provide for the indemnification and limitation of liability of directors and officers. Our by-laws provide that, in general, we shall indemnify each of our directors and officers against liabilities incurred by reason of the fact that such person was a director or officer of American Superconductor if such director or officer acted in good faith and in a manner he reasonably believed to be in or not opposed to the best interests of American Superconductor. Our certificate of incorporation also provides that our directors may not be held personally liable to American Superconductor or our stockholders for monetary damages for a breach of fiduciary duty, except in specified circumstances involving wrongful acts, such as the breach of a director's duty of loyalty or acts of omission not in good faith or which involve intentional misconduct or a knowing violation of law. However, such limitation of liability would not apply to violations of the federal securities laws, nor does it limit the availability of nonmonetary relief in any action or proceeding against a director.

Transfer Agent

The transfer agent for our common stock is American Stock Transfer & Trust Company.

UNDERWRITING

We have entered into an underwriting agreement with the underwriters named below. Needham & Company, Inc., William Blair & Company, L.L.C., and RBC Dain Rauscher Inc. are acting as representatives of the underwriters. The underwriters' obligations are several, which means that each underwriter is required to purchase a specific number of shares, but is not responsible for the commitment of any other underwriter to purchase shares. Subject to the terms and conditions of the underwriting agreement, each underwriter has severally agreed to purchase from us the number of shares opposite its name below.

Underwriter	Number of Shares
Needham & Company, Inc.	
William Blair & Company, L.L.C.	
RBC Dain Rauscher Inc.	
Total	4,000,000

The representatives have advised us that the underwriters propose to offer the shares of common stock to the public at the public offering price per share set forth on the cover page of this prospectus. The underwriters may offer shares to securities dealers, who may include the underwriters, at that public offering price less a concession of up to \$ per share. The underwriters may allow, and those dealers may reallow, a concession to other securities dealers of up to \$ per share. After the offering to the public, the offering price and other selling terms may be changed by the representatives.

We have granted an option to the underwriters to purchase up to 600,000 additional shares of common stock at the public offering price per share, less the underwriting discounts and commissions, set forth on the cover page of this prospectus. This option is exercisable during the 30-day period after the date of this prospectus. The underwriters may exercise this option only to cover over-allotments made in connection with this offering. If this option is exercised, each of the underwriters will purchase approximately the same percentage of the additional shares as the number of shares of common stock to be purchased by that underwriter, as shown in the table above, bears to the total shown.

The underwriting discount is equal to the public offering price per share of common stock less the amount paid by the underwriters to us per share of common stock. The underwriting discount is % of the public offering price. The following table shows the per share and total underwriting discount to be paid to the underwriters by us. These amounts are shown assuming both no exercise and full exercise of the underwriters' option to purchase additional shares.

	101111	
Per Share	No Exercise	Full Exercise
<u></u>	<u> </u>	
\$	\$	\$

We estimate that the total expenses of the offering, excluding the underwriting discount and commissions, will be approximately \$

The underwriting agreement provides that we will indemnify the underwriters against certain liabilities that may be incurred in connection with this offering, including liabilities under the Securities Act, or to contribute payments that the underwriters may be required to make in respect thereof.

We have agreed not to offer, sell, contract to sell, grant options to purchase, or otherwise dispose of any shares of our common stock or securities exchangeable for or convertible into our common stock for a period of 90 days after the date of this prospectus without the prior consent of Needham & Company, Inc. This agreement does not apply to any existing employee benefit plans or upon conversion of outstanding securities. Our directors and executive officers have agreed not to, directly or indirectly, sell, hedge, or otherwise dispose of any shares of common stock, options to acquire shares of common stock, or securities exchangeable for or convertible into shares of common stock, for a period of 90 days after the date of this prospectus without the prior written consent of

Needham & Company, Inc. Needham & Company, Inc. may, in its sole discretion and at any time without notice, release all or any portion of the securities subject to these lock-up agreements.

In connection with this offering, the underwriters may engage in transactions that stabilize, maintain, or otherwise affect the price of our common stock. Specifically, the underwriters may over-allot in connection with this offering by selling more shares than are set forth on the cover page of this prospectus. This creates a short position in our common stock for their own account. The short position may be either a covered short position or a naked short position. In a covered short position, the number of shares over-allotted by the underwriters is not greater than the number of shares that they may purchase in the over-allotment option. In a naked short position, the number of shares involved is greater than the number of shares in the over-allotment option. To close out a short position or to stabilize the price of our common stock, the underwriters may bid for, and purchase, common stock in the open market. The underwriters may also elect to reduce any short position by exercising all or part of the over-allotment option. In determining the source of shares to close out the short position, the underwriters will consider, among other things, the price of shares available for purchase in the open market as compared to the price at which they may purchase shares through the over-allotment option. If the underwriters sell more shares than could be covered by the over-allotment option, a naked short position, the position can only be closed out by buying shares in the open market. A naked short position is more likely to be created if the underwriters are concerned that there could be downward pressure on the price of the shares in the open market after pricing that could adversely affect investors who purchase in the offering.

The underwriters may also impose a penalty bid. This occurs when a particular underwriter or dealer repays selling concessions allowed to it for distributing our common stock in this offering because the underwriters repurchase that stock in stabilizing or short covering transactions.

Finally, the underwriters may bid for, and purchase, shares of our common stock in market making transactions. These activities may stabilize or maintain the market price of our common stock at a price that is higher than the price that might otherwise exist in the absence of these activities. The underwriters are not required to engage in these activities, and may discontinue any of these activities at any time without notice. These transactions may be effected on the NASDAQ National Market or otherwise.

LEGAL MATTERS

The validity of the shares of common stock covered by this prospectus will be passed upon for us by Hale and Dorr LLP, Boston, MA. Certain legal matters will be passed upon for the underwriters by Choate, Hall & Stewart, Boston, MA.

EXPERTS

Our consolidated financial statements as of March 31, 2003 and March 31, 2002 and for each of the three years in the period ended March 31, 2003 included in this prospectus have been so included in reliance on the report of PricewaterhouseCoopers LLP, independent accountants, given on the authority of said firm as experts in auditing and accounting.

WHERE YOU CAN FIND MORE INFORMATION

We are subject to the informational requirements of the Securities Exchange Act of 1934 and file annual, quarterly and special reports, proxy statements and other documents with the SEC. You may read and copy any reports, proxy statements and other documents we file at the SEC's public reference room at 450 Fifth Street, N.W., Washington, D.C. 20549. Please call the SEC at 1-800-SEC-0330 for further information on the public reference rooms. You may also obtain copies of these reports, proxy statements and other documents at the SEC's website, the address of which is http://www.sec.gov.

We have filed a registration statement on Form S-3 and related exhibits with the SEC under the Securities Act of 1933. The registration statement contains additional information about us and the shares of common stock covered by this prospectus. You may inspect the registration statement and exhibits without charge and obtain copies from the SEC at the location above or from the SEC's web site.

INCORPORATION OF CERTAIN DOCUMENTS BY REFERENCE

We are incorporating by reference certain documents we file with the SEC, which means that we can disclose important information to you by referring you to those documents. The information in the documents incorporated by reference is considered to be part of this prospectus. Information in documents that we file with the SEC after the date of this prospectus will automatically update and supersede information in this prospectus. We incorporate by reference the documents listed below and any future filings we may make with the SEC under Section 13(a), 13(c), 14 or 15(d) of the Securities Exchange Act of 1934 after the date of this prospectus and prior to the termination of the offering of the shares of common stock covered hereby.

- Our Annual Report on Form 10-K for the fiscal year ended March 31, 2003, filed with the SEC on June 30, 2003, as amended by a Form 10-K/A filed with the SEC on July 29, 2003;
- · Our Quarterly Report on Form 10-Q for the quarterly period ended June 30, 2003, filed with the SEC on August 14, 2003; and
- The description of our common stock contained in our Registration Statement on Form 8-A filed with the SEC on March 5, 1991, as amended.

A statement contained in a document incorporated by reference into this prospectus shall be deemed to be modified or superceded for purposes of this prospectus to the extent that a statement contained in this prospectus, any prospectus supplement or in any other subsequently filed document which is also incorporated in this

prospectus modifies or replaces such statement. Any statements so modified or superceded shall not be deemed, except as so modified or superceded, to constitute a part of this prospectus.

You may request a free copy of any of the documents incorporated by reference into this prospectus by writing or telephoning us at the following address:

American Superconductor Corporation Two Technology Drive Westborough, MA 01581 (508) 836-4200

Notes to Unaudited Consolidated Financial Statements

AMERICAN SUPERCONDUCTOR CORPORATION INDEX TO CONSOLIDATED FINANCIAL STATEMENTS

Consolidated Financial Statements for the Fiscal Years Ended March 31, 2003, 2002 and 2001	
Report of Independent Accountants	F-2
Consolidated Balance Sheets as of March 31, 2003 and 2002	F-3
Consolidated Statements of Operations for the years ended March 31, 2003, 2002 and 2001	F-4
Consolidated Statements of Cash Flows for the years ended March 31, 2003, 2002 and 2001	F-5
Consolidated Statements of Comprehensive Loss for the years ended March 31, 2003, 2002 and 2001	F-6
Consolidated Statements of Stockholders' Equity for the years ended March 31, 2003, 2002 and 2001	F-7
Notes to Consolidated Financial Statements	F-8
Consolidated Financial Statements for the Three Months Ended June 30, 2003 and 2002	
<u>Unaudited Consolidated Balance Sheet as of June 30, 2003 and Consolidated Balance Sheet as of</u>	
March 31, 2003	F-27
<u>Unaudited Consolidated Statements of Operations for the three months ended June 30, 2003 and 2002</u>	F-28
Unaudited Consolidated Statements of Comprehensive Loss for the three months ended June 30, 2003	
<u>and 2002</u>	F-29
Unaudited Consolidated Statements of Cash Flows for the three months ended June 30, 2003 and 2002	F-30

F-31

REPORT OF INDEPENDENT ACCOUNTANTS

To the Board of Directors and Stockholders of American Superconductor Corporation:

In our opinion, the accompanying consolidated balance sheets and the related consolidated statements of operations, comprehensive loss, stockholders' equity and cash flows present fairly, in all material respects, the financial position of American Superconductor Corporation and its subsidiaries at March 31, 2003 and 2002, and the results of their operations and their cash flows for each of the three years in the period ended March 31, 2003 in conformity with accounting principles generally accepted in the United States of America. These financial statements are the responsibility of the Company's management; our responsibility is to express an opinion on these financial statements based on our audits. We conducted our audits of these statements in accordance with auditing standards generally accepted in the United States of America, which require that we plan and perform the audit to obtain reasonable assurance about whether the financial statements are free of material misstatement. An audit includes examining, on a test basis, evidence supporting the amounts and disclosures in the financial statements, assessing the accounting principles used and significant estimates made by management, and evaluating the overall financial statement presentation. We believe that our audits provide a reasonable basis for our opinion.

/s/ PricewaterhouseCoopers LLP

Boston, Massachusetts June 27, 2003

AMERICAN SUPERCONDUCTOR CORPORATION CONSOLIDATED BALANCE SHEETS

	Marc	March 31,	
	2003	2002	
ASSETS			
Current assets:	A 40 40 TEO	A DE 150 005	
Cash and cash equivalents	\$ 18,487,752	\$ 37,170,927	
Accounts receivable	5,446,007	7,583,505	
Inventory	5,117,786	13,212,831	
Prepaid expenses and other current assets	1,264,839	708,079	
Total current assets	30,316,384	58,675,342	
Property and equipment:			
Land	4,021,611	4,244,611	
Construction in progress—building and equipment	8,773,458	79,685,813	
Building	34,102,138	_	
Equipment	31,966,730	24,939,124	
Furniture and fixtures	4,167,345	3,833,016	
Leasehold improvements	6,246,497	6,226,267	
	89,277,779	118,928,831	
Less: accumulated depreciation	(28,241,982)	(21,209,230)	
Property and equipment, net	61,035,797	97,719,601	
Long-term marketable securities	1,561,120	31,028,683	
Long-term inventory	3,250,000	3,787,000	
Goodwill	1,107,735	1,107,735	
Other assets	4,707,603	5,476,563	
Onici assets			
Total assets	\$ 101,978,639	\$ 197,794,924	
LIABILITIES AND STOCKHOLDERS' EQUITY			
Current liabilities:			
Accounts payable and accrued expenses	\$ 9,773,874	\$ 20,784,931	
Deferred revenue	1,136,002	1,056,806	
Total current liabilities	10,909,876	21,841,737	
Long-term deferred revenue	3,250,000	3,787,000	
Commitments (Note 11)	, ,	, ,	
Stockholders' equity:			
Common stock, \$.01 par value			
Authorized shares—50,000,000; issued and outstanding			
21,293,772 and 20,497,514 at March 31, 2003 and 2002, respectively	212,938	204,975	
Additional paid-in capital	361,024,689	357,781,718	
Deferred compensation	(311,563)	(318,199)	
Deferred contract costs	(511,555)	(121,167)	
Accumulated other comprehensive income	2,407	95,641	
Accumulated deficit	(273,109,708)	(185,476,781)	
Total stockholders' equity	87,818,763	172,166,187	
Total liabilities and stockholders' equity	\$ 101,978,639	\$ 197,794,924	

AMERICAN SUPERCONDUCTOR CORPORATION CONSOLIDATED STATEMENTS OF OPERATIONS

Year ended March 31, 2003 2001 2002 Revenues: 715,109 2,111,460 3,185,537 Contract revenue Product sales and prototype development contracts 20,305,183 9,538,640 13,581,987 Total revenues 21,020,292 11,650,100 16,767,524 Costs and expenses: 684,341 2,100,789 3,135,440 Costs of revenue—contract revenue Costs of revenue—product sales and prototype development contracts 31,517,605 10,980,753 17,298,856 21,940,369 Research and development 27,814,044 22,832,357 Selling, general and administrative 16,158,585 16,313,306 14,214,542 Pirelli license costs 4,009,890 Restructuring charges 5,666,059 Impairment charge 39,230,877 Total costs and expenses 109,531,777 73,202,944 51,163,092 Operating loss (88,511,485)(61,552,844)(34,395,568)4,450,769 868,648 12,555,411 Interest income Other income, net 9,910 117,186 164,146 \$ (56,984,889) \$ (87,632,927) \$ (21,676,011) Net loss Net loss per common share Basic and diluted (4.21)(1.08)(2.79)Weighted average number of common shares outstanding Basic and diluted 20,830,846 20,409,233 20,127,348

AMERICAN SUPERCONDUCTOR CORPORATION CONSOLIDATED STATEMENTS OF CASH FLOWS

Year ended March 31, 2003 2002 2001 Cash flows from operating activities: \$ (56,984,889) Net loss \$ (87,632,927) \$ (21,676,011) Adjustments to reconcile net loss to net cash used by operations: Depreciation and amortization 8,102,136 5,509,043 4,098,904 Impairment charge 39,230,877 Allowance for doubtful accounts 2,624,010 727,028 Inventory write-down charges 3,421,100 3,464,275 Loss on disposal of PP&E, patents, and licenses 875,123 Restructuring charges (non-cash portion) 2,929,741 Pirelli license payment (non-cash portion) 1,720,500 Deferred compensation expense 14,777 106,067 106,067 Deferred warrant costs 174,457 268,470 354,495 Stock compensation expense 367,192 479,472 222,014 Changes in operating asset and liability accounts: Accounts receivable (486,512)4,947,670 (5,546,781)Inventory 5,360,285 (2,376,178)(8,580,998)Prepaid expenses and other current assets (532,114)(167,801)205,385 Accounts payable and accrued expenses (10,665,557)11,863,409 2,236,999 Deferred revenue—current and long-term (457,804)1,056,806 2,155,867 Net cash used by operating activities (39,604,957)(26,456,387)(26,424,059) Cash flows from investing activities: Purchase of property and equipment (7,799,235)(63,122,176)(35,897,926)Purchase of long-term marketable securities (770,000)30,119,683 39,452,114 21,526,392 Sale of long-term marketable securities Purchase of assets of Integrated Electronics, LLC (755,000)Net investment in sales-type lease 279,110 Increase in other assets (992,457)(3,173,100)(2,175,930)20,557,991 Net cash provided by/(used in) investing activities (26,843,162)(17,023,354)Cash flows from financing activities: Net proceeds from issuance of common stock 363,791 1,407,177 5,592,944 Net cash provided by financing activities 363,791 1,407,177 5,592,944 Net increase (decrease) in cash and cash equivalents (18,683,175)(51,892,372)(37,854,469)Cash and cash equivalents at beginning of year 37,170,927 89,063,299 126,917,768 Cash and cash equivalents at end of year \$ 18,487,752 \$ 37,170,927 \$ 89,063,299 Supplemental schedule of cash flow information: Noncash issuance of common stock \$ 727,469 \$ 585,539 1,406,206 Noncash purchase of NST Inventory \$ 149,340 \$ Noncash purchase of NST Property, Plant & Equipment 1,763,680 Noncash purchase of NST Patent assets 200,000 2,113,020 \$ \$ Noncash issuance of common stock—NKT Holding

AMERICAN SUPERCONDUCTOR CORPORATION CONSOLIDATED STATEMENTS OF COMPREHENSIVE LOSS

		Year ended March 31,		
	2003	2002	2001	
Net loss	\$ (87,632,927)	\$ (56,984,889)	\$ (21,676,011)	
Other comprehensive (loss)				
Foreign currency translation	24,646	7,007	(8,591)	
Unrealized gains (losses) on investments	(117,880)	(681,007)	950,747	
Other comprehensive income (loss)	(93,234)	(674,000)	942,156	
Comprehensive income (loss)	\$ (87,726,161)	\$ (57,658,889)	\$ (20,733,855)	

Stock compensation expense

Unrealized loss on investments Cumulative translation adjustment

Net loss

Balance at March 31, 2003

Amortization of deferred warrant costs

AMERICAN SUPERCONDUCTOR CORPORATION CONSOLIDATED STATEMENTS OF STOCKHOLDERS' EQUITY

Common Stock

81,377

21,293,772

814

\$ 212,938

Additional Total Stockholders Deferred Other Number Par Paid-in Deferred Comprehensive Accumulated Contract Value Capital Income (Loss) Deficit Equity of Shares Compensation Costs Balance at March 31, 2000 \$ 197,347 4,901 (172,515)\$ (106,815,881) \$ 240,944,100 19,734,714 348,903,034 (530,333)\$ (637,552) \$ Exercise of stock options 490,068 5,572,335 5,577,236 Purchase of IE 37,500 375 1,077,750 1,078,125 Exercise of stock warrants Amortization of deferred compensation 15,708 106,067 18,253 182 15,526 106,067 Stock compensation expense 10,061 101 221,913 222,014 301,205 Amortization of deferred warrant costs 354,495 950,747 53,290 Unrealized gain on investments 950,747 Cumulative translation adjustment (8,591) (8,591) (21,676,011) Net loss (21,676,011)Balance at March 31, 2001 \$ 355,843,848 769,641 20,290,596 \$ 202,906 (424, 266)\$ (336,347) \$ (128,491,892) \$ 227,563,890 75,166 96,720 708,748 696,710 Exercise of stock options 752 967 709,500 Issuance of common stock—ESPP
Amortization of deferred compensation 697,677 106,067 106,067 Stock compensation expense 35,032 350 479,122 479,472 Amortization of deferred warrant costs 215,180 268,470 53,290 Unrealized loss on investments (681,007) (681,007) 7,007 (56,984,889) Cumulative translation adjustment 7,007 Net loss (56,984,889)Balance at March 31, 2002 20,497,514 \$ 204,975 \$ 357,781,718 (318,199)\$ (121,167) 95,641 \$ (185,476,781) \$ 172,166,187 362,902 2,107,560 363,791 2,113,020 Issuance of common stock—ESPP 88,881 889 Purchase of NST Assets 546,000 5.460 345,000 Issuance of common stock to Pirelli 50,000 500 345,500 0 14,777 Deferred Compensation 30,000 300 7,841 (8,141)Amortization of deferred compensation 14,777

The accompanying notes are an integral part of the consolidated financial statements.

(311,563)

121,167

(117,880)

24,646

2,407

(87,632,927)

\$ (273,109,708)

367,192 174,457 (117,880)

(87,632,927)

\$ 87,818,763

366,378

53,290

\$ 361,024,689

AMERICAN SUPERCONDUCTOR CORPORATION NOTES TO CONSOLIDATED STATEMENTS

1. Nature of the Business and Operations

American Superconductor Corporation (the "Company"), which was formed on April 9, 1987, is a world leader in developing and manufacturing products using superconducting materials and power electronic converters for electric power applications. The focus of the Company's development and commercialization efforts is on electrical equipment for electric utilities, transmission grid operators, industrial and commercial users of electrical power, and commercial and military ships. For large-scale applications, the Company's development efforts are focused on high temperature superconductor ("HTS") wire for use in power transmission cables, motors, and generators. The Company is also developing and commercializing electric motors and generators based on its HTS wire. For power quality and reliability applications, the Company is focused on proprietary power electronic converters that rapidly switch, control and modulate power. The Company also designs, manufactures, and sells systems based on those power electronic converters for power quality and reliability solutions. The Company operates in three business segments—AMSC Wires, SuperMachines and Power Electronic Systems.

The Company has generated operating losses since its inception in 1987 and expects to continue incurring losses until at least the end of fiscal 2005. Operating losses for the fiscal years ended March 31, 2003, 2002 and 2001 have contributed to net cash used by operating activities of \$39.6 million, \$26.5 million and \$26.4 million, respectively, for these periods. This three-year history of operating cash usage is on average greater than the Company's balance of cash, cash equivalents and long-term marketable securities at March 31, 2003 of \$20.0 million. Furthermore, the Company anticipates that operating losses in the first quarter of fiscal 2004 ending June 30, 2003 will cause its balance of cash, cash equivalents and long-term marketable securities to decrease to between \$11 million and \$13 million.

To respond to the cash usage projected in the first fiscal quarter, the Company will be undertaking a series of cost reduction actions beginning in the second fiscal quarter. Some or all of these actions will encompass curtailing or discontinuing selected outside services, freezing new hiring, and headcount attrition. In addition, the Company plans to defer all but the most essential capital expenditures. The cash savings from the aforementioned cost reduction actions combined with an increasing level of revenues for the remainder of the fiscal year are expected to lower the Company's quarterly cash usage beginning in the second quarter of fiscal 2004.

To supplement the Company's anticipated cash needs from operations as well as to fund its investment in the second generation wire development program, the Company has been examining a number of options for raising additional capital. Based on these efforts over the last year, the Company, in June 2003, signed non-binding letters of intent with three groups of investors to provide up to \$50 million in financing. These letters of intent are subject to satisfactory due diligence by these investors, the completion of formal legal documentation and approval by the Company's shareholders. The \$50 million in financing is expected to be comprised of a five-year term loan of up to \$30 million to be provided by a corporate finance company and several institutional investors with these amounts secured by the Company's existing assets and those assets projected to be acquired, excluding accounts receivable and inventory. In addition, three institutional investors have also signed a non-binding letter of intent to provide \$10 million in the form of subordinated notes that are convertible into common stock of the Company. The Company has also signed a non-binding letter of intent with a commercial bank to provide up to \$10 million in the form of a working capital credit facility that is to be secured by the Company's accounts receivable and inventory.

Each of the investor groups will also be issued warrants to acquire shares of the Company's common stock. The conversion feature of the subordinated convertible notes combined with the warrants will trigger the NASDAQ requirement that the Company's shareholders approve this \$50 million financing transaction prior to its closing. Consequently, should the Company be able to close this transaction, the earliest this would occur

AMERICAN SUPERCONDUCTOR CORPORATION NOTES TO CONSOLIDATED STATEMENTS—(Continued)

would be the end of August 2003. While the Company believes it will be able to complete the \$50 million financing transaction, it can make no assurance that such funds will be available, or available under terms acceptable to it, or that the Company's shareholders will approve this financing transaction. In the event that this transaction cannot be completed, the Company is confident that it could obtain conventional mortgage financing on its Devens, MA manufacturing facility that, combined with its available cash, cash equivalents and long-term marketable securities, would be sufficient to satisfy the Company's anticipated cash requirements for its fiscal year ending March 31, 2004.

The Company currently derives a portion of its revenue from research and development contracts. The Company recorded contract revenue related to research and development contracts of \$715,109, \$2,111,460, and \$3,185,537 for the fiscal years ended March 31, 2003, 2002, and 2001, respectively. In addition, the Company recorded prototype development contract revenues on U.S. Navy contracts of \$8,220,348, \$6,036,591, and \$2,507,399, which are included under "Revenues—Product sales and prototype development contracts", for the fiscal years ended March 31, 2003, 2002, and 2001, respectively.

Costs of revenue include research and development and selling, general and administrative expenses that are incurred in the performance of these development contracts.

Research and development and Selling, general and administrative expenses included as Costs of revenue were as follows:

	For the years chucu March 51,		
	 2003	2002	2001
Research and development expenses	\$ 10,997,000	\$ 8,757,000	\$ 5,879,000
Selling, general and administrative expenses	\$ 1,482,000	\$ 1,659,000	\$ 1,821,000

2. Summary of Significant Accounting Policies

A summary of the Company's significant accounting policies follows:

The consolidated financial statements include the accounts of the Company and its wholly-owned subsidiaries. All significant intercompany balances are eliminated. Certain prior year amounts have been reclassified to be consistent with the current year presentation.

Cash Equivalents

The Company considers all highly liquid debt instruments with original maturities of three months or less to be cash equivalents. Cash equivalents consist of government obligations, repurchase agreements, money market accounts, and other debt instruments.

Accounts Receivable

Due to scheduled billing requirements specified under certain contracts, a portion of the Company's accounts receivable balance at March 31, 2003 and 2002 was unbilled. The Company expects most of the unbilled balance at March 31, 2003 to be billed by the first quarter of the fiscal year ending March 31, 2004. At March 31, 2003, the Company had three customers that represented approximately 48%, 15% and 10% of the total accounts receivable balance. At March 31, 2002, the Company had two customers that represented approximately 43% and 38% of the total accounts receivable balance.

AMERICAN SUPERCONDUCTOR CORPORATION NOTES TO CONSOLIDATED STATEMENTS—(Continued)

Long-term Marketable Securities

Long-term marketable securities, with original maturities of 12 months or more when purchased, consist primarily of U.S. Treasury Notes, U.S. government agency securities, corporate bonds and other debt securities, in accordance with Statement of Financial Accounting Standards ("SFAS") No. 115, "Accounting for Certain Investments in Debt and Equity Securities." The Company determines the appropriate classification of its marketable securities at the time of purchase and re-evaluates such classification as of each balance sheet date.

Inventories

Inventories are stated at the lower of cost (determined on a first-in first-out basis) or market.

Property and Equipment

The Company accounts for depreciation and amortization using the straight-line method to allocate the cost of property and equipment over their estimated useful lives as follows:

Asset classification	Estimated useful life	
Building	40 years	
Process upgrades to the building	10-40 years	
Machinery and equipment	5-10 years	
Furniture and fixtures	3 years	
Leasehold improvements	Remaining lease term	

Expenditures for maintenance and repairs are expensed as incurred. Upon retirement or other disposition of assets, the costs and related accumulated depreciation are eliminated from the accounts and the resulting gain or loss is reflected in income.

Depreciation expense was \$7,098,641, \$4,888,353, and \$3,768,518 for the fiscal years ended March 31, 2003, 2002, and 2001, respectively.

Acquisition of Assets

On October 31, 2002, the Company acquired fixed assets, inventory and patents from Nordic Superconductor Technologies A/S (NST), a subsidiary of NKT Holding A/S, in exchange for 546,000 shares of the Company's common stock valued at \$2,113,020. NKT Holding has agreed to hold these shares for at least two years. NST had developed and marketed HTS wire to customers in Europe, Asia, and North America. The Company did not assume any debt or other liabilities in the transaction. No NST employees were retained by the Company. The assets acquired were fixed assets valued at \$1,763,680, patents valued at \$200,000, and inventory valued at \$149,340.

Goodwill and Other Intangible Assets

The Company has intangibles assets consisting of goodwill, licenses and patents.

Effective April 1, 2001, the Company adopted the provisions of Statement of Financial Accounting Standards ("SFAS") No. 142, "Goodwill and Other Intangible Assets," which requires that ratable amortization of goodwill and certain intangibles be replaced with periodic tests of goodwill's impairment and that other intangibles be amortized over their useful lives unless these lives are determined to be indefinite. SFAS No. 142

AMERICAN SUPERCONDUCTOR CORPORATION NOTES TO CONSOLIDATED STATEMENTS—(Continued)

requires that goodwill be tested annually for impairment under a two-step process or whenever events or changes in circumstances suggest that the carrying value of an asset may not be recoverable. The Company amortizes licenses and patents using the straight-line method over a period up to 7 years.

The Company reviews its goodwill at least annually or when events or changes in circumstances indicate that the carrying amount of such assets may not be fully recoverable. If the carrying amount of the net tangible and intangible assets in a given reporting unit exceeds the reporting unit's fair value, a detailed impairment loss analysis would be performed to calculate the amount of impairment, if any, prescribed by Statement of Financial Accounting Standards ("SFAS") No. 142. Goodwill of \$1,107,735 at March 31, 2003 and 2002 represents the excess of the purchase price paid for the acquisition of substantially all of the assets of Integrated Electronics, LLC (IE) on June 1, 2000, over the fair value of IE's assets, less amortization. The IE transaction was accounted for under the purchase method of accounting. Goodwill was initially calculated to be \$1,329,282, and was amortized until the adoption of SFAS 142 on April 1, 2001.

Goodwill amortization expense was \$0 in the fiscal years ended March 31, 2003 and 2002, respectively, and \$221,547 in the fiscal year ended March 31, 2001. Accumulated goodwill amortization was \$221,547 at March 31, 2003 and 2002. Effective April 1, 2001, the Company adopted the provisions of SFAS No. 142, "Goodwill and Other Intangible Assets," and has ceased amortizing the goodwill recorded as a result of the acquisition of substantially all of the assets of IE on June 1, 2000.

The following table presents the impact SFAS No. 142 would have on the Company's net income had the standard been in effect for the year ended March 31, 2001. In fiscal 2001, the goodwill amortization was expensed through the Cost of revenue—product sales and prototype development contracts.

		Year ended March 31, 2001				
	As R	eported		AS 142 ustment	As A	Adjusted
Cost of revenue—product sales and prototype development						
contracts	\$ (10,	,980,753)	\$ 2	21,547	\$ (10	,759,206)
Net loss	(21	,676,011)	2	21,547	(21	,454,464)
Net loss per common share—basic and diluted	\$	(1.08)	\$	0.01	\$	(1.07)

Accounting for Impairment of Long-Lived Assets

The Company periodically evaluates its long-lived assets for potential impairment under SFAS No. 144, "Accounting for the Impairment or Disposal of Long-Lived Assets." The Company performs these evaluations whenever events or circumstances suggest that the carrying amount of an asset or group of assets is not recoverable. The Company's judgments regarding the existence of impairment indicators are based on market and operational performance. Indicators of potential impairment include:

- a significant change in the manner in which an asset is used;
- · a significant decrease in the market value of an asset;
- a significant adverse change in its business or the industry in which it is sold;
- a current period operating cash flow loss combined with a history of operating or cash flow losses or a projection or forecast that demonstrates
 continuing losses associated with the asset; and
- · significant advances in the Company's technologies that require changes in the manufacturing process.

AMERICAN SUPERCONDUCTOR CORPORATION NOTES TO CONSOLIDATED STATEMENTS—(Continued)

If the Company believes an indicator of potential impairment exists, it tests to determine whether impairment recognition criteria in SFAS No. 144 have been met. To analyze a potential impairment, the Company projects undiscounted future cash flows over the remaining life of the asset or the primary asset in the asset group. If these projected cash flows are less than the carrying amount, an impairment loss is recognized based on the fair value of the asset or asset group less any costs of disposition. Evaluating the impairment requires judgment by the Company's management to estimate future operating results and cash flows. If different estimates were used, the amount and timing of asset impairments could be affected. The Company charges impairments of the long-lived assets to operations if its evaluations indicate that the carrying values of these assets are not recoverable.

Revenue Recognition

For certain arrangements, such as contracts to perform research and development and prototype development contracts, the Company records revenues using the percentage of completion method, measured by the relationship of costs incurred to total estimated contract costs. The Company follows this method since reasonably dependable estimates of the revenue and costs applicable to various stages of a contract can be made. Since many contracts extend over a long period of time, revisions in cost and funding estimates during the progress of work have the effect of adjusting earnings applicable to performance in prior periods in the current period. Recognized revenues and profit or loss are subject to revisions as the contract progresses to completion. Revisions in profit or loss estimates are charged to income in the period in which the facts that give rise to the revision become known.

The Company recognizes revenue from product sales upon shipment, installation or acceptance, where applicable, provided persuasive evidence of an arrangement exists, delivery has occurred, the sales price is fixed or determinable and collectibility is reasonably assured, or for some programs, on the percentage of completion method of accounting. When other significant obligations remain after products are delivered, revenue is recognized only after such obligations (including buyback provisions) are fulfilled.

Research and Development Costs

Research and development costs are expensed as incurred.

Income Taxes

Deferred income taxes are recognized for the tax consequences in future years of differences between the tax bases of assets and liabilities and their financial reporting amounts at each fiscal year end based on enacted tax laws and statutory tax rates applicable to the periods in which the differences are expected to affect taxable income. Valuation allowances are established when necessary to reduce net deferred tax assets to the amount expected to be realized. No current or deferred income taxes have been provided because of the net operating losses incurred by the Company since its inception.

Stock-Based Compensation Plans and Pro Forma Stock-Based Compensation Expense

The Company applies Accounting Principles Board Opinion ("APB") No. 25, "Accounting for Stock Issued to Employees," and related interpretations in accounting for its stock-based compensation plan. Accordingly, no accounting recognition is given to stock options granted at fair market value until they are exercised. Upon exercise, net proceeds, including tax benefits realized, are credited to stockholders' equity.

In October 1995, the FASB issued SFAS No. 123, "Accounting for Stock-Based Compensation," which sets forth a fair-value-based method of recognizing stock-based compensation expense. As permitted by SFAS No. 123, the Company has elected to continue to apply APB No. 25 to account for its stock-based compensation plan.

AMERICAN SUPERCONDUCTOR CORPORATION NOTES TO CONSOLIDATED STATEMENTS—(Continued)

Had compensation cost for awards granted after 1994 under the Company's stock-based compensation plan been determined based on the fair value at the grant dates consistent with the method set forth under SFAS No. 123, the effect on certain financial information of the Company would have been as follows (in thousands):

	For the fiscal years ended March 31,		
	2003	2002	2001
Net loss (in thousands)	\$(87,633)	\$(56,985)	\$(21,676)
Add back restricted stock expense	14	106	106
Less: Stock compensation costs, net of tax, had all options been recorded at			
fair value per SFAS 123	(6,726)	(10,096)	(10,569)
Pro forma net loss	\$(94,345)	\$(66,975)	\$(32,139)
Net loss per share, as reported	\$ (4.21)	\$ (2.79)	\$ (1.08)
Net loss per share, pro forma	\$ (4.53)	\$ (3.28)	\$ (1.60)

The pro forma amounts include the effects of all activity under the Company's stock-based compensation plans since April 1, 1998. The fair value of each option grant is estimated on the date of grant using the Black-Scholes option pricing model with the following assumptions used for grants:

	2003	2002	2001
Dividend yield	None	None	None
Expected volatility	101%	87%	85%
Risk-free interest rate	4.0%	4.5%	5.7%
Expected life (years)	6.5	6.8	6.8
Weighted average fair value of options granted at fair market value during:			
2003			\$ 6.04
2002			\$10.35
2001			\$24.85

The above amounts may not be indicative of future expense because amounts are recognized over the vesting period and the Company expects it will have additional grants and related activity under these plans in the future.

Computation of Net Loss per Common Share

Basic earnings per share ("EPS") is computed by dividing net income available to common stockholders by the weighted-average number of common shares outstanding for the period. Diluted EPS is computed using the weighted average number of common and dilutive common equivalent shares outstanding during the period. Common equivalent shares include the effect of the exercise of stock options and warrants. For the years ended March 31, 2003, 2002, and 2001, common equivalent shares of 4,485,201, 2,537,279, and 2,523,769, respectively, were not included in the calculation of diluted EPS as they were considered antidilutive.

Foreign Currency Translation

The functional currency of the Company's foreign subsidiary is the local currency. The assets and liabilities of this operation are translated into U.S. dollars at the exchange rate in effect at the balance sheet date and

AMERICAN SUPERCONDUCTOR CORPORATION NOTES TO CONSOLIDATED STATEMENTS—(Continued)

income and expense items are translated at average rates for the period. Cumulative translation adjustments are excluded from net loss and shown as a separate component of stockholders' equity. Foreign currency transaction gains and losses are included in the net loss and have not been material to date.

Risks and Uncertainties

The preparation of financial statements in conformity with generally accepted accounting principles requires management to make estimates and assumptions that affect the reported amounts of assets and liabilities and disclosures of contingent assets and liabilities at the date of the financial statements and the reported amounts of revenues and expenses during the reporting period. Actual results could differ from those estimates and would impact future results of operations and cash flows.

The Company invests its cash and cash equivalents with high-credit, quality financial institutions and invests primarily in investment grade-marketable securities, including, but not limited to, government obligations, repurchase agreements, and money market funds.

The Company's accounts receivable are comprised of amounts owed by government agencies and commercial companies. The Company does not require collateral or other security to support customer receivables.

Several of the Company's government contracts are being funded on an incrementally-funded basis, and as such, are subject to the future availability and authorizations of government funding. The Company has a history of successful performance under incrementally-funded contracts with the U.S. government and it expects to continue to receive additional contract modifications in fiscal 2004 and beyond as incremental funding is authorized and appropriated by the government.

3. Long-term Marketable Securities

Long-term marketable securities at March 31, 2003 and 2002 consisted of U.S. government and government agency securities and corporate bonds.

	2003	2002
Aggregate cost	\$ 1,552,249	\$ 30,909,413
Fair value	1,561,120	31,028,683
Gross unrealized gain	\$ 8,871	\$ 119,270

The Company's long-term marketable securities are classified as available-for-sale securities and, accordingly, are recorded at amortized cost plus accrued interest which approximates fair value. The difference between cost and fair value is included in stockholders' equity. All of these securities mature in one to two years.

4. Accounts Receivable

Accounts receivable at March 31, 2003 and 2002 consisted of the following:

	2003	2002
Accounts receivable (billed)	\$ 4,828,214	\$3,076,361
Accounts receivable (unbilled)	3,275,278	4,549,144
Less: Allowance for doubtful accounts	(2,657,485)	(42,000)
Net accounts receivable	\$ 5,446,007	\$7,583,505

AMERICAN SUPERCONDUCTOR CORPORATION NOTES TO CONSOLIDATED STATEMENTS—(Continued)

The Company recorded a \$2,624,010 and \$727,028 allowance for doubtful accounts provision in fiscal 2003 and 2002, respectively. These are shown as part of selling, general and administrative expense. The \$727,028 receivable was written off in fiscal 2002 against the allowance for doubtful accounts.

5. Inventories

Inventories at March 31, 2003 and 2002 consisted of the following:

	2003	2002
Raw materials	\$ 1,217,033	\$ 1,545,327
Work-in-progress	2,250,321	10,046,359
Finished goods	1,650,432	1,621,145
	\$ 5,117,786	\$ 13,212,831

The Company also has long-term inventory (see Note 7). The Company recorded a charge of \$3,421,100 and \$3,464,275 for fiscal 2003 and 2002, respectively, relating to the write-down of the remaining inventory value of low temperature superconductor storage devices. These inventory reserve provisions were recorded as part of Costs of revenue—product sales and prototype development contracts.

6. Other Assets

Other assets at March 31, 2003 and 2002 consisted of the following:

	2003	2002
Licenses	\$ 1,053,248	\$ 1,148,247
Patents	5,725,055	5,715,795
Deposits	56,962	57,333
	6,835,265	6,921,375
Less: accumulated amortization	(2,127,662)	(1,444,812)
Other assets	\$ 4,707,603	\$ 5,476,563

The Company recorded patent and license amortization expense of \$1,003,495, \$620,690, and \$330,386 for fiscal years 2003, 2002, and 2001, respectively. During fiscal 2003, disposals of Licenses and Patents were \$95,000 and \$812,529, respectively, with an accumulated amortization of \$320,645, resulting in a net disposal- related change in Other assets of \$586,884. There were no disposals of Other assets in fiscal 2002 or fiscal 2001.

7. Long-term Inventory and Deferred Revenue

Long-term inventory of \$3,250,000 represents SMES units that were delivered in fiscal 2001 to one of our customers, Wisconsin Public Service Corporation ("WPS") for a total purchase price of \$3,787,000, less \$537,000 recorded as revenue in the quarter ended December 31, 2002. As the sale of these units is subject to certain return and buyback provisions which expire from 2002 to 2009, the Company is deferring recognition of the revenue related to the remaining \$3,250,000 in sales until the applicable buyback provisions lapse. Long-term deferred revenue of \$3,250,000 represents the \$3,787,000 cash payment received from WPS related to this transaction, less \$537,000 recorded as revenue in the third quarter of fiscal 2003.

The buyback provisions, which are subject to a minimum 6-month written notice requirement, began to lapse in the quarter ended December 31, 2002, until which time WPS had the right to return all the units for the

AMERICAN SUPERCONDUCTOR CORPORATION NOTES TO CONSOLIDATED STATEMENTS—(Continued)

full purchase price of \$3,787,000. On December 31 of each year after 2002, WPS has the right, subject to a minimum 6-month notice requirement, to sell the units back to the Company at a reduced price. Between January 1, 2003 and the next annual buyback date of December 31, 2003, the repurchase price for the units will be \$3,250,000 and that price is further reduced by approximately 12% per year through December 31, 2009.

The Company recorded \$537,000 of revenue and an equal amount of cost of revenue in the quarter ended December 31, 2002, as the buyback price transitioned from \$3,787,000 to \$3,250,000. The Company also recorded a \$537,000 reduction in long-term inventory and long-term deferred revenue.

8. Accounts Payable and Accrued Expenses

Accounts payable and accrued expenses at March 31, 2003 and 2002 consisted of the following:

	2003	2002
Accounts payable	\$ 3,721,307	\$ 12,901,332
Accrued restructuring	435,317	2,520,115
Accrued employee stock purchase plan	199,567	267,535
Accrued expenses	4,749,327	4,353,565
Accrued vacation	668,356	742,384
	\$ 9,773,874	\$ 20,784,931

9. Income Taxes

The reconciliation between the statutory federal income tax rate and the Company's effective income tax rate is shown below.

	For the	For the Years Ended March 31,		
	2003	2002	2001	
Statutory federal income tax rate	(34)%	(34)%	(34)%	
State income taxes, net federal benefit	(6)%	(7)%	(6)%	
Nondeductible expenses	0%	1%	1%	
Research & development credit	0%	(2)%	(3)%	
Valuation allowance	40%	42%	42%	
Effective income tax rate	0%	0%	0%	

The principal components of the Company's deferred tax liabilities and assets were the following:

	For the Years En	ded March 31,
	2003	2002
Deferred tax assets and (liabilities):		
Net operating loss carryforward	\$ 93,547,000	\$ 77,726,000
Research and development and other credits	3,583,000	4,454,000
Accruals and reserves	4,146,000	5,279,000
Fixed Assets and intangibles	17,475,000	(249,000)
Other	302,000	155,000
Valuation allowance	(119,053,000)	(87,365,000)
Net	\$ —	\$ —

AMERICAN SUPERCONDUCTOR CORPORATION NOTES TO CONSOLIDATED STATEMENTS—(Continued)

At March 31, 2003 the Company had available for federal income tax purposes net operating loss carryforwards of approximately \$242,600,000, which expire in years 2004 through 2024. This includes approximately \$14,900,000 of acquired net operating losses from Superconductivity, Inc. ("SI") which begin to expire in the fiscal year ending 2004, and their utilization by the Company will be subject to annual limitations. SI was acquired by the Company on April 8, 1997.

The Company has recorded a deferred tax asset of approximately \$12,666,000 reflecting the benefit of deductions from the exercise of stock options. This deferred tax asset has been fully reserved until it is more likely than not that the tax benefit from the exercise of stock options will be realized. The benefit from this \$12,666,000 will be recorded as a credit to additional paid-in capital when realized. Research and development and other credit carryforwards amounting to approximately \$4,200,000 are available to offset federal and state income taxes and expire in years 2004 through 2024. Under current tax law, the utilization of net operating loss and research and development and other tax credit carryforwards may be subject to annual limitations in the event of certain changes in ownership.

10. Stockholders' Equity

The Offerings

On March 6, 2000 the Company completed a public offering of 3,500,000 shares of its common stock and received net proceeds (after the underwriters discount but before deducting offering expenses) of \$205,625,000. On April 22, 1998 the Company completed a public offering of 3,504,121 shares of its common stock and received net proceeds (after the underwriters discount but before deducting offering expenses) of \$46,114,000, of which approximately \$3,142,000 was used to retire the Company's subordinated notes.

Stock Compensation Expense

The composition of stock compensation expense in the Statement of Stockholder's Equity for the last three fiscal years was as follows:

	roru	For the fiscal years chucu march 51,			
	2003	2002	2001		
401(k) Match	\$ 360,003	\$ 461,892	\$ 181,086		
Employee Stock Awards	7,189	17,580	40,928		
					
	\$ 367,192	\$ 479,472	\$ 222,014		

For the fiscal years ended March 31

Stock-Based Compensation Plans

The Company has six stock option plans including three Directors' Plans. The stock option plans (the "Plans") include the 1987 Stock Plan (the "1987 Plan"), the 1993 Stock Option Plan (the "1993 Plan"), the 1994 Director Stock Option Plan (the "1994 Director Plan"), the 1994 Director Stock Option Plan (the "1994 Director Plan"), and the Amended and Restated 1997 Director Stock Option Plan (the "1997 Director Plan"). The Board of Directors authorized the issuance of 74,000 shares of restricted stock with a fair market value of \$636,400 to certain officers in fiscal year 2000. The shares are subject to restrictions on transfers and repurchase rights in favor of the Company; the restriction on sale can be removed upon meeting certain corporate performance targets or at the end of a six-year vesting period. The Company recorded expenses of \$106,067, \$106,067, and \$106,067 for the fiscal years ended 2003, 2002 and 2001, respectively, related to this issuance. Due to officer attrition, the Company also recorded an adjustment to

AMERICAN SUPERCONDUCTOR CORPORATION NOTES TO CONSOLIDATED STATEMENTS—(Continued)

deferred compensation in fiscal year 2003. The Board of Directors authorized an additional 31,000 shares of restricted stock in fiscal 2003 with a fair market value of \$193,440 to certain officers. The Company recorded expenses of \$32,244 in fiscal 2003 related to this issuance. Additionally, the Board of Directors authorized options for an additional 175,000 shares related to the acquisition of IE. All options issued under the IE plan are nonqualified. The Plans are administered by the Compensation Committee of the Board of Directors and permit the Company to sell or award common stock or to grant stock options for the purchase of common stock.

The Plans provide for the issuance of incentive stock options and non-qualified stock options to purchase the Company's common stock. In the case of incentive stock options, the exercise price shall be equal to at least the fair market value of the common stock, as determined by the Board of Directors, on the date of grant. The 1991, 1994 and 1997 Director Plans are stock option plans for members of the Board of Directors who are not also employees of the Company ("outside directors"). The 1997 Director Plan provides for the automatic grant of stock options for the purchase of common stock by outside directors at an exercise price equal to fair market value at the grant date. No further grants may be made under the 1987 Plan, the 1991 Director Plan or the 1994 Director Plan.

Options granted under the Plans, other than the Amended and Restated 1997 Director Stock Option Plan, generally become exercisable in equal annual increments over a four or five year period and expire 10 years from the date of grant or from two to three months after termination of employment.

Evensionale

The following table summarizes information about stock options outstanding at March 31, 2003.

	Outstanding	nding Exercis			ble
Range of Exercise Price	Number Outstanding At 3/31/03	Weighted Average Remaining Contractual Life	Weighted Average Exercise Price	Number Exercisable at 3/31/03	Weighted Average Exercise Price
\$ 0.00- 5.89	163,000	7.4	\$ 1.78	163,000	\$ 1.78
5.89-11.78	1,600,510	6.1	9.45	884,518	10.01
11.78-17.66	988,905	5.2	13.24	604,115	12.94
17.66-23.55	439,750	2.1	20.66	390,950	20.58
23.55-29.44	622,750	6.0	26.04	257,740	26.03
29.44-35.33	750,000	7.3	32.56	300,000	32.56
35.33-41.21	65,000	6.5	36.79	26,000	36.79
41.21–58.88	40,000	6.9	58.88	30,000	58.88
\$ 0.00–58.88	4,669,915	5.8	\$ 17.77	2,656,323	\$ 16.64

AMERICAN SUPERCONDUCTOR CORPORATION NOTES TO CONSOLIDATED STATEMENTS—(Continued)

The following table summarizes the information concerning currently outstanding and exercisable options:

Shares	Weighted average Exercise Price		Number Exercisable	
3,464,721	\$	12.86	1,398,191	
1,703,200		29.33		
(490,068)		11.61		
(91,044)		14.48		
4,586,809		18.93	1,515,347	
857,050		13.30		
(75,166)		9.59		
(416,153)		14.35		
4,952,540		18.51	2,235,801	
524,300		6.76		
(0)		0.00		
(806,925)		15.16		
4,669,915	\$	17.77	2,656,323	
	:	1,414,205		
	3,464,721 1,703,200 (490,068) (91,044) 4,586,809 857,050 (75,166) (416,153) 4,952,540 524,300 (0) (806,925)	3,464,721 \$ 1,703,200 (490,068) (91,044) 4,586,809 857,050 (75,166) (416,153) 4,952,540 524,300 (0) (806,925) 4,669,915 \$	3,464,721 \$ 12.86 1,703,200 29.33 (490,068) 11.61 (91,044) 14.48 4,586,809 18.93 857,050 13.30 (75,166) 9.59 (416,153) 14.35 4,952,540 18.51 524,300 6.76 (0) 0.00 (806,925) 15.16	

Stock Purchase Warrants

The Company recorded an increase to additional paid-in capital and a corresponding charge to deferred warrant costs of approximately \$336,000 in January 1998 related to the issuance of stock purchase warrants for 250,500 shares of common stock at an exercise price of \$10.20 per share which were exercisable over a five-year period following the date of grant. These warrants, which were not exercised, were granted in consideration of ongoing financial services being provided to the Company. Expense related to these warrants was approximately \$50,000, \$67,000 and \$67,000 for the fiscal years ended March 31, 2003, 2002 and 2001, respectively.

The Company also granted warrants in 1996 and 1998 to the Electric Power Research Institute (EPRI). See Note 12.

11. Commitments

The Company rents its headquarters in Westborough, MA, under an operating lease, which expires in May 2009. In October 2000 the Company leased additional facilities in Westborough for the development of electric motor and generator technology under an operating lease that expires in 2005. The Company also rents an operating facility near Madison, WI, under a lease which expires on December 31, 2004, and one facility near Milwaukee, WI, under a lease which expires in 2011. The Company has an option to extend the Madison, WI lease for an additional three or five-year period. As part of its restructuring, consolidation and cost cutting measures announced in March 2002, the Company is outsourcing requirements for low temperature superconductor (LTS) magnets used in its SMES systems and as a result ceased operations in one of its two buildings in Middleton, WI, comprising approximately 27,000 square feet. Under all leases, the Company pays for real estate taxes, certain insurance coverage and operating expenses.

Rent expense under the leases mentioned above was as follows:

	2003	2002	2001
Rent expense	\$ 2,043,000	\$ 1,994,000	\$ 1,435,000

AMERICAN SUPERCONDUCTOR CORPORATION NOTES TO CONSOLIDATED STATEMENTS—(Continued)

Minimum future lease commitments at March 31, 2003 were as follows:

For the years ended March 31,	Total
2004	\$ 2,855,298
2005	2,881,441
2006	2,726,578
2007	2,612,257
2008	2,792,619

In September 2002, the Company entered into a standby letter of credit arrangement with a financial institution to provide a guarantee for rent of \$1,000,000 for the Two Technology Drive facility in Westborough, Massachusetts. The letter of credit amount may be reduced to \$750,000 at June 1, 2005 and to \$500,000 at June 1, 2007. This letter of credit will expire on July 31, 2009.

As permitted under Delaware law, we have agreements whereby we indemnify our officers and directors for certain events or occurrences while the officer or director is, or was serving, at our request in such capacity. The term of the indemnification period is for the officer's or director's lifetime. The maximum potential amount of future payments we could be required to make under these indemnification agreements is unlimited; however, we have a Director and Officer insurance policy that limits our exposure and enables us to recover a portion of any future amounts paid. As a result of our insurance policy coverage, we believe the estimated fair value of these indemnification agreements is minimal. All of these indemnification agreements were grandfathered under the provisions of FIN No. 45 as they were in effect prior to March 31, 2003. Accordingly, we have no liabilities recorded for these agreements as of March 31, 2003.

12. Research and Development Agreements

The Company signed an agreement with Pirelli in February 2002 giving the Company the right to sell HTS wire to other cable manufacturers in addition to Pirelli in exchange for a \$2,250,000 one-time license payment, 50,000 shares of its stock (valued at \$6.91 per share), royalties on future such sales of wire, and the forgiveness of \$1,375,000 of accounts receivable. The agreement discontinued Pirelli's funding of the Company's research and development effective January 1, 2002. Under the previous agreement, Pirelli provided the Company with \$500,000 per quarter in research and development funding. Pirelli will, however, continue its participation in the Company's multi-filamentary composite wire product development programs through September 2003. The Pirelli alliance was originally established in February 1990; in the 12-year period between 1990 and March 31, 2002, the Company received development funding of approximately \$23,100,000 from Pirelli. The Company recorded revenues under this contract of \$0, \$1,500,000 and \$2,000,000 in fiscal years ended March 31, 2003, 2002 and 2001, respectively.

In March 1996, the Company entered into a strategic alliance with the Electric Power Research Institute (EPRI) to develop and commercialize a coated conductor composite HTS wire. This agreement ended on March 31, 2000. In March 1996, under the first phase of the agreement, the Company granted a warrant for 100,000 shares of common stock (87,500 of which have been exercised) to EPRI at \$14.00 per share which became exercisable over a five-year period following the date of grant. In March 1998, under the second phase of the agreement, the Company granted to EPRI another warrant to purchase 110,000 shares of common stock (41,250 of which have been exercised) of the Company at \$13.94 per share, which became exercisable over a five-year period. The Company has received exclusive license rights to intellectual property from EPRI. The Company recorded an increase to additional paid-in capital and a corresponding charge to deferred contract costs of \$618,000 and \$637,000 in fiscal 1998 and 1997, respectively, relating to these warrants. Warrant expense related to these agreements was approximately \$71,000, \$148,000, and \$234,000 for the fiscal years ended March 31, 2003, 2002 and 2001, respectively.

AMERICAN SUPERCONDUCTOR CORPORATION NOTES TO CONSOLIDATED STATEMENTS—(Continued)

13. Cost Sharing Arrangements

The Company has entered into several cost-sharing arrangements with various agencies of the United States government. Funds paid to the Company under these agreements are not reported as revenues but are used to directly offset the Company's research and development and selling, general and administrative expenses, and to purchase capital equipment. The Company recorded costs and funding under these agreements of \$1,820,000 and \$764,000, respectively, for fiscal 2003, of \$1,206,000 and \$603,000, respectively, for fiscal 2002, and of \$645,000 and \$262,000, respectively, for fiscal 2001. At March 31, 2003, total funding received to date under these agreements was \$14,178,000. Future funding expected to be received under existing agreements is approximately \$2,066,000 subject to continued future funding allocations.

14. Employee Benefit Plans

The Company has implemented a deferred compensation plan under Section 401(k) of the Internal Revenue Code. Any contributions by the Company are discretionary. The company instituted a stock match program in July 1998 under which the Company matched 25% of the first 4% of eligible contributions to the plan. Effective July 1, 2000 this contribution increased to 25% of the first 6% of eligible contributions. Effective July 1, 2001 this contribution increased to 35% of the first 6% of eligible contributions. The Company recorded expense of \$360,003, \$437,401, and \$234,472 in fiscal years 2003, 2002 and 2001, respectively, and corresponding charges to additional paid-in capital related to this program. The Company does not have post-retirement or post-employment benefit plans.

The Company instituted an employee stock purchase plan ("ESPP") on October 1, 2000. Employees purchase shares at a discount from fair market value every six months; this is a noncompensatory plan and accordingly no expense was recognized by the Company. Shares issued are recorded under "Issuance of Common Stock" in the Consolidated Statements of Stockholders Equity.

15. Impairment of Long-lived Assets

In the fourth quarter of fiscal 2003, in accordance with SFAS 144, the Company recorded charges totaling \$39.2 million for impairment of the group of long-lived assets associated with the AMSC Wires business segment, specifically the Devens wire manufacturing plant, the capital equipment in that plant, and first generation (1G) wire-related patents.

A number of factors indicated a potential impairment of the asset group, including substantial operating losses incurred and projected future losses associated with the AMSC Wires business segment, the Company's intent to transition to the manufacture of second generation (2G) wire within the next several years and the Company's market capitalization being less than the net book value for a significant period. In the fourth quarter of fiscal 2003, the Company revised its analysis of the probable timing of the transition to 2G wire, determining that the transition would be accelerated over previous expectations. The acceleration of the timing of the transition was the principal factor indicating a potential impairment.

To determine whether the asset group was impaired, the Company used a probability-weighted multiple scenario cash flow approach based on four potential scenarios that reflected a range of possible outcomes. The estimates used for future cash flows were based on producing and selling only 1G wire and excluded any costs or revenues that would be generated as a result of the transition to 2G wire. The success and timing for transitioning to a 2G wire manufacturing process remain uncertain. This uncertainty impacted the range of possible cash flow outcomes. The scenarios ranged from a long-term delay of the transition to 2G wire to successful introduction of 2G wire on an accelerated time-line. The Company believes that the most likely scenario is a successful transition to the 2G wire manufacturing process in the next few years.

AMERICAN SUPERCONDUCTOR CORPORATION NOTES TO CONSOLIDATED STATEMENTS—(Continued)

On the basis of the probability-weighted cash flow analysis, the Company determined that the asset group was impaired and utilized a probability-weighted discounted cash flow as the best estimate of the fair value of the asset group. An impairment charge of \$39.2 million was recorded to write down the asset group to its estimated fair value.

In allocating the \$39.2 million impairment charge across the individual assets, the Company used an independent appraisal of the value of the property and plant as the current fair value for this asset, and assigned the remainder of the impairment charge on a pro rata basis between equipment and patents.

Summary of Impairment Charge

Building	\$ 17,642,105
Equipment	21,217,734
Patents (Other Assets)	371,038
Total Impairment	\$ 39,230,877

In conjunction with the impairment, the Company also reviewed and shortened the depreciable lives on the remaining net book value of the wires manufacturing equipment from ten to six years.

16. Restructuring/Pirelli/Other Charges (Fiscal 2002)

Workforce Reduction

In March of fiscal 2002, a restructuring program resulted in the reduction of 99 full-time employees across all business functions at the Company's Massachusetts and Wisconsin locations. The workforce reductions were substantially completed in the fourth quarter of fiscal 2002, although nine affected employees were part of the Company's reported headcount as of March 31, 2002. The Company recorded a workforce reduction charge of \$1,548,897 relating primarily to severance and related benefits.

Consolidation of Facilities

In fiscal 2002, the Company recorded a charge of \$4,117,161 relating to the consolidation of the Company's Power Quality and Reliability business unit based in Middleton, WI with its Power Electronics business unit based in New Berlin, WI, into one new business unit called Power Electronic Systems. The total charge includes \$2,826,403 related to the write-off of fixed assets and \$691,100 for a facility lease termination in Middleton, WI. The balance of \$599,658 relates to cancelled purchase commitments. All such costs were recorded as restructuring costs.

Pirelli License Costs

In fiscal 2002, the Company recorded a charge of \$4,009,890 relating to the announcement of a license agreement with Pirelli to allow the Company to sell its HTS wire to other cable manufacturers in addition to Pirelli. The \$4,009,890 charge is shown as "Pirelli license costs" on the Consolidated Statements of Operations and is comprised of a \$2,250,000 cash license payment, 50,000 shares of the Company's common stock (valued at \$6.91 per share) that were issued in fiscal 2003, and the forgiveness of \$1,375,000 of accounts receivable.

AMERICAN SUPERCONDUCTOR CORPORATION NOTES TO CONSOLIDATED STATEMENTS—(Continued)

The restructuring charges and other charges recorded in the fourth quarter of fiscal 2002 are summarized below:

	Total Restructuring & other charges	Cash Payments	Other Adjustments	Balance as of March 31, 2003
Workforce Reduction	\$ 1,548,897	\$ 1,548,897	\$ —	\$ —
Consolidation of facilities, fixed asset				
write-offs, & other charges	4,117,161	498,039	3,144,409	474,713
Inventory Write-down	3,464,275	_	2,212,456	1,251,819
Allowance for Doubtful Accounts	727,028	_	727,028	_
Pirelli License	4,009,890	2,289,390	1,720,500	_
	\$ 13,867,251	\$ 4,336,326	\$ 7,804,393	\$ 1,726,532

Cash payments for the restructuring activities and other charges were completed within fiscal 2003, except for certain long-term contractual obligations such as the Middleton, WI facility lease payments through the end of third quarter of fiscal 2004. Of the remaining balance of \$1,726,532, \$474,713 is expected to be paid out in cash.

The inventory write-down and allowance for doubtful accounts charges were classified as "Costs of revenue—product sales and prototype development contracts" and "Selling, general and administrative" expense, respectively, not as restructuring charges.

17. Business Segment Information

The Company has three reportable business segments—AMSC Wires, SuperMachines, and the Power Electronic Systems.

The AMSC Wires (formerly known as HTS Wire) business segment develops and sells HTS wire. The focus of this segment's current development, manufacturing and sales efforts is on HTS wire for power transmission cables, motors, generators, synchronous condensers and specialty magnets.

The SuperMachines (formerly known as Electric Motors and Generators) business segment is developing and commercializing electric motors, generators, and synchronous condensers based on HTS wire. Its primary focus, for motors and generators, is on ship propulsion.

The Power Electronic Systems business segment develops and sells power electronic converters and designs, manufactures and sells integrated systems based on those converters for power quality and reliability solutions and for wind farm applications.

The operating results for the three business segments are as follows:

		Fiscal Year Ended March 3	l
Revenues*	2003	2002	2001
AMSC Wires	\$ 3,960,823	\$ 4,394,285	\$ 4,945,140
SuperMachines	6,125,151	5,839,895	2,507,399
Power Electronic Systems	10,934,318	1,415,920	9,314,985
Total	\$ 21,020,292	\$ 11,650,100	\$ 16,767,524

^{*} See footnote 13. Cost share funding is not included in reported revenues.

AMERICAN SUPERCONDUCTOR CORPORATION NOTES TO CONSOLIDATED STATEMENTS—(Continued)

	Fi	Fiscal Year Ended March 31,						
Operating (loss)	2003	2002	2001					
AMSC Wires	\$ (66,727,224)	\$ (26,143,475)	\$ (17,648,181)					
SuperMachines	(7,475,982)	(7,747,637)	(8,209,870)					
Power Electronic Systems	(12,990,785)	(25,818,528)	(6,943,149)					
Unallocated corporate expenses	(1,317,494)	(1,843,204)	(1,594,368)					
Total	\$ (88,511,485)	\$ (61,552,844)	\$ (34,395,568)					

The assets for the three business segments (plus Corporate cash) are as follows:

		Fiscal Year Ended March 31,			
		2003		2002	
AMSC Wires	\$	66,393,042	\$	102,010,166	
SuperMachines		4,992,328		6,424,532	
Power Electronic Systems		10,544,397		21,160,616	
Corporate cash and marketable securities		20,048,872		68,199,610	
	_	_	_		
Total	\$	101,978,639	\$	197,794,924	

Other significant segment information is as follows:

	Fiscal Year Ended March 31,					
Depreciation and amortization	_	2003		2002		2001
AMSC Wires	\$	6,709,830	\$	3,776,152	\$	2,813,963
SuperMachines		571,967		593,545		281,396
Power Electronic Systems		820,339		1,139,346		1,003,545
Total	\$	8,102,136	\$	5,509,043	\$	4,098,904
	_			Fiscal Year Eı	ıded	March 31,
Capital expenditures				2003		2002
AMSC Wires			\$	7,599,488	\$	60,694,504
SuperMachines				66,835		373,174
Power Electronic Systems				132,912		2,054,498
					\$	63,122,176

The accounting policies of the business segments are the same as those described in Note 2, except that certain corporate expenses which we do not believe are specifically attributed or allocable to either business segment have been excluded from the segment operating loss.

AMERICAN SUPERCONDUCTOR CORPORATION NOTES TO CONSOLIDATED STATEMENTS—(Continued)

18. Quarterly Financial Data (Unaudited)

Fiscal year ended March 31, 2003:

Three Months Ended	June 30, 2002	September 30, 2002	December 31, 2002	March 31, 2003 *			
Total Revenues	\$ 2,860,000	\$ 4,480,000	\$ 2,751,000	\$ 10,929,000			
Operating (loss)	\$(11,180,000)	\$(10,502,000)	\$(12,805,000)	\$(54,024,000)			
Net loss	\$(10,829,000)	\$(10,222,000)	\$(12,615,000)	\$(53,967,000)			
Net loss per common share	\$ (0.53)	\$ (0.50)	\$ (0.60)	\$ (2.54)			
		Fiscal year ended March 31, 2002:					
Three Months Ended	June 30, 2002	September 30, 2002	December 31, 2002	March 31, 2003 *			
Total Revenues	\$ 1,659,000	\$ 3,257,000	\$ 3,533,000	\$ 3,201,000			
Operating (loss)	\$(11,072,000)	\$(10,473,000)	\$(11,545,000)	\$(28,463,000)			
Net loss	\$ (9,044,000)	\$ (9,116,000)	\$(10,884,000)	\$(27,941,000)			

^{*} See discussion on impairment and other charges in footnote 15.

19. New Accounting Pronouncements

In June 2002, the Financial Accounting Standards Board (FASB) issued Statement of Financial Accounting Standards (SFAS) No. 146, "Accounting for Costs Associated with Exit or Disposal Activities" ("SFAS No. 146"). This statement addresses financial accounting and reporting for costs associated with exit or disposal activities and nullifies EITF Issue No. 94-3, "Liability Recognition for Certain Employee Termination Benefits and Other Costs to Exit an Activity (including Certain Costs Incurred in a Restructuring)" ("EITF 94-3"). SFAS No. 146 requires that a liability for a cost associated with an exit or disposal activity be recognized when the liability is incurred. EITF 94-3 allowed for an exit cost liability to be recognized at the date of an entity's commitment to an exit plan. SFAS 146 also requires that liabilities recorded in connection with exit plans be initially measured at fair value. The provisions of SFAS 146 are effective for exit or disposal activities that are initiated after December 31, 2002, with early adoption encouraged. The Company does not expect the adoption of SFAS 146 to have a material impact on its financial position or results of operations.

In November 2002, the FASB issued FASB Interpretation No. 45 (FIN 45) "Guarantor's Accounting and Disclosure Requirements for Guarantees, including Indirect Guarantees of Indebtedness of Others—an interpretation of FASB Statements No. 5, 57 and 107 and rescission of FASB Interpretation No. 34." FIN 45 clarifies that a guarantor is required to recognize, at the inception of the guarantee, a liability for the fair value of the obligation undertaken in issuing certain guarantees. FIN 45 also requires additional disclosures to be made by a guarantor in its interim and annual financial statements about its obligations under certain guarantees it has issued. The accounting requirements for the initial recognition of guarantees are applicable on a prospective basis for guarantees issued or modified after December 31, 2002. The disclosure requirements are effective for all guarantees outstanding, regardless of when they were issued or modified, beginning with periods ending after December 15, 2002. The Company has applied the disclosure provisions of FIN 45 as of December 31, 2002, as required. The adoption of FIN 45 did not have a material effect on the Company's consolidated financial statements for the year end March 31, 2003.

On December 31, 2002, the FASB issued SFAS 148, "Accounting for Stock-Based Compensation—Transition and Disclosure." SFAS 148 amends SFAS 123, "Accounting for Stock-Based Compensation," to provide alternative methods of transition for a voluntary change to the fair value based method of accounting for

AMERICAN SUPERCONDUCTOR CORPORATION NOTES TO CONSOLIDATED STATEMENTS—(Continued)

stock-based employee compensation. In addition, SFAS 148 amends the disclosure requirements of SFAS 123 to require prominent disclosures in both annual and interim financial statements about the method of accounting for stock-based employee compensation and the effect of the method used on reported results. The transition and annual disclosure provisions are effective for fiscal years ending after December 15, 2002. The new interim disclosure provisions are effective for the first interim period beginning after December 15, 2002. The Company has complied with the disclosure requirements of SFAS 148.

In January 2003, the FASB issued FASB Interpretation No. 46 (FIN 46), "Consolidation of Variable Interest Entities." In general, a variable interest entity is a corporation, partnership, trust or any other legal structure used for business purposes that either (a) does not have equity investors with voting rights or (b) has equity investors that do not provide sufficient financial resources for the entity to support its activities. A variable interest entity often holds financial assets, including loans or receivables, real estate or other property. Variable interest entities have been commonly referred to as special-purpose entities or off-balance sheet structures. This Interpretation requires a variable interest entity to be consolidated by a company if that company is subject to a majority of the risk of loss from the variable interest entity's activities or entitled to receive a majority of the entity's residual returns or both. The Company does not expect that this Interpretation will have a material impact on its financial position or results of operations.

AMERICAN SUPERCONDUCTOR CORPORATION CONSOLIDATED BALANCE SHEETS

	June 30, 2003	March 31, 2003
	(Unaudited)	
ASSETS		
Current assets:	¢ 11,000,005	¢ 10.407.753
Cash and cash equivalents	\$ 11,089,265	\$ 18,487,752
Accounts receivable, net Inventory	6,758,683 3,517,696	5,446,007 5,117,786
Prepaid expenses and other current assets	1,297,124	1,264,839
Frepard expenses and other current assets		1,204,039
Total current assets	22,662,768	30,316,384
Property and equipment:		
Land	4,021,611	4,021,611
Construction in progress—building and equipment	9,523,702	8,773,458
Building	34,102,138	34,102,138
Equipment	32,040,541	31,966,730
Furniture and fixtures	4,158,119	4,167,345
Leasehold improvements	6,246,497	6,246,497
	90,092,608	89,277,779
Less: accumulated depreciation	(29,587,993)	(28,241,982)
Property and equipment, net	60,504,615	61,035,797
Long-term marketable securities	1,012,620	1,561,120
Long-term inventory	3,250,000	3,250,000
Goodwill	1,107,735	1,107,735
Other assets	4,724,384	4,707,603
Total assets	\$ 93,262,122	\$ 101,978,639
LIABILITIES AND STOCKHOLDERS' EQUITY		
Current liabilities:		
Accounts payable and accrued expenses	\$ 10,066,835	\$ 9,773,874
Deferred revenue	297,383	1,136,002
Belefied revenue		
Total current liabilities	10,364,218	10,909,876
Long-term deferred revenue	3,250,000	3,250,000
Commitments (Note 9)		
Stockholders' equity:		
Common stock, \$.01 par value		
Authorized shares—50,000,000; shares issued and outstanding 21,343,720 and 21,293,772 at June		
30, 2003 and March 31, 2003, respectively	213,437	212,938
Additional paid-in capital	361,488,915	361,024,689
Deferred compensation	(596,457)	(311,563)
Accumulated other comprehensive income	8,193	2,407
Accumulated deficit	(281,466,184)	(273,109,708)
Total stockholders' equity	79,647,904	87,818,763
Total liabilities and stockholders' equity	\$ 93,262,122	\$ 101,978,639

AMERICAN SUPERCONDUCTOR CORPORATION CONSOLIDATED STATEMENTS OF OPERATIONS

	Three months e	Three months ended June 30,	
	2003	2002	
	(Unau	dited)	
Revenues:			
Contract revenue	\$ 355,777	\$ 131,125	
Product sales and prototype development contracts	7,400,530	2,728,848	
			
Total revenues	7,756,307	2,859,973	
Costs and expenses:			
Costs of revenue—contract revenue	335,640	128,118	
Costs of revenue—product sales and prototype development contracts	8,272,789	4,230,822	
Research and development	4,863,057	6,217,335	
Selling, general and administrative	2,704,848	3,463,923	
Total costs and expenses	16,176,334	14,040,198	
Operating loss	(8,420,027)	(11,180,225)	
Interest income	34,519	370,806	
Other income (expense), net	29,032	(19,820)	
Net loss	\$ (8,356,476)	\$ (10,829,239)	
Net loss per common share			
Basic and diluted	\$ (0.39)	\$ (0.53)	
Weighted average number of common shares outstanding			
Basic and diluted	21,343,720	20,535,175	
	21,343,720	20,535,175	

AMERICAN SUPERCONDUCTOR CORPORATION CONSOLIDATED STATEMENTS OF COMPREHENSIVE INCOME (LOSS)

	Three months	Three months ended June 30,	
	2003	2002	
	(Unai	ıdited)	
Net loss	\$ (8,356,476)	\$ (10,829,239)	
Other comprehensive income (loss)			
Foreign currency translation	9,161	19,827	
Unrealized loss on investments	(3,375)	(1,688)	
Other comprehensive income	5,786	18,139	
Comprehensive loss	\$ (8,350,690)	\$ (10,811,100)	

AMERICAN SUPERCONDUCTOR CORPORATION CONSOLIDATED STATEMENTS OF CASH FLOWS

	Three months	Three months ended June 30,		
	2003	2002		
	(Unau	dited)		
Cash flows from operating activities:				
Net loss	\$ (8,356,476)	\$ (10,829,239)		
Adjustments to reconcile net loss to net cash used in operations:				
Depreciation and amortization	1,615,976	1,520,406		
Gain on disposal of PP&E	(2,813)	_		
Amortization of deferred compensation expense	54,002	34,578		
Amortization of deferred warrant costs	13,322	49,421		
Changes in operating asset and liability accounts:				
Accounts receivable	(1,312,676)	(93,390)		
Inventory—current and long-term	1,600,090	67,117		
Prepaid expenses and other current assets	(29,874)	(16,047)		
Accounts payable and accrued expenses	292,961	(7,582,340)		
Deferred revenue—current and long-term	(838,619)	(808,928)		
ŭ				
Net cash used in operating activities	(6,964,107)	(17,658,422)		
Cash flows from investing activities:	,			
Purchase of property and equipment	(889,799)	(4,787,488)		
Proceeds from the sale of property and equipment	27,938	(, - ,,		
Sale of long-term marketable securities	551,875	7,089,215		
Increase in other assets	(236,901)	(390,375)		
mercuse in other doord				
Net cash (used in) provided by investing activities	(546,887)	1,911,352		
Cash flows from financing activities:				
Net proceeds from issuance of common stock	112,507	249,930		
Net cash provided by financing activities	112,507	249,930		
	 _			
Net cash decrease in cash and cash equivalents	(7,398,487)	(15,497,140)		
	10 407 753	27 170 027		
Cash and cash equivalents at beginning of period	18,487,752	37,170,927		
Cash and cash equivalents at end of period	\$ 11,089,265	\$ 21,673,787		
Supplemental schedule of cash flow information:				
Noncash issuance of common stock	\$ 54,002	\$ 34,578		

AMERICAN SUPERCONDUCTOR CORPORATION NOTES TO INTERIM CONSOLIDATED FINANCIAL STATEMENTS

1. Nature of the Business:

American Superconductor Corporation (the "Company" or "AMSC"), which was formed on April 9, 1987, is a world leader in developing and manufacturing products using superconducting materials and power electronic converters for electric power applications. The focus of the Company's development and commercialization efforts is on electrical equipment for electric utilities, transmission grid operators, industrial and commercial users of electrical power, and commercial and military ships. For large-scale applications, the Company's development efforts are focused on high temperature superconductor ("HTS") wire for use in power transmission cables, motors, and generators. The Company is also developing and commercializing electric motors and generators based on its HTS wire. For power quality and reliability applications, the Company is focused on proprietary power electronic converters that rapidly switch, control and modulate power. The Company also designs, manufactures, and sells systems based on those power electronic converters for power quality and reliability solutions. The Company operates in three business segments—AMSC Wires, SuperMachines and Power Electronic Systems.

The Company has generated operating losses since its inception in 1987 and expects to continue incurring losses until at least the end of fiscal 2005. Operating losses for the fiscal years ended March 31, 2003, 2002 and 2001 have contributed to net cash used by operating activities of \$39,604,957, \$26,456,387 and \$26,424,059, respectively, for these periods. For the three months ended June 30, 2003, net cash used by operating activities was \$6,964,107. The Company's average annual use of cash over this period is greater than our balance of cash, cash equivalents and long-term marketable securities at June 30, 2003 of \$12.101.885.

In July 2003, the Company implemented approximately \$5 million of reductions in its operating and capital budgets for fiscal 2004, primarily through the elimination of 34 positions, including a reduction in force of 23 employees, or 8% of its workforce. Cuts were also made in controllable expenses and capital equipment purchase plans.

The cash savings from the aforementioned cost reduction actions combined with an increasing level of revenues for the remainder of the fiscal year are expected to lower the Company's quarterly cash usage beginning in the second quarter of fiscal 2004. The revenue increase is supported by the Company's receipt in March 2003 of the three-year 36.5 MW motor contract from the Office of Naval Research as well as its selection in April 2003 by the Department of Energy (DOE) as the prime contractor for an HTS cable project with the Long Island Power Authority (LIPA).

To supplement the Company's anticipated cash needs for operations as well as its investment in the second generation wire development program, the Company has been examining a number of options for raising additional capital. Based on these efforts over the last year, the Company signed in June 2003 non-binding letters of intent with three groups of investors to provide up to \$50 million in financing. These letters of intent are subject to satisfactory due diligence by these investors, the completion of formal legal documentation and approval of the financings by the Company's shareholders. The \$50 million financing is expected to be comprised of a five-year term loan of up to \$30 million to be provided by a corporate finance company and several institutional investors with these amounts secured by the Company's existing assets and additional assets projected to be acquired, excluding accounts receivable and inventory. In addition, three institutional investors have also signed a non-binding letter of intent to provide \$10 million in the form of subordinated notes that are convertible into the Company's common stock. The Company has also signed a non-binding letter of intent with a commercial bank to provide up to \$10 million in the form of a working capital credit facility that is to be secured by its accounts receivable and inventory.

Each of the investor groups will also be issued warrants to acquire shares of the Company's common stock. The conversion feature of the subordinated convertible notes combined with the warrants will trigger the

AMERICAN SUPERCONDUCTOR CORPORATION NOTES TO INTERIM CONSOLIDATED FINANCIAL STATEMENTS—(Continued)

NASDAQ requirement that the Company's shareholders approve this \$50 million financing transaction prior to its closing. Consequently, should the Company be able to close this transaction, the earliest this would occur would be the end of September 2003. The Company expects that all of the contemplated financings will be required to close simultaneously. While the Company believes it will be able to complete the \$50 million financing transaction, it can make no assurance that such funds will be available, or available under terms acceptable to them, or that its shareholders will approve this financing transaction. In the event that this transaction cannot be completed, the Company is confident that they could obtain conventional mortgage financing on its Devens, MA manufacturing facility that, combined with its available cash, cash equivalents and long-term marketable securities, would be sufficient to satisfy its anticipated cash requirements for at least the next 12 months.

The Company currently derives a portion of its revenue from research and development contracts. The Company recorded contract revenue related to research and development contracts of \$355,777 and \$131,125 for the three months ended June 30, 2003 and 2002, respectively. In addition, the Company recorded prototype development contract revenues on U.S. Navy and other contracts of \$5,549,894 and \$2,271,611, which are included under "Revenues—Product sales and prototype development contracts," in the three months ended June 30, 2003 and 2002, respectively.

Costs of revenue include research and development and selling, general and administrative expenses that are incurred in the performance of these development contracts.

Research and development ("R&D") and selling, general and administrative ("SG&A") expenses included as costs of revenue for these development contracts were as follows:

		June 30,		
		2003	_	2002
Research and development expenses	\$ 4	4,754,088	\$	2,087,747
Selling, general and administrative expenses	\$	1,524,654	\$	308,745

Three Months Ended

2. Basis of Presentation:

The accompanying consolidated financial statements have been prepared in accordance with generally accepted accounting principles. The unaudited consolidated financial statements of the Company presented herein have been prepared in accordance with the SEC's instructions to Form 10-Q and as such do not include all of the information and note disclosures included in annual financial statements prepared in accordance with generally accepted accounting principles. Certain information and footnote disclosure normally included in the Company's annual consolidated financial statements have been condensed or omitted. The interim consolidated financial statements, in the opinion of management, reflect all adjustments (consisting of normal recurring accruals) necessary for a fair presentation of the results for the interim periods ended June 30, 2003 and 2002 and the financial position at June 30, 2003.

The results of operations for the interim period are not necessarily indicative of the results of operations to be expected for the fiscal year. It is suggested that these interim consolidated financial statements be read in conjunction with the audited consolidated financial statements for the fiscal year ended March 31, 2003 which are contained in the Company's Annual Report on Form 10-K covering the fiscal year ended March 31, 2003.

There has been no material change to the Company's significant accounting policies from those filed in the Form 10-K. Certain prior year amounts have been reclassified to be consistent with the current year presentation.

AMERICAN SUPERCONDUCTOR CORPORATION

NOTES TO INTERIM CONSOLIDATED FINANCIAL STATEMENTS—(Continued)

3. Stock-Based Compensation Plans and Pro Forma Stock-Based Compensation Expense

The Company applies Accounting Principles Board Opinion ("APB") No. 25, "Accounting for Stock Issued to Employees," and related interpretations in accounting for its stock-based compensation plans. Accordingly, no accounting recognition is given to stock options granted at fair market value until they are exercised. Upon exercise, net proceeds, including tax benefits realized, are credited to stockholders' equity.

In October 1995, the FASB issued SFAS No. 123, "Accounting for Stock-Based Compensation," which sets forth a fair-value-based method of recognizing stock-based compensation expense. As permitted by SFAS No. 123, the Company has elected to continue to apply APB No. 25 to account for its stock-based compensation plans.

Had compensation cost for awards granted after 1994 under the Company's stock-based compensation plan been determined based on the fair value at the grant dates consistent with the method set forth under SFAS No. 123, the effect on certain financial information of the Company would have been as follows:

	For the three months ended June 30,			
		2003	_	2002
Net loss	\$ (8,	,356,476)	\$	(10,829,239)
Add: Stock compensation expense under APB 25	\$	52,927	\$	34,578
Less: Stock compensation, net of tax, had all options been recorded at fair value per SFAS 123	\$ ((949,757)	\$	(1,681,451)
			_	
Pro forma net loss	\$ (9,	,253,306)	\$	(12,476,112)
			_	
Weighted average shares, basic and diluted	21,	,343,720		20,535,175
Net loss per share, as reported	\$	(0.39)	\$	(0.53)
Net loss per share, pro forma	\$	(0.43)	\$	(0.61)

The pro forma amounts include the effects of all activity under the Company's stock-based compensation plans since April 1, 1998. The fair value of each option grant is estimated on the date of grant using the Black-Scholes option pricing model with the following assumptions used for grants:

		For the three months ended June 30,	
	2003	2002	
Dividend yield	None	None	
Expected volatility	100%	101%	
Risk-free interest rate	4.0%	4.0%	
Expected life (years)	6.5	6.5	
Weighted average fair value of options granted at fair market value during the three months ended June 30,			
2003		\$3.03	
2002		\$7.24	

The above amounts may not be indicative of future expense because amounts are recognized over the vesting period and the Company expects it will have additional grants and related activity under these plans in the future.

AMERICAN SUPERCONDUCTOR CORPORATION NOTES TO INTERIM CONSOLIDATED FINANCIAL STATEMENTS—(Continued)

4. Net Loss Per Common Share:

Basic Earnings Per Share ("EPS") excludes dilution and is computed by dividing net income by the weighted-average number of common shares outstanding for the period. Diluted EPS includes dilution and is computed using the weighted average number of common shares and dilutive common equivalent shares outstanding during the period. Common equivalent shares include the dilutive effect of stock options and warrants. For the three months ended June 30, 2003 and 2002, common equivalent shares of 4,324,255 and 4,817,851 were not included in the calculation of diluted EPS as their effect was antidilutive.

5. Accounts Receivable:

Accounts receivable at June 30, 2003 and March 31, 2003 consisted of the following:

	June 30, 2003	March 31, 2003
Accounts Receivable (billed)	\$ 4,133,828	\$ 4,828,214
Accounts Receivable (unbilled)	5,282,340	3,275,278
Less: Allowance for Doubtful Accounts	(2,657,485)	(2,657,485)
Accounts Receivable, net	\$ 6,758,683	\$ 5,446,007

6. Inventories:

Inventories at June 30, 2003 and March 31, 2003 consisted of the following:

	June 30, 2003	March 31, 2003	
Raw materials	\$ 763,084	\$ 1,217,033	
Work-in-progress	2,121,972	2,250,321	
Finished goods	632,640	1,650,432	
Inventory	\$ 3,517,696	\$ 5,117,786	

7. Long-term Inventory and Deferred Revenue:

Long-term inventory of \$3,250,000 represents SMES units that were delivered in fiscal 2001 to one of our customers, Wisconsin Public Service Corporation ("WPS"), for a total purchase price of \$3,787,000, less \$537,000 recorded as revenue in the quarter ended December 31, 2002. As the sale of these units is subject to certain return and buyback provisions which expire from 2002 to 2009, the Company is deferring recognition of the revenue related to the remaining \$3,250,000 in sales until the applicable buyback provisions lapse. Long-term deferred revenue of \$3,250,000 represents the \$3,787,000 cash payment received from WPS related to this transaction, less \$537,000 recorded as revenue in the third quarter of fiscal 2003.

The buyback provisions, which are subject to a minimum 6-month written notice requirement, began to lapse in the quarter ended December 31, 2002, until which time WPS had the right to return all the units for the full purchase price of \$3,787,000. On December 31 of each year after 2002, WPS has the right, subject to a minimum 6-month notice requirement, to sell the units back to the Company at a reduced price. Between January 1, 2003 and the next annual buyback date of December 31, 2003, the repurchase price for the units will be \$3,250,000 and that price is further reduced by approximately 12% per year through December 31, 2009.

The Company recorded \$537,000 of revenue and an equal amount of cost of revenue in the quarter ended December 31, 2002, as the buyback price transitioned from \$3,787,000 to \$3,250,000. The Company also recorded a \$537,000 reduction in long-term inventory and long-term deferred revenue.

AMERICAN SUPERCONDUCTOR CORPORATION NOTES TO INTERIM CONSOLIDATED FINANCIAL STATEMENTS—(Continued)

8. Accounts Payable and Accrued Expenses

Accounts payable and accrued expenses at June 30, 2003 and March 31, 2003 consisted of the following:

	June 30, 2003	March 31, 2003	
Accounts payable	\$ 4,726,486	\$ 3,721,307	
Accrued employee stock purchase plan	109,416	199,567	
Accrued expenses	4,486,368	5,184,644	
Accrued vacation	744,565	668,356	
Accounts payable and accrued expenses	\$ 10,066,835	\$ 9,773,874	
•			

9. Commitments

As permitted under Delaware law, the Company has agreements whereby the Company indemnifies its officers and directors for certain events or occurrences while the officer or director is or was serving at its request in such capacity. The term of the indemnification period is for the officer's or director's lifetime. The maximum potential amount of future payments the Company could be required to make under these indemnification agreements is unlimited; however, the Company has a Director and Officer insurance policy that limits its exposure and enables it to recover a portion of future amounts paid. As a result of its insurance policy coverage, the Company believes the estimated fair value of these indemnification agreements is minimal. All of these indemnification agreements were grandfathered under the provisions of FIN No. 45 as they were in effect prior to March 31, 2003. Accordingly, the Company has no liabilities recorded for these agreements as of June 30, 2003.

10. Cost-Sharing Arrangements:

The Company has entered into several cost-sharing arrangements with various agencies of the United States government. Funds paid to the Company under these agreements are not reported as revenues but are used to directly offset the Company's research and development and selling, general and administrative expenses, and to purchase capital equipment. The Company recorded costs and funding under these agreements of \$312,719 and \$103,321 for the three months ended June 30, 2003 and 2002, respectively. At June 30, 2003, total funding received to date under these agreements was \$14,491,000. Future funding expected to be received under existing agreements is approximately \$1,753,000, subject to continued future funding allocations.

11. Business Segment Information:

The Company has three reportable business segments—AMSC Wires, SuperMachines, and Power Electronic Systems.

The AMSC Wires business segment develops, manufactures and sells HTS wire. The focus of this segment's current development, manufacturing and sales efforts is on HTS wire for power transmission cables, motors, generators, synchronous condensers and specialty magnets.

The SuperMachines business segment is developing and commercializing electric motors, generators, and synchronous condensers based on HTS wire. Its primary focus for motors and generators is on ship propulsion.

The Power Electronic Systems business segment develops and sells power electronic converters and designs, manufactures and sells integrated systems based on those converters for power quality and reliability solutions and for wind farm applications.

AMERICAN SUPERCONDUCTOR CORPORATION NOTES TO INTERIM CONSOLIDATED FINANCIAL STATEMENTS—(Continued)

The operating results for the three business segments are as follows:

		Three Months Ended June 30,		
	2003	2002		
Revenues				
AMSC Wires	\$ 1,097,124	\$ 217,633		
SuperMachines	5,549,894	1,535,849		
Power Electronic Systems	1,109,289	1,106,491		
•				
Total	\$ 7,756,307	\$ 2,859,973		
	Three Mont June			
	2003	2002		
Operating income (loss)				
AMSC Wires	\$(6,333,675)	\$ (6,979,978)		
SuperMachines	11,858	(1,762,721)		

(1,824,065)

\$(8,420,027)

(274,145)

(2,108,006)

\$ (11,180,225)

(329,520)

The assets for the three business segments (plus Corporate Cash) are as follows:

Power Electronic Systems

Total

Unallocated corporate expense

	For the p	For the period ended		
	June 30, 2003	N	1arch 31, 2003	
Assets				
AMSC Wires	\$ 64,428,601	\$	66,393,042	
SuperMachines	7,037,906		4,992,328	
Power Electronic Systems	9,693,730		10,544,397	
Corporate cash and marketable securities	12,101,885		20,048,872	
		_		
Total	\$ 93,262,122	\$	101,978,639	

The accounting policies of the business segments are the same as those for the consolidated Company, except that certain corporate expenses which the Company does not believe are specifically attributable or allocable to any of the three business segments have been excluded from the segment operating income (loss).

12. New Accounting Pronouncements:

In January 2003, the FASB issued FASB Interpretation No. 46 (FIN 46), "Consolidation of Variable Interest Entities." In general, a variable interest entity is a corporation, partnership, trust or any other legal structure used for business purposes that either (a) does not have equity investors with voting rights or (b) has equity investors that do not provide sufficient financial resources for the entity to support its activities. A variable interest entity often holds financial assets, including loans or receivables, real estate or other property. Variable interest entities have been commonly referred to as special-purpose entities or off-balance sheet structures. This Interpretation requires a variable interest entity to be consolidated by a company if that company is subject to a majority of the risk of loss from the variable interest entity's activities or entitled to receive a majority of the entity's residual

AMERICAN SUPERCONDUCTOR CORPORATION NOTES TO INTERIM CONSOLIDATED FINANCIAL STATEMENTS—(Continued)

returns or both. The Company does not expect that this Interpretation will have a material impact on its financial position or results of operations.

In May 2003, the Financial Accounting Standards Board issued Statement of Financial Accounting Standards No. 150, Accounting for Certain Financial Instruments with Characteristics of both Liabilities and Equity (SFAS No. 150). This accounting standard establishes standards for classifying and measuring certain financial instruments with characteristics of both liabilities and equity. It requires that certain financial instruments that were previously classified as equity now be classified as a liability. This accounting standard is effective for financial instruments entered into or modified after May 31, 2003, and otherwise at the beginning of the first interim period beginning after June 15, 2003. The Company does not expect the adoption of SFAS No. 150 will have an impact on its financial position or results of operations.



PART II

INFORMATION NOT REQUIRED IN PROSPECTUS

Item 14. Other Expenses of Issuance and Distribution.

The following table sets forth the expenses expected to be incurred by American Superconductor in connection with the registration and distribution of the securities registered hereby, all of which expenses will be borne by American Superconductor. Except for the SEC registration fee and NASD filing fee, all such expenses are estimated.

	Amount
SEC registration fee	\$ 4,317
NASD filing fee	\$ 5,836
Printing expenses	\$ 75,000
Legal fees and expenses	\$ 200,000
Accounting fees and expenses	\$ 100,000
NASDAQ National Market fees	\$ 22,500
Miscellaneous expenses	\$ 92,347
Total	\$ 500,000

Item 15. Indemnification of Directors and Officers.

Section 145 of the General Corporation Law of Delaware provides that a corporation has the power to indemnify a director, officer, employee or agent of the corporation and certain other persons serving at the request of the corporation in related capacities against amounts paid and expenses incurred in connection with an action or proceeding to which he is or is threatened to be made a party by reason of such position, if such person shall have acted in good faith and in a manner he reasonably believed to be in or not opposed to the best interests of the corporation, and, in any criminal proceeding, if such person had no reasonable cause to believe his conduct was unlawful; provided that, in the case of actions brought by or in the right of the corporation, no indemnification shall be made with respect to any matter as to which such person shall have been adjudged to be liable to the corporation unless and only to the extent that the adjudicating court determines that such indemnification is proper under the circumstances.

Article V of the registrant's By-laws provides that a director or officer of the registrant (a) shall be indemnified by the registrant against all expenses (including attorneys' fees), judgments, fines and amounts paid in settlement actually and reasonably incurred in connection with any litigation or other legal proceeding (other than an action by or in the right of the registrant) brought against him by virtue of his position as a director or officer of the registrant if he acted in good faith and in a manner he reasonably believed to be in or not opposed to the best interests of the registrant, and, with respect to any criminal action or proceeding, had no reasonable cause to believe his conduct was unlawful and (b) shall be indemnified by the registrant against expenses (including attorneys' fees) incurred in connection with the defense or settlement of any action or suit by or in the right of the registrant by virtue of his position as a director or officer of the registrant if he acted in good faith and in a manner he reasonably believed to be in or not opposed to the best interests of the registrant, except that no indemnification shall be made with respect to any such matter as to which such director or officer shall have been adjudged to be liable to the registrant, unless and only to the extent that a court determines upon application that, despite the adjudication of liability but in view of all the circumstances of the case, such person is fairly and reasonably entitled to indemnity for such expenses as the court deems proper. Notwithstanding the foregoing, to the extent that a director or officer has been successful, on the merits or otherwise, he shall be indemnified against expenses (including attorneys' fees) actually and reasonably incurred by him in connection therewith. Expenses incurred in defending a civil or criminal action, suit or proceeding may be paid by the registrant upon receipt of an undertaking by the director or officer to repay such amount if the registrant ultimately determines

Indemnification shall be made by the registrant upon a determination that the applicable standard of conduct required for indemnification has been met and that indemnification of a director or officer is proper. Such determination shall be made (a) by the Board of Directors by a majority vote of a quorum consisting of directors who were not parties to the action, or (b) if such a quorum is not obtainable, or if a quorum of disinterested directors so directs, by independent legal counsel in a written opinion, or (c) by the stockholders of the registrant.

Article V of the registrant's By-laws further provides that the indemnification provided therein is not exclusive, and provides that to the extent the Delaware General Corporation Law is amended or supplemented, Article V shall be amended automatically and construed so as to permit indemnification and advancement of expenses to the fullest extent permitted by such law.

Article EIGHTH of the registrant's Certificate of Incorporation provides that no director of the registrant shall be personally liable to the registrant or its stockholders for monetary damages for breach of fiduciary duty as a director, provided, that a director shall remain liable (i) for any breach of such director's duty of loyalty to the registrant or its stockholders, (ii) for acts or omissions not in good faith or which involve intention misconduct or a knowing violation of law, (iii) for participation in a Board of Directors' action authorizing an unlawful dividend or unlawful stock purchase or redemption under Section 174 of the Delaware General Corporation Law, or (iv) for any transaction from which such director derived an improper personal benefit.

The registrant has a directors and officers liability insurance policy covering certain liabilities that may be incurred by its directors and officers.

Item 16. Exhibits.

The following exhibits are filed with this registration statement.

Exhibit Number	Description
1.1	Form of Underwriting Agreement (1)
4.1	Restated Certificate of Incorporation of the registrant (2)
4.2	Amended and Restated By-Laws of the registrant (3)
4.3	Form of common stock certificate (4)
4.4	Rights Agreement dated as of October 30, 1998 between the registrant and American Stock Transfer & Trust Company, as Rights Agent (5)
4.5	Amendment No. 1 to Rights Agreement dated as of January 29, 1999 between the registrant and American Stock Transfer & Trust Company, as Rights Agent (6)
5.1	Opinion of Hale and Dorr LLP*
23.1	Consent of Hale and Dorr LLP (included in the opinion filed as Exhibit 5.1)*
23.2	Consent of PricewaterhouseCoopers LLP
24.1	Powers of Attorney*

- (1) To be filed by amendment.
- (2) Incorporated by reference to Exhibits to the registrant's Registration Statement on Form S-3, as amended (File No. 333-95261).
- (3) Incorporated by reference to Exhibits to the registrant's Quarterly Report on Form 10-Q filed with the Commission on November 14, 2000 (Commission File No. 000-19672).
- (4) Incorporated by reference to Exhibits to the registrant's Registration Statement on Form S-1, as amended (File No. 33-43647).

- (5) Incorporated by reference to Exhibit to the registrant's Registration Statement on Form 8-A filed with the Commission on November 2, 1998 (Commission File No. 000-19672).
- (6) Incorporated by reference to Exhibit to the registrant's Registration Statement on Form 8-A/A filed with the Commission on March 12, 1999 (Commission File No. 000-19672).
- * Previously filed.

Item 17. Undertakings.

The undersigned registrant hereby undertakes that, for purposes of determining any liability under the Securities Act of 1933, each filing of the registrant's annual report pursuant to Section 13(a) or 15(d) of the Securities Exchange Act of 1934 (and, where applicable, each filing of an employee benefit plan's annual report pursuant to Section 15(d) of the Securities Exchange Act of 1934) that is incorporated by reference in the registration statement shall be deemed to be a new registration statement relating to the securities offered therein, and the offering of such securities at that time shall be deemed to be the initial *bona fide* offering thereof.

Insofar as indemnification for liabilities arising under the Securities Act of 1933 may be permitted to directors, officers and controlling persons of the registrant pursuant to the foregoing provisions, or otherwise, the registrant has been advised that in the opinion of the Securities and Exchange Commission such indemnification is against public policy as expressed in that Act and is, therefore, unenforceable. In the event that a claim for indemnification against such liabilities (other than the payment by the registrant of expenses incurred or paid by a director, officer or controlling person of the registrant in the successful defense of any action, suit or proceeding) is asserted by such director, officer or controlling person in connection with the securities being registered, the registrant will, unless in the opinion of its counsel the matter has been settled by controlling precedent, submit to a court of appropriate jurisdiction the question whether such indemnification by it is against public policy as expressed in the Act and will be governed by the final adjudication of such issue.

The undersigned registrant hereby undertakes that:

- (1) For purposes of determining any liability under the Securities Act of 1933, the information omitted from the form of prospectus filed as part of this registration statement in reliance upon Rule 430A and contained in a form of prospectus filed by the registrant pursuant to Rule 424(b)(1) or (4) or 497(h) under the Securities Act shall be deemed to be part of this registration statement as of the time it was declared effective.
- (2) For the purpose of determining any liability under the Securities Act of 1933, each post-effective amendment that contains a form of prospectus shall be deemed to be a new registration statement relating to the securities offered therein, and the offering of such securities at that time shall be deemed to be the initial *bona fide* offering thereof.

SIGNATURES

Pursuant to the requirements of the Securities Act of 1933, the registrant certifies that it has reasonable grounds to believe that it meets all the requirements for filing on Form S-3 and has duly caused Amendment No. 1 to this registration statement to be signed on its behalf by the undersigned, thereunto duly authorized, in the city of Westborough, state of Massachusetts, on the 12th day of September, 2003.

AMERICAN SUPERCONDUCTOR CORPORATION

By: /s/ Gregory J. Yurek

Gregory J. Yurek Chairman of the Board, President and Chief Executive Officer

SIGNATURES

Pursuant to the requirements of the Securities Act of 1933, this Amendment No. 1 to registration statement has been signed below by the following persons in the capacities and on the dates indicated.

Signature	<u>Title</u>	Date
/s/ Gregory J. Yurek	Chairman of the Board, President, Chief Executive Officer and Director (principal executive officer)	September 12, 2003
Gregory J. Yurek		
/s/ KEVIN M. BISSON	Senior Vice President and Chief Financial Officer (principal financial officer)	September 12, 2003
Kevin M. Bisson	(principal illimicial officer)	
/s/ THOMAS M. ROSA	Vice President of Finance and Accounting (principal accounting officer)	September 12, 2003
Thomas M. Rosa		

Signature	_	Title	Date
*	Director		September 12, 2003
Albert J. Baciocco, Jr.			
*	Director		September 12, 2003
Frank Borman			
*	Director		September 12, 2003
Peter O. Crisp			
*	Director		September 12, 2003
Richard Drouin			
*	Director		September 12, 2003
Gérard Menjon			
*	Director		September 12, 2003
Andrew G.C. Sage, II			
*	Director		September 12, 2003
John B. Vander Sande	-		
By: /s/ KEVIN M. BISSON			
Kevin M. Bisson Attorney-in-Fact	_		

EXHIBIT INDEX

Exhibit Number	Description
1.1	Form of Underwriting Agreement (1)
4.1	Restated Certificate of Incorporation of the registrant (2)
4.2	Amended and Restated By-Laws of the registrant (3)
4.3	Form of common stock certificate (4)
4.4	Rights Agreement dated as of October 30, 1998 between the registrant and American Stock Transfer & Trust Company, as Rights Agent (5)
4.5	Amendment No. 1 to Rights Agreement dated as of January 29, 1999 between the registrant and American Stock Transfer & Trust Company, as Rights Agent (6)
5.1	Opinion of Hale and Dorr LLP*
23.1	Consent of Hale and Dorr LLP (included in the opinion filed as Exhibit 5.1)*
23.2	Consent of PricewaterhouseCoopers LLP
24.1	Powers of Attorney*

- (1) To be filed by amendment.
- (2) Incorporated by reference to Exhibits to the registrant's Registration Statement on Form S-3, as amended (File No. 333-95261).
- (3) Incorporated by reference to Exhibits to the registrant's Quarterly Report on Form 10-Q filed with the Commission on November 14, 2000 (Commission File No. 000-19672).
- (4) Incorporated by reference to Exhibits to the registrant's Registration Statement on Form S-1, as amended (File No. 33-43647).
- (5) Incorporated by reference to Exhibit to the registrant's Registration Statement on Form 8-A filed with the Commission on November 2, 1998 (Commission File No. 000-19672).
- (6) Incorporated by reference to Exhibit to the registrant's Registration Statement on Form 8-A/A filed with the Commission on March 12, 1999 (Commission File No. 000-19672).
- * Previously filed.

CONSENT OF INDEPENDENT ACCOUNTANTS

We hereby consent to the use in this Amendment No. 1 to the Registration Statement on Form S-3 of our report dated June 27, 2003 relating to the financial statements of American Superconductor Corporation, which appears in such Registration Statement. We also consent to the incorporation by reference of our report dated June 27, 2003 relating to the financial statement schedule, which appears in American Superconductor Corporation's Annual Report on Form 10-K for the year ended March 31, 2003. We also consent to the references to us under the headings "Experts" and "Selected Consolidated Financial Data" in such Registration Statement.

/s/ PricewaterhouseCoopers LLP Boston, Massachusetts September 12, 2003